Stock Code: 2107



# Formosan Rubber Group Inc. 2022 Annual Report

The information declaration website designated by the FSC: MOPShttp://mops.twse.com.tw/ Website of the company's annual report: http://www.frg.com.tw/

Printed on May 19, 2023

This English version is only a translation of the Chinese version. If there is any inconsistency or discrepancy between the Chinese and English versions, the Chinese version shall prevail for intents and purposes.

#### I. Spokesperson or deputy spokesperson information:

Spokesperson

Name: Huang Hui-Xian

Title: Assistant managerial officer Telephone: (02)2370-0988 Email: judy8588@ms9.hinet.net

Deputy spokesperson Name: Zheng Sheng-Yuan

Title: Manager, Management Department and Construction Department

Telephone: (02)2370-0988 Email: shengyuan126@gmail.com

## II. Addresses and Telephones of the Head office, Branches and Plants:

Head Office

Address: 8F., No. 82, Sec. 1, Hankou St., Taipei City

Telephone: (02)23700988 FAX: (02)23123313 Taoyuan Plant

Address: No.1, Chaofeng Road, SanheVil, Longtan District, Taoyuan

Telephone: (03)4893456 FAX: (03)4893476

Nankan International Logistics Center:

Address: 2F, No.53, Hou-sheng Rd, Lu-chu Dist., Taoyuan City

Telephone: (03)3216533 FAX: (03)3216433

#### III. Share administration agency:

Taishin Securities Co., Ltd

Address: B1, No. 96, Sec. 1, Jianguo N. Rd., Taipei City

Website: www.tssco.com.tw Telephone: (02)25048125

## IV. CPAs for the most recent Independent External Auditor's Report:

Name of the CPAs: Zhou Yin-Lai, Lai Yong-Ji

Name of the Accounting Firm: Baker Tilly Clock & Co Clock & Co.

Email: clockcpa@ms35.hinet.net

Address: (Top floor) 14F., No. 111, Sec. 2, Nanjing E. Rd., Taipei City

Telephone: (02)25165255

# V. Name of any exchanges where the Company's securities are traded offshore, and the method by which to access information on said offshore securities: None

VI. Company's website: http://www.frg.com.tw/

## **Table of Contents**

			areholders	
Γwo.			rofile	
	I.	Compa	ny Profile	9
Thre	e. CO		ATE GOVERNANCE REPORT	
	I.		zational System	
	II.		ound information of directors, president, Vice Presidents, assistant managerial officers, and	
		the chie	ef of various departments and branches	. 14
	III.		eration packages for directors (including independent directors), general manager and depu	
			managerial officers.	
	IV.	Implem	nentation of Corporate Governance	
		(I)	Functionality of the Board of Directors	
		(II)	Evaluation of the Board of Directors	
		(III)	Operation and key tasks of the Audit Committee	
		(IV)	Corporate governance execution status and deviations from "Corporate Governance Best-Practice Principles for TWSE/TPEx Listed Companies"	
		(V)	Independence evaluation of CPAs	
		(VI)	The Composition, Duties and Operation of the Remuneration Committee	. 44
		(VII)	Progress in practicing sustainable development; status of and causes to deviations from Sustainable Development Best Practice Principles for TWSE/TPEx Listed Companies	. 52
		(VIII)	Status of performing honest business operations and the status of and causes to deviations from Honest Business Operations Best Practice Principles for TWSE/TPEx Listed	5
			Companies	
		(IX)	If the Company established the corporate governance guidelines and related articles, pleased disclose the inquiry method	
		(X)	Other important information that is sufficient to enhance the understanding of the operation of corporate governance	
		(XI)	Items shall be disclosed in the implementation status of the internal control system	
		(XII)	List of discipline, significant deficit and improvement status of violation of internal control system in most recent year and as of the publication date of the annual report	ol
		(XIII)	Major resolutions at shareholders meetings and Board of Directors meetings in most recent	nt
		(VIV)	year and as of the publication date of the annual report	. 00
		(AIV)	resolutions in relation to matters, and their content in most recent year and as of the	
			publication date of the annual report	70
		(XV)	Resignation or discharge of chairperson, president and managerial staff of accounting,	. 70
		(AV)	finance, internal audit, chief corporate governance officer and research and development	
		(373.11)	most recent year and as of the printed date of the annual report	
	<b>T</b> 7		Risk Management Policy and Organizational Structure of Formosan Rubber Group Inc	
			ional fees of the attesting CPAs	
			of CPA	. 72
	VII.		the Company's chairperson, president, or managerial officer in charge of finance or	72
	3.7111		ting held a position in the CPA's firm or its affiliates in the most recent year	
	VIII		es in shareholding and shares pledged by directors, managerial officers and shareholders with the shareholders	
	IV		areholdings or more in most recent year and as of the publication date of the annual report	. /3
	IA.	-	shareholders who are related parties, spouses, or within second-degree of kinship to each	71
	X.		er of shares held and shareholding percentage of the Company, the Company's directors,	. /4
	Λ.		sors, managerial officers and directly or indirectly controlled entities on the same investee	75
Faur	Fur		atus	
roui	I.		and Shares:	
	II.	-	ate Bonds	
			ed Stocks:	
			Depository Receipts	
			ree Stock Options	
			estricted Employee Shares	
			nares Issued for Merger or Acquisition (including mergers, acquisitions, and demergers)	
			s on Planned Use of Capital	
Five.		_	Highlights	

	I.	Business Activities	
		(I) Scope of Business	. 86
		(II) Industry Overview	
		(III) Technology and R&D Status and the Progress of Future Plans and Estimated Investment	
		Expenses	
	TT	(IV) Long-Term and Short-Term Business Development Plans	
	II.	Market and Production and Sales Overview	
		(I) Market Analysis	91
		(II) Important Uses and Production Process of Major Products	95
		(III) Supply Situation for Major Raw Materials	
		(IV) The Major Customers that Accounted for more than 10% of the Total Procurement (sales	
		Goods in any of the Past 2 Years and the Amount and Proportion of the Goods Sold	
		(V) Production Volume and Value in the Last 2 Years	
	TTT	(VI) Sales Volume in the Last 2 Years	
	111.	The Number of Employees Employed for the 2 Most Recent Years, and during the Current Year a	
	13.7	the Date of Publication of the Annual Report.	
		Expenditure for Environmental Protection	
	V.	Labor Relations and Employee Rights	
		(I) Various aspects of employee welfare measures, continuing education, job training, retirer system and its implementation	
		•	
		(II) Labor Disputes	
		(IV) Code of Conduct or Ethics for Employees	
	<b>1/1</b>	Information security management	
		Important contracts	
Siv		verview of the Company's Financial Status	
SIA.	An O	Condensed balance sheets and comprehensive income statements for the past 5 fiscal years	
	II.	Finance analysis for the past 5 fiscal years	
		Audit committee review report of the most recent annual financial report	
		Financial report for the most recent fiscal year,	
	V.	A parent company only financial statement for the most recent fiscal year, certified by a CPA	
		If the company or its affiliates have experienced financial difficulties in the most recent fiscal year	
	٠ 1.	during the current fiscal year up to the date of publication of the annual report, the annual report s	
		explain how said difficulties will affect the company's financial situation	
Seve	n. A	Review and Analysis of the Company's Financial Status and Financial Performance, and a	500
		'Risks	307
	Ï.	Financial Status	308
	II.	Financial Performance	309
	III.	Cash Flow	309
	IV.	Financial Impact of Major Capital Expenditures During the Most Recent Fiscal Year	310
	V.	Investment policy for the most recent fiscal year, the main reasons for the profits or losses,	
		improvement plans, and investment plans for the coming year	311
	VI.	Risk Analysis	311
	VII.	Other Important Matters	313
Eigh	t. Sp	ecial Disclosures	314
	I.	Information relating to the Company's affiliates	
	II.	Transaction about the company's private placement of securities during the most recent fiscal year	r or
		during the current fiscal year up to the date of the publication of the annual report	316
	III.	Holding or disposal of shares in the company by the company's subsidiaries during the most recer	
		fiscal year or during the current fiscal year up to the date of publication of the annual report	316
	IV.	If any of the situations listed in Article 36, paragraph 3 subparagraph 2 of the Securities and	
		Exchange Act, which might materially affect shareholders' equity or the price of the company's	
		securities, has occurred during the most recent fiscal year or during the current fiscal year up to the	
		date of publication of the annual report	
	V.	Other matters that require additional explanation	316

# One. Letter to Shareholders

#### Letter to Shareholders

#### Dear Shareholders,

In 2022, the international economy was impacted by the Russia-Ukraine War, which led to a continuous surge in prices of global energies and raw materials. Taiwan's export growth slowed down, and companies become conservative in investment. China's pandemic lockdown measures have hit the global supply chain again. The housing market has been impacted by multiple negative factors such as the US Federal Reserve's rapid interest rate hikes to curb inflation, the government's actions to suppress the housing market, and the slump of stock market. All these negative impacts caused the shocks to the financial and real estate markets. Thanks to the diversified operations, the revenue, margin, and pre-tax incomes of the Company remained stable in 2022. To cope with the relocation of the industrial chain led by the investments of major domestic and foreign companies in Taiwan to build plants, and the manufacturers' warehouses have been shifted to Taiwan and Southeast Asian countries. The Company's construction project of logistics plant planned in Longtan Smart Park, Taoyuan is expected to have a positive impact on operating revenue.

Looking 2023, various countries have turned to the reopening policy, commercial activities have gradually resumed, and private consumption has steadily recovered; the cross-border tourism is expected to add momentum to consumption. With the variables such as whether the Russia-Ukraine War further expands and the U.S.-China technology war resumes, coupled with the Company continuously improve in the expansion of logistics service projects and product performance in 2023, the Company holds a prudent and stable view on the business prospects in 2023.

Meanwhile, the Company will continue to enforce expanding business scopes as follows: I.Rubber manufacturing: through the investment and upgrade of equipment to improve the functions of products, while continuously developing new products and innovating the new market applications; II.Warehousing: proactively developing the policy of "business expansion and professional services" by constantly seeking new customers in order to bring different types of businesses into the Park, increasing operating performance; III.Construction and development: flexibly operating various strategies to sell the completed construction project steadily, and suitable individual projects and land with potential profits will be sought out for development actively.

The overall 2022 operating revenue and gross operating profit declined year-on-year, mainly due to the fact that the Company did not have completed project to be recognized in 2022, and the government policies resulted in a decrease in construction revenue, while pre-tax income increased from the previous year. It is to report the consolidated business results of FRG in 2022 and the summary of the business plan for 2023 to all shareholders as follows:

#### One.2022 Consolidated business performances

#### I. Performance of business plan implementation

(I) Consolidated operating income, gross profit and pre-tax income:

Unit: thousand

Item	2022	2021	Increase and decrease amount	Increase and decrease %
Operating income	1,937,243	2,794,884	(857,641)	(30.69)%
Operating margin	625,209	883,664	(258,455)	(29.25)%
Pre-Tax Income	830,297	823,351	6,946	0.84%

- (II) The sales of the reserved apartments for "World Garden Bridge Upto Zenith", and "Modesty Home"
  - Reserved units apartments at "Qiao-Feng" and "Qian-Yue". By judging the real estate market, we entrusted the sales of the residential apartments and took steps gradually, allowing steady sales, and we have now sold out all the residential apartments.
- (III) Xindian "Legend River"
  - The MRT Circular Line commenced the operation, and the development of the Yangbei Replanning Area, the market has gradually recovered and the selling rate has stabilized.
- (IV) "55Timeless" Project in Taipei City
  - With the building of high specifications and the public facilities of an art gallery, it has become one of the international-grade landmarks for luxury residential apartments. Sales of units of large size and higher prices are soaring due to the following factors: preference of high end customers attracted by good construction quality and word of mouth; funds back to Taiwan to get away from Sino-US conflicts are prominent. With the Company's flexible use of strategies, the apartments continued selling.
- (V) "La Bella Vita" Project in Taichung City

The real estate market of the 7th Phase, Taichung City is very active, and thus the selling prices are stabilized. The major selling point of "La Bella Vita" is planned to be the real model house designed for "La Bella Vita" specifically by the architecture Antonio Citterio and renowned cabinet brand, to increase the sales synergy with cross-industry alliance.

- (VI) FRG Bridge Upto Zenith Business Plaza FRG Qiao Feng Business Plaza is located on the first and second floors of No. 168-180, Section 1, Zhongshan Road, Banqiao, covering an area of 1,882 pings (6221 square meters). The first floor of the business plaza has been leased to E.SUN Commercial Bank; the second floor has been leased to Nan Shan Life Insurance Co., Ltd. and SinoPac Securities Corporation; the second floor of the business plaza at building B has been leased to the infant care center, Bell's HOUSE. The occupancy rate is 100%. FRG Qiao Feng Business Plaza has become an exquisite business center of Banqiao.
- (VII) San Francisco and Hotel Development Project Our subsidiary (FRG US Corp.) established in the US in 2017 participates in the construction investments; The subsidiary's investment in the project is approximately 11.23% The overall plan includes 242 high-end residences, ten retail stores, and a trendy hotel with 236 rooms. Due to the impact of rising US mortgage interest rates on residential sales, the hotel was opened in the fourth quarter of 2022.
- **II. Budget Execution:** No financial projection for year 2023 by FRG is required according to the "Regulations Governing the Publication of Financial Forecasts of Public Companies".

#### III. Analysis of Consolidated financial Income and Expenditure, and Profitability

#### Consolidated financial income and expenditure

Unit: NTD thousand

Year Item	2022	2021
Net cash inflow (outflow) from operating activities	(21,411)	1,725,484
Net cash inflow (outflow) from investments	(394,776)	(781,636)
Net cash inflow (outflow) from financing activities	187,130	(302,551)

#### Analysis Table of Consolidated Profitability

Year Item	2022	2021
Return on Asset (%)	5.35	6.16
Return on Equity (%)	5.98	6.73
Pre-Tax Income to Paid-In Capital (%)	24.61	24.05
Profit Margin (%)	36.74	27.84
EPS after tax	NT\$2.09	NT\$2.27

#### IV. Research & Development (R&D)

- 1. FRG has been investing in R&D and pursuing innovation based on the vision of "Beauty in Creation" committed 71 years ago. What we have achieved in 2022 are:
  - (1) Four patents acquired in 2022:

[1]	Cushion pad and its making
11.7.1	Composite structure for high frequency processing and the manufacturing method thereof
[3]	Wear-resistant woven fabric and the manufacturing method thereof
[4]	Sound insulation material and the manufacturing and use method thereof

(2) There are another seven patent applications pending.

2. Due to the emergence of the at-home economy resulted from the pandemic, the operation model of major e-commerce companies also includes "intellectualized warehouse and logistics." The Company will continue to improve the logistic system, and introduce some automation facilities, to reduce the repetitive tasks and elevate the performance of logistics and warehousing via the optimization of the working process and intellectualized management.

#### Two. Summary of 2023 Business Plan

#### I. 2023 Business Guideline:

1. The 3 management policies for manufacturing industry are: "Innovation", "international" and "service".

Innovation: Make the best of raw materials, integrate existing equipment and process technology,

and develop market application specific products to create substantial profits.

Globalization:Present in international trade show to improve product image and brand the

Company; build up dealership in major economic regions to expand business scale. Meet customer demands in fast pace and improve FRG's reputation and economic

Service: Meet customer demands in fast pace and improve FRG's reputation and econor benefits with high-quality services rendered by our technical team.

- 2. Warehouse space rented by the Nankan leasing unit has reached the upper limit in the park. The unit will keep on working with our customers there to render more services. In the next two years, FRG will do the best develop the Longtan Smart Park, build customized logistics plants, plan technologically intelligent warehouses and apply for the license of the third warehouse of the logistics center to service technology manufacturers in South Taoyuan; continuously upgrade and optimize services to attract international customers by word of mouth; push Nankan Logistics Park and Longtan Smart Park into the leader of professional leasing and integrated logistics services.
- 3. Real estate development and individual projects:
  - (1) The account for "Modesty Home" has been included when the project completed in 2014; we have an 'elite' apartment for sale.
  - (2) The reserved apartments of "Bridge Upto Zenith A+" are entrusted to gradually sell according to the market reaction in order to stabilize the selling rate with reasonal price.
  - (3) The development of Xindian "Legend River" is located near the MRT Circular Line and the Yangbei Replanning Area have made the market together, and with the market gradually recovered, the sales have been stable.
  - (4) The "55Timeless" project in Taipei City will catch eye balls of premium customers based on superior architectural quality and technology as well as by unique model house built by well-known international architect. Seeking target customers with flexible operation of sales strategies.
  - (5) For the sales of "La Bella Vita" in Taichung City, the project is featured with the marketing campaign this year, is the real model apartment designed by Antonio Citterio and a renowned cabinet brank.
  - (6) The San Francisco residential and hotel development project has completed in the Q4, 2021. Subject to the impact of elevated mortgage interest rates on residential sales in the US, the hotel was opened in the fourth quarter of 2022.
  - (7) The reconstruction plan for the unsafe and old building has been completed for the Kaohsiung Ambassador Hotel. The land transfer was completed in December 2022, and it is in progress of architectural design.

#### II. Expected Sales and Their Basis

1. Years of statistics in Germany suggest that the total global demand for rubber and plastics remain growing slowing; the segments of life-saving, medication, and environment protection are outperforming the remaining ones; FRG is leading in the first two with better technology. 2022, it had been expected to welcome a golden age for the global economy against the backdrop of reopening borders by various countries in the post-Covid-19 era, slow recovery of industrial production, and the mitigation of the global supply chain issues. However, due to the Russia-Ukraine War and China's enhanced pandemic lockdown measures, high inflation, the hawkish rate hikes of the US Fed, and wrestling between the United States and China, the global supply chain is exposed to crisis again, and the global economy was hit by multiple and complicated factors. Looking at the world, the governments of various countries are facing severe challenges. They must support people's livelihood while prices are rising sharply, particularly food and fuel, which are deeply affected by the Russia-Ukraine War; International Monetary Fund (IMF) believed that in many developed and developing economies, accounting control is expected to reduce both

- inflation and debt. It is expected that the global economic growth in 2023 will be low but still positive. In spite of all these unfavorable forces, FRG is targeting to outsell the 11,925 thousand yards of rubber, plastic and synthetic leather (2022) in 2023.
- 2. Nankan warehouse logistics and property management: Established more than two decades ago, the FRGILC has built up a logistic park covering some 1.3 million square meter and 6 buildings for the business of warehouse leasing business and logistic center; the tenants of the Park include electronic distributors, boutique, apparel and e-commerce, and most of them are famous brands. Thanks to FRG's focus on good interactions with them, more than 70% of our clients have stayed here 5 year or longer and 90% of available warehouse spaces are occupied on average. In the future, the integration of logistics leasing business and logistics services will be extended to increase operational performance, while strengthening the technological smart monitoring and smart property management, to improve the performance of the logistics park. In the future, we will continue to improve the strategies of customized services and the expansion of the types of sector formats of tenants, seeking to enable FRG to become a benchmark in the logistics leasing industry. Income of warehouse leasing and logistic service is expected to up by 1%-2% in 2023 than 2022.
- 3. Pending units: sell those of projects "55Timeless" and "La Bella Vita" held by share-of-rights owners. Pending units of projects World Garden, Modesty Home, Legend River: keep on marketing them.
- 4. FRG Bridge Upto Zenith Business Plaza: The first and second floors (1,882 Ping combined) were 100% leased; FRG will keep on improving customer service and mall management to build up the image of leading commercial center in Xinban Special Economic Zone.

#### III. Important Production and Sales Policy:

1. The three operating principles of the manufacturing industry are: Innovation, Globalization, and Service.

Innovation: Make the best of raw materials, integrate existing equipment and process technology,

and develop market application specific products to create substantial profits.

Globalization: Present in international trade show to improve product image and brand the

Company; build up dealership in major economic regions to expand business scale.

Service: Meet customer demands in fast pace and improve FRG's reputation and economic

benefits with high-quality services rendered by our technical team.

- 2. To cope with the geopolitics and US-China war of trading and technologies, which results some companies shift their warehouses in Hong Kong to Taiwan and Southeast Asian Countries. For the direction of merchant recruitment of the year along with the trend, FRG will shift its focus two the project of Taoyuan Longtan Smart Park these two years as the Nankan Logistics Center has touched its upper limit now; build up new logistic specific warehouses, the intellectualized smart warehouses are planned, and apply for the permit of the third warehouse in the logistic center, to service customers in South Taoyuan; continuously upgrade and optimize services to recruit leading global brands, accepted by customers as premier service provider, and leading the park industry.
- 3. Based on lands in Xinyi District acquired in 2012, FRG is joint venture with CDC for the 55Timeless project in 2016; KPC for the Legend River project in Xindian with KPC in 2012; acquire lands of the La Bella Vita project in Taichung in 2015 and sell its units in 2016; in December 2022, FRG acquired a share of the base land of the Kaohsiung Ambassador Hotel and now it is in progress of architectural design. Efforts invested in land development will improve FRG's earnings and images significantly.

#### Three. The Company's Future Development Strategy

#### I. Secondary Processing Industries:

- A. By signing annual sales contracts with major customers ensuring stable performance of 60% or more.
- B. By improving quality continue to establish OEM/ODM partnership with international major manufactures to ensure turnover.
- C. By making good use of equipment develop multi-colored and multi-specification productions, ensuring customers' brand loyalty.
- D. By the continual technical partnership with European, American and Japanese plants create new products and introduce them to new markets applications
- E. By developing compound products and adding new production lines, with one stop shop service,

fulfilling customers' needs.

F. By investing with precision - principles of full production, order delivery and gradually adjust the inventory.

#### II. Nankan Warehouse Logistics and Rental and Leasing Business:

The leasing service industry in Nankan continues to actively develop new customers. Customers' needs in service have evolved from leasing relationships to providing construction of professional software and hardware to customers, enabling sustainable long-term partnership with customers. In the future, technology will be adopted to manage integration processes and integration services pattern, allowing customers to experience improved efficiency. This year, through the connection between the logistics system and equipment to improve the operation pattern, optimize the work process, and secure the future talents. As the upstream and downstream manufacturers of semiconductor manufacturers successively locate their factories in Longtan Science Park, FRG Longtan Park will be the next key growth driver of FRG. The construction of warehouses will be started this year, and it will be applied for a logistics center upon the completion next year, to serve manufacturers around South Taoyuan. This year, the merchant recruitment business will be extended to Longtan Park, to provide customers with more choices of different locations, and make FRG the representative of the best professional leasing and logistics integration services.

#### **III. Real Estate Development:**

In a bid to continue the real estate development experience and creating the long-term stable profit for the Company, not only do we have our own real estate assets, we also focus on other suitable land or individual projects. In addition to resident buildings, development of commercial spaces of considerable size are also planned. Not only can commercial real estate developments acquire long-term stable rent income, they also covers fields of business plaza operation, real estate management and property management. Due to the need of long-term development, other than the existing development projects, the Company will actively look for projects meeting the Company's conditions.

#### Four. Effects by External Competitive, Regulatory and Overall Operating Environments

#### I. Secondary Processing Industries:

In 2022, the post-Covid-19 pandemic disrupted the labor market and supply chains, the Russia-Ukraine War pushed up bulk commodity prices, and government stimulus measures supported the increase in spending in the consumer market. Prices in some industrial economies soared, resulting in soaring inflation in countries around the world. To combat the soaring inflation, the US Federal Reserve (Fed) became the first one raising interest rates, and the central banks of various countries followed suit, effectively announcing the end of the era of cheap funds.

The sharp rise in living costs and soaring interest rates around the world become pressures on household spending, and the economic recovery momentums of various countries have weakened after the pandemic. The Institute of International Finance (IFF) and the Organization for Economic Cooperation and Development (OECD) both agree that the economic outlook is difficult, the world economy growth is expected to weaken sharply, but short from a recession. The International Monetary Fund (IMF) predicts that global economic growth will remain slow for a period of time. In addition, uncertain factors such as threats of regional conflicts and trade disputes, and EU's carbon border tariffs and related policies will be officially launched in 2023, making an unstoppable trend to address environmental issues through economic policies. How are the increased costs on the supply side reflected in the consumer market and what are the implications, are also the topic that cannot be ignored. The global economy is dynamic and constantly evolving. Only by continuing to monitoring the political and economic situation in the world, and making timely adjustments based the stage of the business cycle, it is possible to seize the opportunities when the economy recovers. Therefore, by continuously developing new products, improving quality and strictly controlling costs based on the market orientation, the sustainable development of the Company may be ensured

#### II. Nankan Warehouse Logistics and Rental and Leasing Business:

Geopolitical pressure is elevating, the United States' control over China continues only is increasing, and the trend of "new globalization" has taken shape. Technology manufacturers have launched globalization positioning around the world to expand their global presence accommodate customer needs. Since some heavyweight foreign companies decided to set up logistics centers in Taiwan after

evaluation, other companies will inevitably be driven to relocate their warehouses to Taiwan. It is also expected that Taiwan's logistics industry to develop towards automation to align with the future trends. FRG will continue to develop towards workflow automation in the future to improve overall efficiency, and create value with manufacturers.

#### III. Land Developments:

The Company's construction products are all located in good locations, and the sales targets are mostly loyal customers who hold real estate for a long time. There are not many remaining reserved units, so the sales conditions and prices are very stable.

The wave foreign funds' flocking to buy properties have appeared in the recent years, plus the domestic and foreign inflationary pressure and soaring construction costs, result in the stubborn prices of the domestic real estates. However, it seems the national policy is to suppress the real estate markets with laws and regulation as well as the housing policy, imposing more uncertainty and difficulty on land development project. The Company will continue to insist the strategy of finding land with high potential of value raising and reasonable profits in high-quality urban areas, and make investment cautiously to ensure the Company's profits.

This is my great honor to present the business performances 2022 and summary of plan 2023 to all of you; My greatest thanks to each of our shareholders; we will do our best and continue to contribute better business results in the future.

Wish you all well and stay healthy

Chairperson: Hsu Zhen-Tsai

President: Hsu Zhen-Ji

# Two. Company Profile

### Two. Company Profile

#### I. Company Profile:

(I) Date of establishment: January 22, 1963 (the predecessor of the Company was established in the 1952)

(II) Addresses and Telephones of the Head office, Branches and Plants:

Company address: 8th Floor, No. 82, Section 1, Hankou Street, Taipei

Telephone: (02)23700988

Taoyuan plant: No. 1, Chaofeng Road, Sanhe Vil, Longtan District, Taoyuan

Telephone: (03)4893456

Nankan International Logistics Center: 2F, No.53, Housheng Road, Luzhu District, Taoyuan

Telephone: (03)3216533

(III)Company History

1952	Established the Company, producing recycled rubber.
1963	Technical cooperation with Radium Rubber of West Germany.
1976	Established the plastic plant from the technical cooperation with Maruyama Industrial.
1980	Production of plastic foam latex leather from the technical cooperation with Nankai Plastic. Technical cooperation with
1700	GOODYEAR.
1981	Awarded with the "Gan Cheng Medal" for successfully developing military equipment including floating bridges, water
-, 0-	cabinets, scout boats, attack boats, life raft, life jackets, gas proof clothing and aircraft fuel tanks.
1992	Officially listed on March 3.
1995	Established the PU Division for R&D and promotion of PU products. Established investment committee to conduct
	diversified investments.
1996	Combined the plant and office to enhance customer services. Established the Construction Department to effectively develop
	the land use values of Formosan.
1997	Launched the R&D building; established the precision lab to enhance the analysis of product research and development.
1998	Established the CPU Division to produce clear wet look PU products and PP synthetic paper.
1999	Invested in Wanexe Securities which later merged with SinoPac Securities then Huaxin Bank which has become the Sinopac
	Financial Holdings Company Established the Fenghe E-Library.
2000	Established the IP project to proactively conduct the development of various patents, forming a knowledge economy.
2001	Established the Silicone project to research and develop high-tech rubber products for the new century.
2002	Became the biggest manufacturer for Taiwan TPU and laminating products.
2003	Obtained the ISO9001 quality assurance; FRG International Logistics acquired the license of the International Logistics
	Center.
	Established a 100% holding subsidiary for the land development of the Banqiao Special Project Six: Ban Chien
	Development Co., Ltd.
2004	The installation of the 2.4-meter ultra-wide laminating machine and electronic-grade plastic additive synthesizing machine
	was completed; entered the automotive interiors and electronics market; received the third place in the 92nd "Excellent
	Trading Businesses".
2005	In December, it issued the first unsecured convertible corporate bonds of NT\$2.2 billion and began trading over-the-counter.
2005	Acquired ISO-14000 certification for environmental quality. The project of the land development in Banqiao of 2005 was
2006	sent to the Urban Planning Committee for review and began the development cooperation with China construction company.  Signed the contract for the construction of land development project of Banqiao with the China construction company.
2000	Established the logistics center in Longtan for chemical products. The installation of the new steel belt drum vulcanization
	equipment and 2.4m ultra-wide dust-free precision coating machine are completed. In order to meet the capital needs to for
	the development of the Banqiao Special Project Six, a syndicated loan was signed with the bank with a limit line of NT\$3.1
	billion.
2007	The first unsecured convertible corporate bonds of NT\$2.2 billion has been fully converted, and it was delisted on April 13.
2007	The pre-sale began in the end of January for the land development project of "World Garden - Bridge Upto Zenith" in
	Banqiao; the construction officially started on March19. Launched the brand new Central Lab.
2008	Launched the brand new steel belt and tank rubber vulcanization plant that were the largest in Asia.
	Regarding the "Special Project one" land development project at Banqiao: entered joint construction contract with CDC.
2009	The Company has passed the international quality certification of life rafts, biocompatibility, and life jackets.
	The Company cooperated with Qia-Chu Construction Company to develop the land at Zhuangjing Section, Xindian City,
	Taipei County and a joint construction contract was signed.
2010	The Company's new 10, Banbury mixer and plant were officially launched on June 17.
	Ranked the second for the growth rate of Korea's key export market in 2009.
	The user's license was acquired in December for the land development project of "World Garden - Bridge Upto Zenith" in
	Banqiao.
	The land development project of "Modesty Home" in Banqiao was approved by the urban update planning of the New Taipei
	Government and the construction license was issued.
2011	The new TPU polishing machine was put into production.
	Fenghe Employee Sports & Health Center was completed.
	60th Anniversary of Formosan Rubber Group Inc.

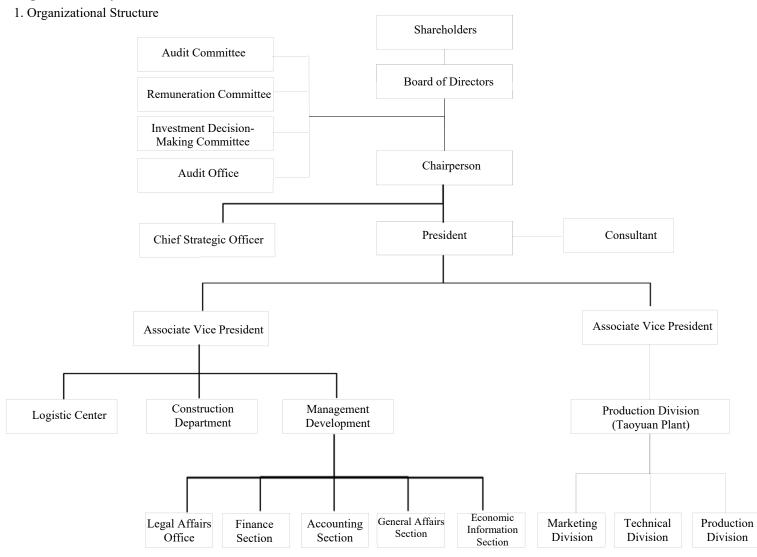
	The apartments for the land development project of "World Garden - Bridge Upto Zenith" in Banqiao were handed over to customers; helped the residents to set up the Community Management Committee in September.
	The pre-sale for the land development project of "Modesty Home" in Banqiao completed in February with a 100% sales rate;
	the construction started in March.
2012	The Company cooperated with the "Mainland Construction Company", "Heng Bang Construction Company and "Heng Ju Construction Company" for the development of third Subsection of Xinyi Section, Xinyi District, Taipei; a joint construction contract was signed.
2013	The second set of energy-saving and high-efficiency steam and heat medium boilers in Taoyuan Plant was put into operation. The power-saving and energy-saving conversion of the heavy-duty mixer in Taoyuan Plant was completed. The user's license was acquired in December for the "Modesty Home" project in Banqiao.
2014	A construction license was acquired for the "development of third Subsection of Xinyi Section, Xinyi District, Taipei (55Timeless)" and construction license was acquired in June 2014; the groundbreaking ceremony was held in September in the same year (2014).
2015	The installation of the new steel belt drum vulcanization equipment was put into use in the Taoyuan plant.  A construction license was acquired for the "development of Huiguo Section of Taichung (La Bella Vita)" and a construction license was acquired in November 6, 2015; the groundbreaking ceremony was held on March 4, 2016.
2016	A regenerative thermal oxidizer (RTO) was added in December 2016, and testing was completed in April 2017.
2017	In October 2017, the subsidiary "FRG US CORP." in the US was registered; the businesses are real estate investments, developments, and house and land leases/sales in the US.  An upright oven and sulfuration tank equipment were added in the Taoyuan plant.
2018	A regenerative thermal oxidizer (RTO) was added in 2018.  A xenon arc lamp weathering tester and an ozone resistance tester were added in the Taoyuan lab.  To correspond to the government's "National Vehicles Manufactured in Taiwan" policy, the rubber floor mat of the Taoyuan Plant vigorous researched and developed and the test was passed; orders of automobile floor mats were acquired by the "New Taipei City MRT Ankeng Light Rail Transportation System".  The user's license was acquired for the 55Timeless project in December 2018; the transfer of property rights and house delivery were carried out in January 2019.
2019	In 2019, two sets of gas heat medium boilers that met the requirements of the environmental regulations were added in the Taoyuan plant.  A spectrophotometric testing machine for color matching was added in the lab in the Taoyuan lab.
2020	The M07 coal-carbon steam boilers were altered to use biomass fuels, to complete the 2020 industrial low-carbon technology application subsidy program of the Industrial Development Bureau, Ministry of Economic Affairs.  The "La Bella Vita" project in Taichung City has completed in January 2020, off-plan units have bed deliver to their buyers, and sales of pending units started right afterwards.
2021	Overhaul M06 & M07 steam boilers and M08 thermal kerosene boiler to use biomass fuel; operation licenses acquired. FRG purchase certain part of land of the Ambassador Hotel in Kaohsiung City, and entered a joint development contract with CDC and the Ambassador Hotel Co., Ltd. (AHC)
2022	Rubber sound insulation products, according to the measurement standard CNS15160-8 (2009) and the announcement standard CNS8465-2 (2007), have passed and acquired the test report of sound insulation performance for floor impact. FRG acquired a share of the base land of the Kaohsiung Ambassador Hotel and completed the renovation plan for unsafe and old building.  The Company entered a construction contract for new buildings in Longtan Smart Park Zone A with Ying-Cheng Construction Co., Ltd.

# Three. CORPORATE GOVERNANCE REPORT

- I. Organizational System
- II. Background information of directors, president, Vice Presidents, assistant managerial officers, and the chief of various departments and branches
- III. Remuneration of Directors (Including Independent Directors), Supervisors, Presidents and Vice Presidents
- IV. Implementation of Corporate Governance
- V. Professional fees of the attesting CPAs
- VI. Change of CPA
- VII. Any of the Company's chairperson, president, or managerial officer in charge of finance or accounting held a position in the CPA's firm or its affiliates in the most recent year
- VIII. Changes in shareholding and shares pledged by directors, managerial officers and shareholders with 10% shareholdings or more in most recent year and as of the publication date of the annual report
- IX. Top 10 shareholders who are related parties, spouses, or within second-degree of kinship to each other
- X. Number of shares held and shareholding percentage of the Company, the Company's directors, supervisors, managerial officers and directly or indirectly controlled entities on the same investee

#### Three. CORPORATE GOVERNANCE REPORT

#### I. Organizational System Chart



#### 2. Operation of Main Departments/Divisions:

Department/Division	Operation
Audit Committee	In charge of inspecting the Company's accounting system, financial status, and procedures of financial reports.  Review the operational procedures for the material financial and business actions, such as acquisition or disposal of assets, loaning of fund and making endorsement/guarantee.  Appraise the internal auditors and their tasks, as well as the internal control. Evaluate, inspect, and monitor the existing or potential risks of the Company.  Inspect the legal compliance of the Company.  Review the transactions requiring directors' recusals due to conflicts of interests specified in Article 32 of the Corporate Governance Best Practice Principles, in particular the material transactions with related parties, acquisition or disposal of assets, loaning of fund and making endorsement/guarantee, and incorporation of investment company aiming to make investments.
Remuneration	Prescribe and periodically review the performance review and
Committee	remuneration policy, system, standards, and structure for directors, supervisors and executive officers, and evaluate and prescribe the remunerations of directors, supervisors and executive officers.
Audit Office	Comprehensive management of drafting and implementing annual audit plans Inspection and reviews of the internal control system Inspection of the implementation of Board of Directors' meeting agendas Promotion of cooperate governance Other inspection and reviews designated by the competent authority
Legal Affairs Office	Comprehensive management of contract reviews Handling of litigation cases Planning of legal support
Construction Department	Comprehensive management of the development and constructions of real estates  Matters in relation to commission of construction, leases and sales
Logsitc Center  Marketing Division	Management of logistics and warehouses  Comprehensive management of sales services Collection of market information Development of domestic and overseas market Customer service and execution of sales plans
Production Division	Comprehensive management of matters in relation to production, quality control, etc.
Technology Division	Comprehensive management of matters in relation to R&D, design, etc.
Management Department	Comprehensive management of matters in relation to company financial scheduling, capital management, investment management, stock affairs, HR, accounting, costs, general affairs, information, Board of Directors, etc.

#### II. Background information of directors, president, Vice Presidents, assistant managerial officers, and the chief of various departments and branches:

(I) Information of Directors

Book closure: April 11, 2023

(1) 11110111	iation o	Directors	•													Book closure: Apri	111, 2023			
Title (Note 1)	Nationality or Place of Registration		Gender and Age (Note 2)	Date Elected	Term of office	Date elected the 1st time	Shareholding		Current Shareholding		Held by	rrently Being Spouse and se Children	Shares Held in Others' Names		Major experiences and educations (Note 4)	Current Concurrent Positions in the Company and Other	Other Managers, Directors or Supervisors Who are Spouses or within Second-Degree of Kinship to Each Other			Remarks (Note 5)
	Registration		(Note 2)		office	(Note 3)	Number of Shares	Shareholding Percentage	Number of Shares	Shareholding Percentage	Number of Shares	Shareholding Percentage	Number of Shares	Shareholding Percentage		Companies	Title	Name	Relation	
Chairperson	Republic of China	Hsu Zhen-Tsai	Male 60~70 years old	June 8, 2022	3 years	November 5, 1981	3,389,588	0.99%	5,212,130	1.55%		1.04%	0		Dropped out of University of San Francisco	CSO of Formosan Rubber Group Inc. Chairperson of Banjian Development Co., Ltd. Ho and Hohe Construction Co., Ltd. Chairperson of Shanghai Ruifu Property Development Co., Ltd.	Director and President Representative of juristic- person director	Hsu Zhen-Ji Hsu Zhen-Xin	Brother Brother	None
Director and President	Republic of China	Hsu Zhen-Ji	Male 60~70 years old	June 8, 2022	3 years	June 12, 1989	2,083,781	0.61%	3,478,296	1.03%	0	0%	0	0%	Department of Chemical Engineering, Tamkang University International Business, National Taiwan University	Chairperson of Ruifu Development Co., Ltd.	Chairperson Representative of juristic- person director	Hsu Zhen-Tsai Hsu Zhen-Xin	Brother Brother	None
Director	Republic of China	Hallmark Int'l Co., Ltd. (Dismissal date: June 8, 2022)	Not applicable	June 5, 2019	3 years	June 15, 2007	2,161,988	0.62%	Not applicable	0.00%	Not applicable	0.00%	Not applicable	0%	Not applicable	Not applicable	Not applicable	Not applicable	Not applicable	Not applicable
Juristic- person representative of director	Republic of China	Representative of Hallmark Int'l Co., Ltd.: Hsu Zhen-Xin (Dismissal date: June 8, 2022)	Male 60~70 years old	June 5, 2019	3 years	June 12, 1989	0	0.00%	Not applicable	0.00%	Not applicable	0.00%	Not applicable	0%	Not applicable	Not applicable	Not applicable	Not applicable	Not applicable	Not applicable
Director	Republic of China	Quanxinfeng Co., Ltd. (Newly elected: June 8, 2022)	Not applicable	June 8, 2022	3 years	June 8, 2022	8,942,410	2.61%	8,943,410	2.65%	0	0%	0	0%	None	None	None	None	None	None
Juristic- person representative of director	Republic of China	Representative of Quanxinfeng Co., Ltd. Hsu Zhen-Xin (Newly elected: June 8, 2022)	Male 60~70 years old	June 8, 2022	3 years	June 12, 1989	0	0.00%	2,810,912	0.83%	0	0%	0	0%	School of Law, Fu Jen Catholic University	Chairperson of Ruifu Investment Co., Ltd., Hallmark Int'l Co., Ltd., Quanxinfeng Co., Ltd.	Chairperson Director and President	Hsu Zhen-Tsai Hsu Zhen-Ji	Brother Brother	None
Director	Republic of China	Ruifu Construction Co., Ltd.	Not applicable	June 8, 2022	3 years	June 7, 2016	34,070,754	9.95%	34,070,754	10.10%	0	0%	0	0%	None	None	None	None	None	None
Juristic- person representative of director	Republic of China	Representative of Ruifu Construction Co., Ltd.: Hsu Wei-Zhi	Male 60~70 years old	June 8, 2022	3 years	June 15, 2007	0	0.00%	4,597	0.00%	64,800	0.02%	0	0%	Master, Architecture in Urban Design, Harvard University, USA Master, Architecture, University of California, Berkeley Adjunct Lecturer, Department of Architecture Institute, Tamkang University	Architect, Hsu Wei-Zhi Law Firm Adjunct Lecturer, Department of Architecture Institute, Tamkang University	None	None	None	None
Director	Republic of China	Hohe Construction Co., Ltd.	Not applicable	June 8, 2022	3 years	June 7, 2016	14,632,726	4.27%	15,536,726	4.61%	0	0%	0	0%	None	None	None	None	None	None
Juristic- person	Republic of China	Representative of Hohe	Male 70~80	June 8, 2022	3 years	June 15, 2007	0	0.00%	24,300	0.01%	0	0%	0	0%	Master of Business Administration, NTPU	Chairperson of Yingcheng Construction	None	None	None	None

Title (Note 1)	Nationality or Place of Registration	Name	Gender and Age (Note 2)	Date Elected	Term of office	Date elected the 1st time		When Elected	Current Sh		Held by Underag	rrently Being Spouse and ge Children	N	eld in Others'	Major experiences and educations (Note 4)	Current Concurrent Positions in the Company and Other	Supervisors Who Second-Degre	nagers, Directors or no are Spouses or within ree of Kinship to Each Other		Remarks (Note 5)
	8		,			(Note 3)	Number of Shares	Shareholding Percentage	Number of Shares	Shareholding Percentage	Number of Shares	Shareholding Percentage	Number of Shares	Shareholding Percentage		Companies	Title	Name	Relation	
representative of director		Construction Co., Ltd.: Lin Kun-Rong	years old												Chairperson of Yingcheng Construction Co., Ltd.	Co., Ltd.				
Director	Republic of China	Ascend Gear International Inc. (Newly elected: June 8, 2022)	Not applicable	June 8, 2022	3 years	June 8, 2022	17,415,047	5.09%	17,487,047	5.18%	0	0%	0	0%	None	None	None	None	None	None
Juristic- person representative of director	Republic of China	Representative of Ascend Gear International Inc.: Chu, Lung-Tsung (Newly elected: June 8, 2022)	Male 60~70 years old	June 8, 2022	3 years	June 8, 2022	0	0.00%	0	0.00%	0	0%	0	0%	EMBA, National Chengchi University President, Wan-Sheng Securities President, Chien-Hung Futures Director, Taiwan Securities Association	None	None	None	None	None
Director	Republic of China	He Min- Chuan (Dismissal date: June 8, 2022)	Male 80~90 years old	June 5, 2019	3 years	May 4, 1998	3,406,274	0.97%	Not applicable	0.00%	Not applicable	0.00%	Not applicable	0%	Not applicable	Not applicable	Not applicable	Not applicable	Not applicable	Not applicable
Independent director	Republic of China	Xiao Sheng- Xian	Male 60~70 years old	June 8, 2022	3 years	June 7, 2016	0	0.00%	0	0.00%	0	0%	0	0%	Doctor, Laws, University of International Business and Economics Master, Laws, Soochow University Bachelor, Commerce, National Taiwan University	Director, Jianhe Accounting Firm Senior Advisor, Myriad Attorney at Law Member of Mediation Committee, Civil Division, Taipei District Court Independent director, APEX Science & Engineering Corp.	None	None	None	None
Independent director	Republic of China	Chen Zhu- Sheng (Dismissal date: June 8, 2022)	Male 70~80 years old	June 5, 2019	3 years	June 7, 2016	0	0.00%	Not applicable	0.00%	Not applicable	0.00%	Not applicable	0%	Not applicable	Not applicable	Not applicable	Not applicable	Not applicable	Not applicable
Independent director	Republic of China	Wu Chun-Lai	Male 60~70 years old	June 8, 2022	3 years	June 5, 2019	0	0.00%	0	0.00%	0	0%	0	0%	Doctor, Management, Shanghai Jiao Tong University Master, Department of Public Administration, National Chengchi University	General Consultant, Jet- Go Consulting Group Executive Director, Active Aging Association Taiwan	None	None	None	None
Independent director	Republic of China	Lorraine Yao	Female 40 - 50 years old	June 8, 2022	3 years	June 8, 2022	5,000	0.00%	5,000	0.00%	0	0%	0	0%	Bachelor, Chaoyang University of Technology	Partner CPA of ShineWing International	None	None	None	None

Note 1: If a juristic-person shareholder, please list its name and the representative's name (if the representative of a juristic-person shareholder, please indicate the name of the juristic-person shareholder) and fill in Table 1 below. Note 2: fill in your age here; may give decade of age instead; e.g. 41~50 or 51~60.

Note 3: Fill in the date elected for the first time (either director or supervisor); give more details in case you have been re-elected one or more times afterwards.

Note 4: Regarding experiences related with current position, e.g. work with the attesting CPA firm or its associates in the said period, note down titles and functions then.

Note 5: Regarding the chairman and the general manager or the person with the equivalent position (the top managerial officer) being the same person, spouse or a blood relative within the first degree of kinship: explain the reasons, rationality, necessity and countermeasures (e.g. add more independent directors and more than half of the directors are not concurrently employees or managerial officers): no such situation.

Table 1: Major shareholders of juristic-person shareholders:

Book closure: April 11, 2023

Name of juristic-person shareholder (Note 1)	Major shareholders of the juristic-person shareholder (Note 2)
Ruifu Construction Co., Ltd.	Hsu Zhen-Tsai (81.99%) Ascend Gear International Inc. (18%)
,	Formosan Rubber Group Inc.(26.2%) Hsu Zhen-Tsai (22.41%) Ruifu Construction Co., Ltd. (18.99%) Ascend Gear International Inc. (10.15%) Kuancheng International Inc. (3.67%) Chengxi Investment Co., Ltd. (3.51%) Hsu Zhen-Ji (3.11%) Hsu Mei-Ling (2.68%)Hsu Mei-Zhi (2.43%) Hsu Zhen-Qun (1.89%)
Quanxinfeng Co., Ltd.	Hsu Zhen-Xin (41%); Li Yue Ling (41%); Hallmark Int'l Co., Ltd. (18%)
Ascend Gear International Inc.	Hsu Zhen-Tsai (64%) Chen Hui-Jin (36%)

Note 1: If the Director is the representative of a juristic-person shareholder, please fill in the name of the juristic-person shareholder.

Note 2: Please fill in the name of the major shareholder of the juristic-person shareholder (top 10 in shareholding) and the shareholding ratio. If the major shareholder is a juristic-person shareholder, please also fill in Table 2.

Table 2: Major shareholders of the major shareholders in Table 1 who are juristic-person shareholders

Name of the juristic-person (Note 1)	Major shareholders of the juristic-person shareholder (Note 2)
Formosan Rubber Group Inc.	Ruifu Construction Co., Ltd. (10.10%), Ascend Gear International Inc. (5.18%), Chengxi Investment Co., Ltd. (4.99%), Hohe Construction Co., Ltd. (4.61%), Xu Meilun (2.84%), Quanxinfeng Co., Ltd. (2.65%), Runyu Investment Co., Ltd. (1.81%), Hsu Zhen-Tsai (1.55%), Norges Bank's investment account entrusted to Citi (Taiwan) (1.28%) Vanguard FTSE Emerging Markets ETF's investment account entrusted to JPMorgan Chase Bank Taipei Branch (1.21%).
Ruifu Construction Co., Ltd.	Hsu Zhen-Tsai (81.99%) Ascend Gear International Inc. (18%)
Chengxi Investment Co., Ltd.	Hsu Zhen-Ji (99.5%), Yang Xunwen (0.2%), Xu Ruyi (0.15%), Xu Chengxi (0.15%)
Kuancheng International Inc.	Xu Zhengtai (88.257%), Xu Linqingrong (11.728%), Lin Qinghua (0.007%), Lin Cai Suai (0.007%)
Ascend Gear International Inc.	Hsu Zhen-Tsai (64%) Chen Hui-Jin (36%)
Hallmark Int'l Co., Ltd.	Hsu Zhen-Xin (84.12%), Li Yueling (12.53%), Xu Qiwen (1.67%), Xu Xiumin (1.68%)

Note 1: If the major shareholder in Table 1 is a juristic-person shareholder, please fill in their name. Note 2: Please fill in the name of the juristic-person shareholder's major shareholder (top 10 in shareholding) and the shareholding ratio.

# Information of Directors (II) I. Professional qualifications of directors and the independence of independent directors: April 11, 2023

April 11, 2023			
Conditions Name	Professional qualifications and experience (Note 1)	Independence (Note 2)	Number of Other Public Companies in Which the Individual is Concurrently Serving as an Independent Director
Chairperson Hsu Zhen-Tsai	Chairman, FRG (now)     Chairman of Hohe Construction Co., Ltd.,     Banjian Development Co., Ltd., and     Shanghai Ruifu Business Development     Co., Ltd. (in the past)     Not under any circumstances set in Article     30 of the Company Act	Not applicable	0
Director Hsu Zhen-Ji	Director and general manager, FRG (now)     Ruifu Development Co., Ltd. (in the past)     Not under any circumstances set in Article     30 of the Company Act	Not applicable	0
Representative, Hallmark Int'l Co., Ltd. Representative of Quanxinfeng Co., Ltd. Hsu Zhen-Xin (Note 3)	Juristic-person director, FRG (now)     Chairman, Hallmark Int'l Co., Ltd. and     Ruifu Investment Co., Ltd. (in the past)     Not under any circumstances set in Article     30 of the Company Act	Not applicable	0
Representative, Ruifu Construction Co., Ltd. Hsu Wei-Zhi	Juristic-person director, FRG (now)     Architect, Xu Weizhi Architect Associate     Adjunct lecturer, Department of     Architecture, Tamkang University.     Not under any circumstances set in Article     30 of the Company Act	Not applicable	0
Representative, Hohe Construction Co., Ltd., Lin Kun-Rong	Juristic-person director, FRG (now)     Chairman, Yingcheng Construction Co.,     Ltd. (in the past)     Not under any circumstances set in Article     30 of the Company Act	Not applicable	0
Representative of Ascend Gear International Inc. Chu, Lung-Tsung (Note 4)	Juristic-person director, FRG (now)     Not under any circumstances set in Article     30 of the Company Act	Not applicable	0
Director He Min-Chuan (Note 5)	Former Director, FRG     Supervisor, FRG (in the past)     Former Chairman, Houxin Industrial Co., Ltd.     Not under any circumstances set in Article 30 of the Company Act	Not applicable	0
Independent director Xiao Sheng-Xian	Independent director, FRG (now)     Partner, Jianhe United Accounting Firm     Senior consultant, Myriad Attorneys at Law     Mediation committee member of the Civil Division, Taipei District Court and mediation committee member of the Civil Division, Shilin District Court.     Independent director, Apex Science & Engineering Corp.     Not under any circumstances set in Article 30 of the Company Act	Independence compliance  1. Not a spouse, relative within the second degree of kinship, or lineal relative within the third degree of kinship, of a managerial officer under subparagraph 1 or any of the persons in subparagraphs 2 and 3, Article 3 of the "Regulations Governing Appointment of Independent Directors and Compliance Matters for Public Companies."  2. In no circumstances he/she, his/her spouse or blood relatives (or in the name of others) hold shares of FRG.  3. In no circumstances he/she is serving as a director, supervisor or employee of a company having specific relationship with FRG.  4. In no circumstances he/she is compensated by FRG or its affiliated companies for business, legal, financial, accounting and other services rendered in the last two years.	

Independent director	· Former Independent director, FRG (now)	_	
Chen Zhu-Sheng (Note 6)	<ul> <li>Arbitration committee member of the Labor Dispute Division of the Ministry of Labor.</li> <li>Vice chairman of the Taipei Employment Service Institute Association.</li> <li>General Manager, Furen Company</li> <li>Vice-chairman, Association for the Honorary Guidance of Small and Medium- sized Enterprises, Ministry of Economic Affairs.</li> <li>Chairman, Chunghua Nursing Family Service Association.</li> <li>Not under any circumstances set in Article 30 of the Company Act</li> </ul>	Discharged on June 8, 2022 from the post of independent director as the term of office expired; therefore it is not applicable	0
Independent director Wu Chun-Lai	Independent director, FRG (now) General Counsel, Jet-Go Consulting Group. Executive Director, Active Aging Association Taiwan (now) Manager and spokesman of the chairman's office, Farglory Group (in the past). He used to be the Executive Vice President of Heding Technology (in the past). Deputy General Manager, Hung Kuo Real Estate Development Corp. (in the past). Chair Professor, National Academy of Civil Service (in the past). Not under any circumstances set in Article 30 of the Company Act	Independence compliance  1. Not a spouse, relative within the second degree of kinship, or lineal relative within the third degree of kinship, of a managerial officer under subparagraph 1 or any of the persons in subparagraphs 2 and 3, Article 3 of the "Regulations Governing Appointment of Independent Directors and Compliance Matters for Public Companies."  2. In no circumstances he/she, his/her spouse or blood relatives (or in the name of others) hold shares of FRG.  3. In no circumstances he/she is serving as a director, supervisor or employee of a company having specific relationship with FRG.  4. In no circumstances he/she is compensated by FRG or its affiliated companies for business, legal, financial, accounting and other services rendered in the last two years.	0
Independent director Lorraine Yao (Note 7)	Independent director, FRG (now)     Partner CPA of ShineWing International     Former Audit Manager of KPMG Taiwan     Not under any circumstances set in Article 30 of the Company Act	Independence compliance  1. Not a spouse, relative within the second degree of kinship, or lineal relative within the third degree of kinship, of a managerial officer under subparagraph 1 or any of the persons in subparagraphs 2 and 3, Article 3 of the "Regulations Governing Appointment of Independent Directors and Compliance Matters for Public Companies."  2. The independent director only holds 5,000 shares, and his/her spouse or blood relatives (or in the name of others) hold shares of FRG.  3. In no circumstances he/she is serving as a director, supervisor or employee of a company having specific relationship with FRG.  4. ShineWing International, the accounting firm the independent director belongs to, had received no more than NT\$500,000 as the accumulated compensation in the most recent two years.	0

- II. Diversity and independence of the board of directors
  - (I) Diversity of the board of directors
    - 1. The entire board of directors of FRG shall have the following capacities according to Article 20, paragraph 4 of its Governance Guidelines:
      - (1) Business judgment capabilities
      - (2) Accounting and financial analysis capabilities
      - (3) Operation and management capabilities
      - (4) Crisis management capabilities
      - (5) Industry knowledge
      - (6) International market awareness
      - (7) Leadership
      - (8) Decision-making capabilities

- 2. To meet the said goals, FRG has set up the "Board of Directors diversification policy" based on Article 20 paragraph 3 of the Governance Guidelines; diversify members of the Board of Directors as much as possible; no more than one-third of directors shall be managerial officer of FRG; set up diversification policy, as required by requirements of operation, business type, and develop, to cover, but not limited to, the following two standards:
  - (1) Basic conditions and values: gender, age, nationality and culture.
  - (2) Professional knowledge and skills: professional background (such as law, accounting, industry, finance, marketing or technology), professional skills, and industry experience.
- 3. The Board of Directors has nine directors (including three independent directors with one of them is female); their professionalism cover financial accounting, law, construction and business management. Two of the board members concurrently serve as the employees; one of the three independent directors has served for about 6.5 years, one has served for 3.5 years, and one has served nearly one year. All directors are of Taiwan nationality. The diversity goal stipulated in the Corporate Governance Best Practice Principles is met. The implementation is as below:

				Abilities possessed									
Name of			Professional	Operation and	Business	Finance and	Crisis			Industry experi	ence	International	Leadership
director		Gender	background	management capabilities	judgment capabilities	accounting analysis capabilities	management capabilities	Industry knowledge	Rubber and plastic	Construction and building	Finance and investment	market perspective	and decision making capabilities
Hsu Zhen- Tsai	60 - 69 years old	Male	Management, construction, building	V	V	V	V	V	V	V	*	V	V
Hsu Zhen-Ji	60 - 69 years old	Male	Management and chemical engineering	V	V	V	V	V	V	*	*	V	V
Hsu Zhen- Xin	60 - 69 years old	Male	Management and law	V	V	V	V	V	V	V	*	V	V
Hsu Wei-Zhi	60 - 69 years old	Male	Construction and design	V	V	V	V	V	*	V	*	V	V
Lin Kun- Rong	70 - 75 years old	Male	Management, construction, building	V	V	V	V	V	*	V	*	V	V
Chu, Lung- Tsung	60 - 69 years old	Male	Finance	V	V	V	V	V	*	*	V	V	V
Xiao Sheng- Xian	60 - 69 years old	Male	Accounting, law	V	V	V	V	V	*	*	V	V	V
Wu Chun- Lai	60 - 69 years old	Male	Public relation, construction, building	V	V	V	V	V	*	V	*	V	V
Lorraine Yao	40 - 50 years old	Female	Finance, accounting	V	V	V	V	V	*	*	V	V	V

- \* refers to experiences in other industries
- (II) Independence of the board of directors: note number and proportion of independent directors, independence of the board, circumstances set in Article 26-3, paragraph 3 and 4 of the Securities and Exchange Act (detailing spouse or a blood relative within the second degree of kinship among directors, and supervisors).
  - 1. The Board of Directors has 6 directors and 3 independent directors, the latter account for 33% of the board.
  - 2. The directors and independent directors have no circumstances set in Article 26-3, paragraph 3 and 4 of the Securities and Exchange Act existing among the directors and independent directors.
  - 3. The independent directors have none the following circumstances in two years before taking their office:
    - (1) An employee of the company or any of its affiliates.
    - (2) A director or supervisor of the company or any of its affiliates.
    - (3) A natural-person shareholder who holds shares, together with those held by the person's spouse, minor children, or held by the person under others' names, in an aggregate of 1% or more of the total number of issued shares of the company or ranking in the top 10 in holdings.
    - (4) A spouse, relative within the second degree of kinship, or lineal relative within the third degree of kinship, of a managerial officer under subparagraph 1 or any of the persons in the preceding two subparagraphs.
    - (5) A director, supervisor, or employee of a corporate shareholder that directly holds 5% or more of

- the total number of issued shares of the company, or that ranks among the top five in shareholdings, or that designates its representative to serve as a director or supervisor of the company under Article 27, paragraph 1 or 2 of the Company Act.
- (6) If a majority of the company's director seats or voting shares and those of any other company are controlled by the same person: a director, supervisor, or employee of that other company.
- (7) If the chairperson, general manager, or person holding an equivalent position of the company and a person in any of those positions at another company or institution are the same person or are spouses: a director (or governor), supervisor, or employee of that other company or institution.
- (8) A director, supervisor, officer, or shareholder holding 5% or more of the shares, of a specified company or institution that has a financial or business relationship with the company.
- (9) A professional individual who, or an owner, partner, director, supervisor, or officer of a sole proprietorship, partnership, company, or institution that, provides auditing services to the company or any affiliate of the company, or that provides commercial, legal, financial, accounting or related services to the company or any affiliate of the company for which the provider in the past 2 years has received cumulative compensation exceeding NT\$500,000, or a spouse thereof. provided, this restriction does not apply to a member of the remuneration committee, public tender offer review committee, or special committee for merger/consolidation and acquisition, who exercises powers pursuant to the Act or to the Business Mergers and Acquisitions Act or related laws or regulations.
- Note 1: Professional qualifications and experience: note professional qualifications and experience of individual directors and supervisors; those being member of the audit committee and have accounting or financial expertise, note their accounting or financial background and work experience; note there is no circumstances set in Article 30 of the Company Act in existence.
- Note 2: Independent directors shall note their compliance with independence, including but not limited to: circumstance of he/she and his/her spouse, or relatives within the second degree of kinship being directors, supervisors or employees of FRG or its affiliated companies; shares and portion of shares hold by he/she and his/her spouse, or relatives (or in name of others); being directors, supervisors, or employees of companies having specific relationship with FRG (see Article 3, paragraph 1, subparagraph 5 ~ 8 of the Regulations Governing Appointment of Independent Directors and Compliance Matters for Public Companies Establishment of Independent Directors and Matters to be Complied with in Public Offering Companies); the amount of remuneration received for providing business, legal, financial, accounting and other services to FRG or its affiliates in the last two years.
- Note 3: Mr. Hsu Zhen-Xin was dismissed from the post of representative of corporate director, Hallmark Co., Ltd., and reappointed as the representative of corporate director, Quanxinfeng Ltd. on June 8, 2022.
- Note 4. Mr. Chu, Lung-Tsung was appointed as Representative of Corporate Director, Ascend Gear International Inc since June 8, 2022.
- Note 5: Mr. He Min-Chuan was dismissed from the post of director on June 8, 2022.
- Note 6: Mr. Chen Zhu-Sheng was dismissed from the post of independent director on June 8, 2022.
- Note 7: Ms. Lorraine Yao was appointed as an independent director on June 8, 2022.

#### (II)Information on Presidents, Vice Presidents, Assistant Managers, and the chief of various departments and branches:

Book closure: April 11, 2023

Title (Note 1)	Nationality	Name	Gender	Date Elected	Shareho	lding	Shares Held l Underage	by Spouse and Children	Shares H	eld by Proxy	Main Career (Academic) Achievements	Current Concurrent Positions in Other	Managerial Officers Who are Spouse Within Second-Degree of Kinship t Each Other			
	·				Number of Shares	Shareholding Percentage	Number of Shares	Shareholding Percentage	Number of Shares	Shareholding Percentage	(Note 2)	Companies	Title	Name	Relation	(Note 3)
President	Republic of China	Hsu Zhen-Ji	Male	June 8, 2022	3,478,296	1.03%	0	0%	0	0%	Department of Chemical Engineering, Tamkang University International Business, National Taiwan University President of Formosan Rubber Group Inc.	Chairperson of Ruifu Development Co., Ltd.	Director and Special Assistant	Hsu Zhen- Xin	Brother	None
Director and Special Assistant	Republic of China	Hsu Zhen- Xin	Male	July 4, 2014	2,810,912	0.83%	0	0%	0	0%	School of Law, Fu Jen Catholic University Chairperson of Hallmark Int'l Co., Ltd. Chairperson of Quanxinfeng Co., Ltd.	Chairperson of Ruifu Investment Co., Ltd., Hallmark Int'l Co., Ltd., Quanxinfeng Co., Ltd.	President	Hsu Zhen-Ji	Brother	None
Assistant managerial officer	Republic of China	Hsiao Zheng- Zhong	Male	January 1, 1998	10,418	0.00%	0	0%	0	0%	Lunghwa University of Science and Technology Manager of Production Development of Formosan Rubber Group Inc.	Supervisor of Banjian Development Co., Ltd.	None	None	None	None
Assistant managerial officer	Republic of China	Huang Hui Xian	Female	March 1, 2010	1,620	0.00%	0	0%	0	0%	Vanung University EMBA National Tsing Hua University Manager of the Warehouse Department Formosan Rubber Group Inc.	None	None	None	None	None
Head of Management and Construction Department	Republic of China	Cheng Sheng Yuan	Male	July 1, 2022	0	0.00%	0	0%	0	0%	Master, Institute of Political Science, National Chengchi University Assistant Vice President, Construction Department; Formosan Rubber Group	None	None	None	None	None
Chief financial officer	Republic of China	Lin Shi-Zhe (Note 4)	Male	July 1, 2007	Not applicable	0%	Not applicable	0%	Not applicable	0%	Master, National Taiwan University President of East Asia Trusted Co., Ltd. Manager of the Management Department of Formosan Rubber Group Inc.	None	None	None	None	None
Chief financial officer	Republic of China	Bao Shi- Rong	Male	2022.07.01	6,000	0.00%	0	0%	0	0%	Department of Accounting, National Taipei University Assistant Vice President of Finance, Formosan Rubber Group	None	None	None	None	None
Head of Accounting and Head of Corporate Governance	Republic of China	Shi Ming-De	Male	February 1, 2010	0	0.00%	0	0%	0	0%	National Taipei University Chief of KPMG Taiwan	None	None	None	None	None
Internal Audit Officer	Republic of China	Ou, Chia- Bao	Male	January 1, 2021	61,923	0.02%	0	0	0	0%	Aletheia University Deputy Manager, Taipei Branch, Citibank	Ban Chien Development Co., Ltd. Internal Audit Officer	None	None	None	None

Note 1: It shall include information on president, Vice Presidents, Assistant managerial officers, all departments and branch regardless of the title, and any position equivalent to general manager, vice general manager or associate manager

Note 2: Experience related to the current position. If the person has worked for the Company's CPA firm or affiliates in the aforementioned period, please describe the titles and responsibilities.

Note 3: Regarding the general manager or the person with the equivalent position (the top managerial officer) being the same person, spouse or a blood relative within the first degree of kinship: explain the reasons, rationality, necessity and countermeasures (e.g. add more independent directors and more than half of the directors are not concurrently employees or managerial officers): no such situation.

Note 4: Mr. Lin Shi-Zhe resigned on July 1, 2022.

III.Remuneration of Directors (Including Independent Directors), Presidents and Vice Presidents
(1-1) Remuneration of directors (including independent directors) (name and payment method of individual directors) Unit: NTD

					Remunerat	ion to Directors	S			The sum	of A, B, C			Remuner	ation as Cor	npany empl	oyee				items A, B,	
		Remuneration	n (A) (Note 2)	Pensi	on (B)		nuneration (C) te 3)		ices rendered Note 4)	and D as a of net inc			uses, special etc. (E) (Note	Pensi	on (F)	Emplo	yee remune	ration (G) (	ĺ	percentag income aft	and G and e to the net er tax (Note 0)	Remuneration from
Title	Name	The Company	All companies included in the financial reports (Note	The Company	All companies included in the financial	The Company	All companies included in the financial reports (Note	The Company	All companies included in the financial	The Company	All companies included in the financial	The Company	All companies included in the financial	The Company	All companies included in the financial		ompany	financia (No	ed in the d reports te 7)	The Company	All companies included in the financial	investees other than subsidiaries (Note 11)
			7)		reports (Note 7)		7)		reports (Note 7)		reports (Note 7)		reports (Note 7)		reports (Note 7)	Cash amount	Stock amount	Cash amount	Stock amount		reports (Note 7)	
Chairperson	Hsu Zhen-Tsai	11,631,900	11,631,900	0	0	2,114,000	2,114,000	108,000	108,000	1.95%	1.95%	0	0	0	0	0	0	0	0	13,853,900 1.95%	13,853,900 1.95%	0
Director and President	Hsu Zhen-Ji	675,000	675,000	0	0	1,268,400	1,268,400	120,000	120,000	0.29%	0.29%	6,898,375	6,898,375	0	0	422,000	0	422,000	0	9,383,775 1.32%	9,383,775 1.32%	0
	Hallmark Int'l Co., Ltd. (Note 2)	0	0	0	0	549,061	549,061	0	0	0.08%	0.08%	0	0	0	0	0	0	0	0	549,061 0.08%	549,061 0.08%	0
Director and Special Assistant	Quanxinfeng Co., Ltd. (Note 3)	0	0	0	0	719,339	719,339	0	0	0.10%	0.10%	0	0	0	0	0	0	0	0	719,339 0.10%	719,339 0.10%	0
	Juristic-person representative: Hsu Zhen-Xin	675,000	675,000	0	0	0	0	120,000	120,000	0.11%	0.11%	6,604,898	6,604,898	0	0	422,000	0	422,000	0	7,821,898 1.10%	7,821,898 1.10%	0
Director	Ruifu Construction Co., Ltd.	0	0	0	0	845,600	845,600	0	0	0.12%	0.12%	0	0	0	0	0	0	0	0	845,600 0.12%	845,600 0.12%	0
	Juristic-person representative: Hsu Wei-Zhi	675,000	675,000	0	0	0	0	120,000	120,000	0.11%	0.11%	0	0	0	0	0	0	0	0	795,000 0.11%	795,000 0.11%	0

Director	Hohe Construction Co., Ltd.	0	0	0	0	845,600	845,600	0	0	0.12%	0.12%	0	0	0	0	0	0	0	0	845,600 0.12%	845,600 0.12%	0
	Juristic-person representative: Lin Kun-Rong	675,000	675,000	0	0	0	0	120,000	120,000	0.11%	0.11%	0	0	0	0	0	0	0	0	795,000 0.11%	795,000 0.11%	0
Director	He Min-Chuan (Note 4)	173,000	553,000	0	0	366,041	366,041	36,000	36,000	0.08%	0.13%	0	0	0	0	0	0	0	0	575,041 0.08%	955,041 0.13%	0
	Ascend Gear International Inc. (Note 5)	0	0	0	0	479,559	479,559	0	0	0.07%	0.07%	0	0	0	0	0	0	0	0	479,559 0.07%	479,559 0.07%	0
Director	Juristic-person representative: Chu, Lung- Tsung	378,000	378,000	0	0	0	0	84,000	84,000	0.06%	0.06%	0	0	0	0	0	0	0	0	462,000 0.06%	462,000 0.06%	0
Independe nt director	Xiao Sheng- Xian	675,000	675,000	0	0	422,800	422,800	120,000	120,000	0.17%	0.17%	0	0	0	0	0	0	0	0	1,217,800 0.17%	1,217,800 0.17%	0
Independe nt director	Wu Chun-Lai	675,000	675,000	0	0	422,800	422,800	120,000	120,000	0.17%	0.17%	0	0	0	0	0	0	0	0	1,217,800 0.17%	1,217,800 0.17%	0
Independe nt director	Chen Zhu- Sheng (Note 6)	173,000	173,000	0	0	183,020	183,020	36,000	36,000	0.06%	0.06%	0	0	0	0	0	0	0	0	392,020 0.06%	392,020 0.06%	0
Independe nt director	Lorraine Yao (Note 7)	378,000	378,000	0	0	239,780	239,780	84,000	84,000	0.10%	0.10%	0		0	0		0	0	0	701,780 0.10%		0

<sup>1.</sup> Note the policy, system, standard and structure of remuneration to independent directors; note association between remuneration and responsibilities, risks, time spent, and other factors: the Board of Directors is authorized to determine the remuneration of directors and independent directors on the basis of their participation and contribution value to the operation of the company and norms accepted by industries in Taiwan and foreign countries.

2. Remuneration to services rendered by directors for companies contained in the financial statements in the most recent year (e.g. non-employee consultant of the parent company, companies contained in the financial statements, and investees) other than those disclosed in the said table: None

Note 1: (1) Salary of the chairman's driver: NT\$705,150; security guards: NT\$610,354. (2) Salary of the general manager's driver: NT\$723,150. Note 2: Hallmark Int'l Co., Ltd. was dismissed on June 8, 2022.

Note 3: Quanxinfeng Co., Ltd. was dismissed on June 8, 2022.

Note 4: Mr. He Min-Chuan was dismissed from the post of director on June 8, 2022.

Note 5: Ascend Gear International Inc. was elected for the first time on June 8, 2022.

Note 6: Mr. Chen Zhu-Sheng was dismissed on June 8, 2022. Note 7: Ms. Lorraine Yao was appointed for the first time on June 8, 2022.

#### Remuneration bracket table

Remunerations to individual directors in respective brackets along the remuneration scale	Name of director								
	Total remune	ration (A+B+C+D)	Total remuneration (A	L+B+C+D+E+F+G)					
	The Company (Note 8)	All companies included in the financial reports (Note 9) H	The Company (Note 8)	All companies included in the financial reports (Note 9) I					
Below NT\$1,000,000	7 Hsu Zhen-Xin, Hsu Wei-Zhi, Lin Kun-Rong, He Min-Chuan, Chu, Lung-Tsung, Chen Zhu-Sheng, Lorraine Yao,	7 Hsu Zhen-Xin, Hsu Wei-Zhi, Lin Kun-Rong, He Min-Chuan, Chu, Lung-Tsung, Chen Zhu-Sheng, Lorraine Yao	6 Hsu Wei-Zhi, Lin Kun-Rong, He Min- Chuan, Chu, Lung-Tsung, Chen Zhu-Sheng, Lorraine Yao,	6 Hsu Wei-Zhi, Lin Kun-Rong, He Min- Chuan, Chu, Lung-Tsung, Chen Zhu-Sheng, Lorraine Yao,					
NT\$1,000,000 (inclusive) - NT\$2,000,000 (exclusive)	2 Hsiao Sheng-Hsien, Wu Chun-Lai	2 Hsiao Sheng-Hsien, Wu Chun-Lai	2 Hsiao Sheng-Hsien, Wu Chun-Lai	2 Hsiao Sheng-Hsien, Wu Chun-Lai					
NT\$2,000,000 (inclusive) - NT\$3,500,000 (exclusive)	1 Hsu Zhen-Ji	1 Hsu Zhen-Ji							
NT\$3,500,000 (inclusive) - NT\$5,000,000 (exclusive)									
NT\$5,000,000 (inclusive) - NT\$10,000,000 (exclusive)			2 Hsu Zhen-Ji, Hsu Zhen-Xin	2 Hsu Zhen-Ji, Hsu Zhen-Xin					
NT\$10,000,000 (inclusive) - NT\$15,000,000 (exclusive)	1 Hsu Zhen-Tsai	1 Hsu Zhen-Tsai	1 Hsu Zhen-Tsai	1 Hsu Zhen-Tsai					
NT\$15,000,000 (inclusive) - NT\$30,000,000 (exclusive)									
NT\$30,000,000 (inclusive) - NT\$50,000,000 (exclusive)									
NT\$50,000,000 (inclusive) - NT\$100,000,000 (exclusive)									
Above NT\$100,000,000									
Total	11	11	11	11					

- Note 1: Directors' names are presented separately (for juristic-person shareholders, the name of the juristic-person shareholder and its representatives are stated separately), whereas the amount of benefits and allowances are presented in aggregate sums. Any directors who co-headed the President or Vice President positions are disclosed in this table and in Table (3-1) or (3-2) below.
- Note 2: Refers to director's remuneration in the last year (including salaries, allowances, severance pay, various bonuses and incentives, etc.)
- Note 3: Represents the amount of directors' remuneration that the Board has proposed as part of the latest earnings appropriation.
- Note 4: Refers to remuneration to directors for services rendered (including travel, special allowances, various subsidies, accommodation, corporate vehicle and other in-kind benefits). Where housing, cars, vehicles, or personal allowances were granted, the nature and cost of assets, the rental rates (calculated based on actual or fair value), cost of petrol and other subsidies are also disclosed. Where personal drivers were allocated, please make a footnote disclosure explaining the amount of salaries made to drivers, but do not count them as part of the remuneration paid to the above benefits.
- Note 5: Refers to any salaries, allowances, severance pay, bonuses, incentives, travel allowances, special allowances, subsidies, accommodation, vehicles and in-kind benefits that the director received in the last year for assuming the role of a company employee (such as President, Vice President, managerial officer or other employee). Where housing, cars, vehicles, or personal allowances were granted, the nature and cost of assets, the rental rates (calculated based on actual or fair value), cost of petrol and other subsidies are also disclosed. Where personal drivers were allocated, please make a footnote disclosure explaining the amount of salaries made to drivers, but do not count them as part of the remuneration paid to the above benefits. Part of the salary expense was recognized according to IFRS2 "Share-based Payment." Amounts including employee stock options, restricted employee shares and subscription to cash issues are treated as remuneration.
- Note 6: Refers to any remuneration that the director has received (in cash or in shares) in the last year for assuming the role of an employee (such as President, Vice President, managerial officer or other employees). The amount of employee remuneration proposed by the Board of Directors in the last year has been disclosed (where the amount could not be estimated, the actual amount paid in the last year was presented instead). Table 1-3 has also been completed for reference.
- Note 7: The disclosure includes all companies covered by the consolidated financial statements (including the Company), and represents total amount of remuneration paid by all companies above to the Company's directors.
- Note 8: The amount of remuneration paid by the Company to each director has been disclosed in ranges.
- Note 9: The details represent the range of remuneration paid by the consolidated entity (including the Company) to each director.
- Note 10: Net income refers to the amount of profit shown in the latest financial reports of the consolidated/standalone entity; If International Financial Reporting Standards ("IFRS") has been adopted, Net Income is the after-tax profit in the consolidated financial statement in the most recent years.
- Note 11: a. This field represents all forms of remuneration that directors received from the Company's invested businesses other than subsidiaries.

- b. For directors who received remuneration from invested businesses other than subsidiaries, amounts received from these invested businesses have been added to column I of the remuneration brackets table. In which case, column I will be renamed "All investees".
- c. Remuneration refers to any returns, remuneration (including remuneration received as an employee, director and supervisor) and professional service fees which the director received for serving as directors, supervisors or managerial officers in invested businesses other than subsidiaries.

The basis of remuneration disclosed above is different according to the basis of the Income Tax Act; hence the above table has been prepared solely for information disclosure, and not for tax purpose.

(2-1) Remuneration supervisors: NA as FRG has audit committee instead.

#### (3-1) Remuneration of General Manager and Deputy General Managers (name and payment method of individual directors) Unit: NTD

		Remuneration	n (A) (Note 2)			Bonuses, special allowances, etc. (C) (Note 3)  Employee remuneration (D) (Note 4)		allowances, etc. (C) (N				and D and po to the net inc	items A, B, C ercentage (%) come after tax ste 8)	Remuneration from the
	Name	The	All companies included in	The	All companies included in	The	All companies included in	The Co	mpany	All companie the financial		The	All companies included in	investees other than subsidiaries or parent company (Note 9)
		Company	the financial reports (Note 5)	Company	the financial reports (Note 5)	Company	the financial reports (Note 5)	Cash amount	Stock amount	Cash amount	Stock amount	Company	the financial reports (Note 5)	
President	Hsu Zhen-Ji	3,007,200	3,007,200	0	0	3,891,175	3,891,175	422,000	0	422,000	0	7,320,375 1.03%		0
Director and Special assistant	Hsu Zhen-Xin	3,007,200	3,007,200	0	0	3,597,698	3,597,698	422,000	0	422,000	0	7,026,898 0.99%		0

#### Remuneration bracket table

D C ( 4 D 11 4 177 D 11 4	Name of President and Vice Presidents							
Range of remunerations to the President and Vice Presidents	The Company (Note 6)	All companies included in the financial reports (Note 7) E						
Below NT\$1,000,000								
NT\$1,000,000 (inclusive) - NT\$2,000,000 (exclusive)								
NT\$2,000,000 (inclusive) - NT\$3,500,000 (exclusive)								
NT\$3,500,000 (inclusive) - NT\$5,000,000 (exclusive)								
NT\$5,000,000 (inclusive) - NT\$10,000,000 (exclusive)	2 Hsu Zhen-Ji, Hsu Zhen-Xin	2 Hsu Zhen-Ji, Hsu Zhen-Xin						
NT\$10,000,000 (inclusive) - NT\$15,000,000 (exclusive)								
NT\$15,000,000 (inclusive) - NT\$30,000,000 (exclusive)								
NT\$30,000,000 (inclusive) - NT\$50,000,000 (exclusive)								
NT\$50,000,000 (inclusive) - NT\$100,000,000 (exclusive)								
Above NT\$100,000,000								
Total	4	4						

- Note 1: The names of President and Vice Presidents are required to be presented separately; the amount of payments made can be presented in aggregate sums. Any directors who co-headed the President or Vice President positions are disclosed in this table and in Table (1-1) or (1-2) below.
- Note 2: Refers to salaries, allowances, and severance pay made to the President and Vice Presidents in the last year.
- Note 3: Refers to other compensations such as bonuses, incentives, travel allowances, special allowances, subsidies, accommodation, corporate vehicle or other in-kind benefits made to the President and Vice Presidents.

  Where housing, cars, vehicles, or personal allowances were granted, the nature and cost of assets, the rental rates (calculated based on actual or fair value), cost of petrol and other subsidies are also disclosed. Where personal drivers were allocated, please make a footnote disclosure explaining the amount of salaries made to drivers, but do not count them as part of the remuneration paid to the above benefits. Part of the salary expense was recognized according to IFRS2 "Share-based Payment." Amounts including employee stock options, restricted employee shares and subscription to cash issues are treated as remuneration.
- Note 4: Represents the amount of employee remuneration provided for the President and Vice Presidents (in cash or in shares), which the Board of Directors has proposed as part of the most recent earnings appropriation (where the amount could not be estimated, a calculation was made based on last year's payout ratio). Table 1-3 has been prepared in addition to the above details. Net income refers to the amount of profit shown in the latest financial reports of the consolidated/standalone entity. If International Financial Reporting Standards ("IFRS") has been adopted, Net Income is the after-tax profit in the consolidated financial statement in the most recent years.
- Note 5: The disclosure includes all companies covered by the consolidated financial statements (including the Company), and represents total amount of remuneration paid by all companies above to the Company's President and Vice Presidents.
- Note 6: The amount of remuneration made by the Company to its President and Vice Presidents has been disclosed separately in ranges.
- Note 7: The disclosure includes the sum of amounts paid by the consolidated entity (including the Company) to the Company's President and Vice Presidents; the names of President and Vice Presidents have been disclosed separately in ranges.
- Note 8: Net income refers to the amount of profit shown in the latest financial reports of the consolidated/standalone entity. If International Financial Reporting Standards ("IFRS") has been adopted, Net Income is the after-tax profit in the consolidated financial statement in the most recent years.
- Note 9: a. This field represents all forms of remuneration that the President and Vice Presidents received from the Company's invested businesses other than subsidiaries.
  - b. For President and Vice Presidents who receive remuneration from invested businesses other than subsidiaries, the amount of remuneration from these invested businesses have been added to column E of the remuneration brackets table. In which case, Column E will be renamed "All investees".
  - c. Remuneration refers to any returns, remuneration (including remunerations received as an employee, director and supervisor) and professional service fees which the Company's President and Vice Presidents received for serving as directors, supervisors, or managerial officers in invested businesses other than subsidiaries.

The basis of remuneration disclosed above is different according to the basis of the Income Tax Act; hence the above table has been prepared solely for information disclosure, and not for tax purpose.

- (4-1) Top 5 managers with the highest remuneration: Not applicable.
  - (I) Names of managerial officers who received employee remuneration

December 31, 2022

Title (Note 1)					200000000000000000000000000000000000000	
Director and Special Assistant  Assistant managerial officer  Cheng Sheng and Construction  Department  Chief financial officer (Note 5)  Head of Accounting and Head of Corporate  Shi Ming-De  Read of Accounting and Head of Corporate			Stock amount	Cash amount	Total	As a percentage of net income (%)
	Director and Special Assistant Assistant managerial officer Assistant managerial officer Head of Management and Construction Department Chief financial officer (Note 5)  Head of Accounting and Head of Corporate	Hsu Zhen-Xin Hsiao Zheng- Zhong Huang Hui Xian Cheng Sheng Yuan Bao Shi-Rong	0	NT\$3,384,560	NT\$3,384,560	0.48%

- Note 1: Names and titles have been disclosed separately, whereas the amount of remuneration has been disclosed in aggregate.
- Note 2: Represents the amount of employee remuneration provided for the managerial officers (in cash or in shares), which the Board of Directors has proposed as part of the most recent earnings appropriation (where the amount could not be estimated, a calculation was made based on last year's payout ratio). Net income refers to the amount of profit shown in the latest financial reports of the consolidated/standalone entity. If International Financial Reporting Standards ("IFRS") has been adopted, Net Income is the after-tax profit in the consolidated financial statement in the most recent years.

Note 3: Pursuant to FSC Letter No. Tai-Tsai-Cheng-3-0920001301 dated March 27, 2003; the role of managerial officer covers the following positions:

- (1) President or other equivalent position.
- (2) Vice President or other equivalent position.
- (3) Assistant managerial officer or other equivalent position.
- (4) Chief of Finance Department
- (5) Chief of Accounting Department
- (6) Others with the right to manage affairs and sign for the Company
- Note 4: Directors, President and Vice Presidents who receive employee remuneration (in cash or in shares) shall have details disclosed in this table in addition to Table 1-2.
- Note 5: Mr. Lin Shi-Zhe resigned on July 1, 2022. and Mr. Bao Shi-Rong was appointed on July 1, 2022. Mr. Cheng Sheng Yuan was appointed on July 1, 2022 for the first time.
  - (II) Compare and explain share of remuneration to directors, supervisors, general managerial officers and deputy general managerial officers by the company and all companies in the consolidated financial statements in last two years versus net income after tax indicated in parent company only financial statements; and explain the remuneration policy, criteria and portfolio, procedures for determining remuneration, and correlation with operating performance and future risks.

Name	Percentage of to	tal remuneration to net income	Percentage of total remuneration to net				
	a	fter tax in 2022	income after tax in 2021				
	The Company	Al companies in consolidated	The Company	Al companies in			
		reports		consolidated reports			
Director	5.72%	5.77%	5.11%	5.18%			
President and Associate	2.02%	2.02%	1.87%	1.87%			
Vice President							

- (1) The Board of Directors is authorized to determine the fixed remuneration of directors on the basis of their participation and contribution value to the operation of the company and norms accepted by industries in Taiwan and foreign countries.
- (2) The salary structures of Presidents and Vice Presidents are basic salary, job allowance, food allowance and bonuses are distributed based on the annual operating performance.

**IV. Implementation of Corporate Governance**(I) Functionality of the Board of Directors

The Board of Directors held 12 meetings (A) in the period from January 1, 2022 to March 15, 2023; see below for their attendance:

Title	Name (Note 1)	Actual Attendance B	Proxy Attendance	Percentage of actual (proxy) attendance (%) [B/A] (Note	Remarks
Chairperson	Hsu Zhen-Tsai	11	0	91.66%	
Director	Hsu Zhen-Ji	12	0	100%	
Director	Hallmark Int'l Co., Ltd. Representative: Hsu Zhen-Xin	3	0	100%	The corporate director, Hallmark Co., Ltd. was dismissed in the re- election on June 8, 2022. The expected attendances during the office were three.
Director	Quanxinfeng Co., Ltd. Representative: Hsu Zhen-Xin	8	1	88.89%	The corporate director, Quanxinfeng Ltd. was elected on June 8, 2022, and Mr. Hsu Zhen-Xin was appointed as the representative. Since the date when being elected up to March 15, 2023, the expected attendances during the office were nine.
Director	Ruifu Construction Co., Ltd. Representative: Hsu Zhen-Ji	12	0	100%	
Director	Hohe Construction Co., Ltd. Representative: Lin Kun-Rong	12	0	100%	
Director	He Min-Chuan	3	0	100%	Mr. He Min-Chuan was dismissed from the post of director on June 8, 2022. The expected attendances during the office were three.
Director	Ascend Gear International Inc. Representative: Chu, Lung-Tsung	9	0	100%	The corporate director, Ascend Gear International Inc. was elected on June 8, 2022, and Mr. Hsu Zhen-Xin was appointed as the representative. Since the date when being elected up to March 15, 2023, the expected attendances during the office were nine.
Independent director	Xiao Sheng-Xian	11	0	91.66%	
Independent director	Chen Zhu-Sheng	3	0	100%	Mr. Chen Zhu-Sheng was dismissed in the re- election on June 8, 2022. The expected attendances during the office were three.
Independent director	Wu Chun-Lai	12	0	100%	
Independent director	Lorraine Yao	9	0	100%	Ms. Lorraine Yao was elected as an independent director on June 8, 2022. Since the date when being elected up to March 15, 2023, the expected attendances during the office were nine.

Other information required:

- For Board of Directors meetings that meet any of the following descriptions, state the date, session, the discussed agenda, independent directors' opinions and how the company has responded to such opinions:
- Matters listed in Article 14-3 of the Securities and Exchange Act:
  - The 25th meeting of the 20th Board of Directors of the Company on January 25, 2022:Changes to endorsements/guarantees for the investment project of 950 Market Street, San Francisco.

Content:

The 22nd meeting of the 19th board of directors in August 2018 and the 2nd meeting of the 20th board of directors in July 2019 has passed the "joint loan to the project of 950 Market Street, San Francisco" and amount of endorsements/guarantees; to make the loan operation easier, 950 Property LLC., 950 Hotel Property LLC., 950 Retail Property LLC are proposed to get a short term loan of USD217 million from CTBC Bank (NY branch) to reimburse the existing financing program and pay back the short term loan with a new financing program by the CTBC Bank. The total amount of endorsement/ guarantees by FRG for the said pending units loans and short-term loans shall be limited to 11.23% of USD217 million (approximately USD 24.37 million). The case was submitted to the Audit Committee for review. The motion was passed without objections after the chair consulted with all attending directors and the independent directors expressed no other opinions.

The 26th meeting of the 20th Board on March 18, 2022:Lift the non-compete restriction on newly appointed directors and their representatives.

In order to make the best of the expertise and relevant experience of the directors of FRG, the shareholders' meeting is proposed to lift the non-compete restriction on newly appointed directors in 2022 and their representatives in accordance with Article 209 of the Company Act. Chairman Hsu Zhen-Tsai, director Hsu Zhen-Ji, representative of Quanxinfeng Co., Ltd., director Hsu Zhen-Xin, representative of Ruifu Construction Co., Ltd., director Hsu Wei-zhi, representative of Hohe Construction Co., Ltd., Director Lin Kun-Rong, independent director Xiao Shengxian had disassociated from discussion and voting due to personal stakes as required by law. The chairman disassociated from discussion and voting due to personal stakes and appointed independent director Wu Chunlai to chair the case. The directors mentioned above recused themselves and therefore did not engage in the discussion and voting due to conflict of interests, the remaining attending directors passed the motion without any dissenting opinion.

The 26th meeting of the 20th Board of Directors on March 18, 2022:Professional fees of the attesting CPAs.

Content:

The Company's current appointed CPAs of Baker Tilly Clock & Co. The renewed appointment contract with Baker Tilly Clock & Co; the case has been discussed and approved by the Audit Committee on March 18. The motion was passed without objections after the chair consulted with all attending directors and the independent directors expressed no other opinions.

- The 26th meeting of the 20th Board of Directors on March 18, 2022:Revise some provisions of the "Procedures for the Acquisition or Disposal of Assets". Revise some provisions of the "Procedures for the Acquisition or Disposal of Assets" in accordance with the TZSY-1110002112 Contents: announcement by TWSE on February 7, 2022. the case has been discussed and approved by the Audit Committee. The motion was passed without objections after the chair consulted with all attending directors and the independent directors expressed no other opinions.
- Motion of the appointment of the Company's 1st special board meeting by the 21st Board of Directors to appoint the members of the 5th Remuneration Committee on June 14, 2022.

Description:

The term of office of the fourth Remuneration Committee expired on June 8, 2022. It was intended to appoint the members of the 5th Remuneration Committee:the three independent directors, namely Mr. Hsiao Sheng-Hsien, Mr. Wu Chun-Lai, and Ms. Lorraine Yao. The three independent directors, namely Mr. Hsiao Sheng-Hsien, Mr. Wu Chun-Lai, and Ms. Lorraine Yao, recused themselves from the discussion and voting of the proposal due to the conflict of interests. The directors mentioned above recused themselves and therefore did not engage in the discussion and voting due to conflict of interests, the remaining attending directors passed the motion without any dissenting opinion.

The 1st board meeting by the 21st Board of Directors on July 1, 2022:Proposal for repurchase the treasury shares for the 25th time. The Company has planned to enforce the 25th repurchase of the Company's outstanding shares in compliance with the regulations Content:

stipulated in Article 28-2 paragraph 1 subparagraph 3. The motion was passed without objections after the chair consulted with all

attending directors and the independent directors expressed no other opinions.

The 1st board meeting by the 21st Board of Directors on July 1 2022:Proposal of contracting new warehouse construction in Zone A, Longtan Smart Park. and the appointment of the architect.

The Company intended to furnish all documents of construction permit application by mid-July, and the construction planning and design was intended to be commissioned to Hsu Wei-Chi Architecture Firm; however, Hsu Wei-Chi Architect is a director of the Company, and thus this was a transaction with a related party. Director, Hsu Wei-Chi, recused himself and therefore did not engage in the discussion and voting due to conflict of interests, the remaining attending directors passed the motion without any dissenting opinion.

The 1st board meeting by the 21st Board of Directors on July 1, 2022: Proposal to adjust the Company's organization and posts of senior management (remuneration included)

Description:

(1) It was intended to add the "Chief Strategy Officer" under the chairman, to take charge of the Company's long-term development and strategic planning; currently the post is concurrently served by the Chairman, Hsu Zhen-Tsai.

The total remunerations of the chairman concurrent CSO, president, and special assistant to chairman were submitted to the Remuneration Committee for deliberation.

- (2) Due to his outperformance, Hsiao Zheng-Zhong, Manager of Production Division was promoted to Associate Vice President; Huang Hui Xian was promoted to Associate Vice President for her outstanding performance, and appointed as the spokesperson of the Company, concurrently serving as head of the Logistic Center to comprehensively manage the business related to the Management Department, Construction Department, and Logistic Center.
- (3) Assistant Vice President of Construction Department, Cheng Sheng Yuan, was promoted to the Vice Manager and Head of Management Department, concurrent finance officer due to his efforts to implement various collaborative development projects with fruitful results; he also concurrently serves as the Head of Construction Department and the Deputy Spokesperson to comprehensively manage the affairs of Management Department and Construction Department.
- (4) Lin Shi-Zhe, Manager of Management Department and the Spokesperson was going to study abroad and thus was reappointed as the Senior Specialist of Management Department, and dismissed from the posts of officer and spokesperson of the Company, and assist the Vice Manager of Management Department for business execution.

Resolution:

Except that Bao Shi-Rong was reappointed as the finance officer, and Lin Shi-Zhe was intended to be appointed as Adviser, Chairman, Hsu Zhen-Tsai, President, Hsu, Zhen-Ji, Directors Hsu, Zhen-Zhong, Hsiao Zheng-Zhong, Huang Hui Xian, Cheng Sheng Yuan, Bao Shi-Rong and Lin Shi-Zhe recused themselves, and Director, Hsu Wei-Chi served as an acting chair; all other directors approved the proposal as proposed without dissent.

The 4th board meeting by the 21st Board of Directors on October 21, 2022: Proposal where the subsidiary, FRG US Corp. intended to increase the capital of Trimosa holdings LLC.

To replenish working capital and repay the mortgage loan of finished houses, 950 was intended to increase the capital for USD30 million, and the Company shall increase about USD3.4 million at the shareholding proportion, 11.23%. The Company intended to raise the Description: authorized limit of FRG US for investing Triomsa to USD18.4 million, and increase capital USD3.4 million to FRG US for it to increase Triomsa's capital, for Triomsa to increase 950's capital. The proposal was deferred to the next meeting upon the resolution of all directors as the information was insufficient and retained by the Audit Committee.

10. The 4th board meeting by the 21st Board of Directors on October 21, 2022:FRG loaned to subsidiary FRG US Corp.

Description: The Company bought two units of SERIF, car parks, and two set of storage cabinets, and leased such to a subsidiary in the way of business dealing between shareholders for one year. The lease term was to be expired but the properties were still in need of lease; it was intended to replace the old lease with the new one. The proposal was deferred to the next meeting upon the resolution of all directors as it was retained by the Audit Committee.

11. The 4th board meeting by the 21st Board of Directors on October 21, 2022: Proposal to amend some provisions of the "Procedures for the Acquisition or Disposal of Assets".

To comply with the Company's operating procedures for investing in securities and increase the investment flexibility, it is proposed to Content increase the approval authority of the chairman. Pursuant to the Regulations Governing the Acquisition and Disposal of Assets by Public Companies, the amendments to the procedures for acquisition or disposal of assets, must be approved by the Audit Committee and the Board after deliberation, and submitted it to the regular shareholders' meeting for discussion. The motion was passed without objections after the chair consulted with all attending directors and the independent directors expressed no other opinions.

12. The 4th board meeting by the 21st Board of Directors on October 21, 2022: Proposal of new warehouse construction in Zone A, Longtan Smart Park. The planning of the warehouse in Zone A of Longtan Smart Park intended to apply to Taipei Customs for the establishment of a logistics center. Since the new construction exceeds NT\$500 million, it must be approved by the Audit Committee and the Board pursuant to the Content: Company's procedures for acquisition or disposal of assets, and the public announcements and report shall be made. The motion was passed without objections after the chair consulted with all attending directors and the independent directors expressed no other opinions

13. The 5th meeting of the 21st Board of Directors on November 8, 2022:Proposal to evaluate the independence of the attesting CPAs. Content:

To cope with the operation and evaluation of corporate governance of public companies, under the composition and responsibilities of the board of directors - "regular assessment of the attesting CPAs' independence" was conducted to gradually strengthen the operation of corporate governance. Attached with proposal please find the 2022 Statement of Independence from Baker Tilly Clock & Co Clock & Co. The motion was passed without objections after the chair consulted with all attending directors and the independent directors expressed no other opinions.

14. The 5th meeting of the 21st Board of Directors on November 8, 2022::FRG intends to increase the capital of the subsidiary FRG US Corp. The Company planned to increase the capital of its subsidiary, FRG US Corp. based on the two capital needs of FRG US Corp.:the Content: repayment of the Company's shareholders' loans, and the capital increase notice issued by Trimosa holdings LLC to FRG US Corp. The motion was passed without objections after the chair consulted with all attending directors and the independent directors expressed no other opinions.

15. The 5th board meeting by the 21st Board of Directors on November 8, 2022:Proposal where the subsidiary, FRG US Corp. intended to increase the capital of Trimosa holdings LLC. and increase the limit of investment.

the subsidiary, FRG US Corp. intended to increase the capital of Trimosa holdings LLC. and increase the limit of investment. The motion Content: was passed without objections after the chair consulted with all attending directors and the independent directors expressed no other

16. The 5th board meeting by the 21st Board of Directors on November 8, 2022:Proposal of contracting new warehouse construction in Zone A, Longtan Smart Park

the tender winner of the new construction project is Ying-Cheng Construction, whose person in charge is Lin Kun-Rong, a director of the Content Company, so this project was a related person transaction. Director, Lin Kun-Rong, recused himself and therefore did not engage in the discussion and voting due to conflict of interests, the remaining attending directors passed the motion without any dissenting opinion.

17. The 6th board meeting by the 21st Board of Directors on December 23, 2022: Discussion of proposal to donate the Formosan Rubber Charity Foundation. The Formosan Rubber Charity Foundation funded by FRG has been supporting students in poorer economic conditions; FRG was to Content: donate NT\$7.5 million again this year (2022) to practice the vision of FRG. Three directors, Hsu Zhen-Ji, Hsu Zhen-Xin, and Hsu Zhen-Tsai recused themselves from discussion and voting as they were related parties; other attending directors unanimously have approved the motion without any dissenting opinions.

18. The 6th board meeting by the 21st Board of Directors on December 23, 2022: Proposal to increase the investment limit to the subsidiary, FRG US Corp., and increase its capital.

To repay the loan of 950 Property LLC for lowering the burden of interest, the Company intended to increase the capital the subsidiary, Content: FRG US Corp. and increase the investment limit to Trimosa holdings LLC. The motion was passed without objections after the chair consulted with all attending directors and the independent directors expressed no other opinions.

19. The 6th board meeting by the 21st Board of Directors on December 23, 2022:Proposal where FRG US Corp. intended to increase the limit of investment to Trimosa holdings LLC. and increase the capita.

the subsidiary, FRG US intended to increase the capital of Trimosa holdings LLC. and increase the limit of investment. The motion was Content: passed without objections after the chair consulted with all attending directors and the independent directors expressed no other opinions.

20. The 8th board meeting by the 21st Board of Directors on March 15, 2023: Proposal to decrease the capital in cash. Content:

To improve the shareholders' equity and earnings per share, it was proposed to decrease capital in cash. The capital decrease ratio was 10%, and shareholders would be refunded with NT\$1 per share. After the proposal was approved by the shareholders' meeting and submitted to the competent authority for approval, the chairman was authorized to determine the base date of capital decrease and other related matters. The motion was passed without objections after the chair consulted with all attending directors and the independent directors expressed no other opinions.

21. The 8th board meeting by the 21st Board of Directors on March 15, 2023:Professional fees of the attesting CPAs. Content:

The Company's current appointed CPAs of Baker Tilly Clock & Co. The renewed appointment contract with Baker Tilly Clock & Co; the case has been discussed and approved by the Audit Committee on March 15. The motion was passed without objections after the chair consulted with all attending directors and the independent directors expressed no other opinions.

22. The 8th board meeting by the 21st Board of Directors on March 15, 2023:Proposal to adjust the endorsements/guarantees for the investment project of 950 Market Street, San Francisco Content:

Due to the high borrowing interest rate in the U.S., to reduce the burden and improve the financial structure, the shareholders repaid the existing house mortgage loan of USD 118 million in cash to 950 Project. Therefore, the amount of the borrowing that the Company had to make an endorsement/guarantee for the whole project so far was USD109 million. The motion was passed without objections after the chair consulted with all attending directors and the independent directors expressed no other opinions.

- (II) Any other documented objections or qualified opinions raised by independent directors against board resolutions in relation to matters other than those
  - The 4th board meeting by the 21st Board of Directors on October 21, 2022:Proposal where the subsidiary, FRG US Corp. intended to increase the capital of Trimosa holdings LLC.

To replenish working capital and repay the mortgage loan of finished houses, 950 was intended to increase the capital for USD30 million, Description: and the Company shall increase about USD3.4 million at the shareholding proportion, 11.23%. The Company intended to raise the authorized limit of FRG US for investing Triomsa to USD18.4 million, and increase capital USD3.4 million to FRG US for it to increase Triomsa's capital, for Triomsa to increase 950's capital. The proposal was deferred to the next meeting upon the resolution of all directors as the information was insufficient and retained by the Audit Committee.

The 4th board meeting by the 21st Board of Directors on October 21, 2022:FRG loaned to subsidiary FRG US Corp.

The Company bought two units of SERIF, car parks, and two set of storage cabinets, and leased such to a subsidiary in the way of business dealing between shareholders for one year. The lease term was to be expired but the properties were still in need of lease; it was intended to replace the old lease with the new one. The proposal was deferred to the next meeting upon the resolution of all directors as it was retained by the Audit Committee

II. For the implementation and state of directors' recusal for conflicts of interests, the directors' name, topic discussed, reasons for the required recusal, and participation in the voting process

The 26th meeting of the 20th Board on March 18, 2022:Lift the non-compete restriction on newly appointed directors and their representatives. In order to make the best of the expertise and relevant experience of the directors of FRG, the shareholders' meeting is proposed to lift the non-compete restriction on newly appointed directors in 2022 and their representatives in accordance with Article 209 of the Company Act Chairman Hsu Zhen-Tsai, director Hsu Zhen-Ji, representative of Quanxinfeng Co., Ltd., director Hsu Zhen-Xin, representative of Ruifu Construction Co., Ltd., director Hsu Wei-zhi, representative of Hohe Construction Co., Ltd., Director Lin Kun-Rong, independent director Xiao Shengxian had disassociated from discussion and voting due to personal stakes as required by law. The chairman disassociated from discussion and voting due to personal stakes and appointed independent director Wu Chunlai to chair the case. The directors mentioned above recused themselves and therefore did not engage in the discussion and voting due to conflict of interests, the remaining attending directors passed the motion without any dissenting opinion.

Six Directors, Hsu Zhen-TsaI.Hsu Zhen-Ji, Hsu Zhen-Xin, Lin Kun-Rong, Hsiao, Sheng-Hsien recused themselves and therefore did not engage in the discussion and voting due to conflict of interests, all other directors approved as it proposed.

The 1st special board meeting of the 21st Board on June 14, 2022:to appoint the members of the 5th Remuneration Committee.

The term of office of the fourth Remuneration Committee expired on June 8, 2022. It was intended to appoint the members of the 5th Remuneration Committee:the three independent directors, namely Mr. Hsiao Sheng-Hsien, Mr. Wu Chun-Lai, and Ms. Lorraine Yao. The three independent directors, namely Mr. Hsiao Sheng-Hsien, Mr. Wu Chun-Lai, and Ms. Lorraine Yao, recused themselves from the discussion and voting of the proposal due to the conflict of interests. The directors mentioned above recused themselves and therefore did not engage in the discussion and voting due to conflict of interests, the remaining attending directors passed the motion without any dissenting opinion.

The 1st board meeting by the 21st Board of Directors on July 1 2022:Proposal of contracting new warehouse construction in Zone A, Longtan Smart Park, and the appointment of the architect.

Description: The Company intended to furnish all documents of construction permit application by mid-July, and the construction planning and design was intended to be commissioned to Hsu Wei-Chi Architecture Firm; however, Hsu Wei-Chi Architect is a director of the Company, and thus this was a transaction with a related party. Director, Hsu Wei-Chi, recused himself and therefore did not engage in the discussion and voting due to conflict of interests, the remaining attending directors passed the motion without any dissenting opinion.

The 1st board meeting by the 21st Board of Directors on July 1, 2022: Proposal to adjust the Company's organization and posts of senior management (remuneration included)

(1) It was intended to add the "Chief Strategy Officer" under the chairman, to take charge of the Company's long-term development and strategic planning; currently the post is concurrently served by the Chairman, Hsu Zhen-Tsai.

The total remunerations of the chairman concurrent CSO, president, and special assistant to chairman were submitted to the Remuneration Committee for deliberation.

- (2) Due to his outperformance, Hsiao Zheng-Zhong, Manager of Production Division was promoted to Associate Vice President; Huang Hui Xian was promoted to Associate Vice President for her outstanding performance, and appointed as the spokesperson of the Company, concurrently serving as head of the Logistic Center to comprehensively manage the business related to the Management Department, Construction Department, and Logistic Center.
- (3) Assistant Vice President of Construction Department, Cheng Sheng Yuan, was promoted to the Vice Manager and Head of Management Department, concurrent finance officer due to his efforts to implement various collaborative development projects with fruitful results; he also concurrently serves as the Head of Construction Department and the Deputy Spokesperson to comprehensively manage the affairs of Management Department and Construction Department.
- (4) Lin Shi-Zhe, Manager of Management Department and the Spokesperson was going to study abroad and thus was reappointed as the Senior Specialist of Management Department, and dismissed from the posts of officer and spokesperson of the Company, and assist the Vice Manager of Management Department for business execution.

Resolution:

Except that Bao Shi-Rong was reappointed as the finance officer, and Lin Shi-Zhe was intended to be appointed as Adviser, Chairman, Hsu Zhen-Tsai, President, Hsu, Zhen-Ji, Directors Hsu, Zhen-Zhong, Hsiao Zheng-Zhong, Huang Hui Xian, Cheng Sheng Yuan, Bao Shi-Rong and Lin Shi-Zhe recused themselves, and Director, Hsu Wei-Chi served as an acting chair; all other directors approved the proposal as proposed without dissent.

The 1st board meeting of the 21st Board on July 1, 2022:Proposal to disburse the retained payment of the 2021 Production Department's performance project

Content:

Based on the 2021 performance bonus project of the Manufacturing Department, which was approved by the Board on March 18, 2022, it was intended to distribute bonuses to Chairman, Hsu Zhen-Tsai, and manager-level officers. Except that Chairman, Hsu Zhen-Tsai, Hsiao Zheng-Zhong, Shi Ming-De, and Bao Shi-Rong recused, and Hsu Zhen-Ji served as an acting chair, all other directors approved the proposal as proposed without dissent.

- The 6th board meeting by the 21st Board of Directors on December 23, 2022:Discussion of proposal to donate the Formosan Rubber Charity Foundation. The Formosan Rubber Charity Foundation funded by FRG has been supporting students in poorer economic conditions; FRG was to donate NT\$7.5 million again this year (2022) to practice the vision of FRG. Three directors, Hsu Zhen-Ji, Hsu Zhen-Xin, and Hsu Zhen-Content: Tsai recused themselves from discussion and voting as they were related parties; other attending directors unanimously have approved the motion without any dissenting opinions.
- For the disclosures of the cycles and periods, scopes, methods, and descriptions of the appraisal of the Board of Directors, please refer to (II)Evaluation of the Board of Directors
- IV. Measures the objectives to strengthen the functionality of the Board (e.g. establish an Audit Committee, enhance information transparency) and execution status in the current year and the recent years:

The Company's Board of Directors had 12 board meetings in the year. Important agendas are announced on the MOPS, making information public.

Note 1: If a director is a juristic person, please disclose the name of the juristic person shareholder and their representative.

Note 2: (1) If a director resigns before the end of the year, the resignation date shall be indicated in the Remarks field. The actual attendance rate (%) was

calculated on the basis of the number of board meetings held during each director's term and the number of meetings actually attended by that director.

(2) If there is a re-election of a director before the end of the year, the new and old independent directors must be stated, and indicate if such independent director is old, new, or re-elected, as well as the re-election date. The percentage of actual (proxy) attendance (%) will be calculated based on the number of Board of Directors' meetings held during active duty and the number of actual (proxy) attendance.

# (II)Evaluation of the Board of Directors

Evaluation	Evaluation	Evaluation	Evaluation	Ev	valuation content	
cycles	periods	scope	method			
Internal	From 2022.01.01 to	Including the performance	The internal self-evaluation	Evaluation is described as the 1. Board Member's Perform		
performance evaluation:	2022.01.01 to	evaluation of individual	is adopted.	Self-evaluation 6 Major Aspect	Questions	Score
implemented once per		board members, and functional		A. Alignment of the goals and mission of the company;	3 questions	13.1
year.		committees.		B. Awareness of the duties of a director;	3 questions	13.0
				C. Participation in the operation of the company;	8 questions	33.9
				D. Management of internal relationship and communication;	3 questions	13.0
				E. The director's professionalism and continuing education	3 questions	13.0
				F. Internal control.	3 questions	12.7
				Total The KPIs of board memb indicators; scoring at 98.7 efficiency and effect and 2. Self performance evaluat (1) Self performance evaluati	7 shows that directors at is contributing to FRG. ion by the functional co on of the Remuneration	emmittees: Committee
				Self-Assessment 5 Major Aspect	Questions	Score
				A. Participation in the operation of the company;	4 questions	21
				B.Awareness of the duties of the Remuneration Committee	5 questions	25.2
				C.Improvement of quality of decisions made by the Remuneration Committee	6 questions	29.8
				D. Makeup of the Remuneration Committee and election of its members	3 questions	15.5
				E. Internal control	1 question	5.3
				Total The KPIs of the Remuner covering 19 indicators; so showing that directors ha effects of each indicator's (2) Self performance evaluation.	coring at 96.8, d positive evaluations to s operation.	o the efficiency and
				Self-Assessment 5	Questions	Score
				Major Aspect  A. Participation in the operation of the company;	4 questions	17.4
				B.Awareness of the duties of the Audit Committee	6 questions	26.1
				C.Improvement of quality of decisions made by the Audit Committee	7 questions	29.9
				D. Makeup of the Audit Committee and election of its members	3 questions	13
				E. Internal control	3 questions	13
				The KPIs of the Audit Co- indicators; scoring at 99.4 efficiency and effect and	shows that directors ar	e performing with
External performance evaluation: implemented once every three years.	From 2022.01.01 to 2022.12.31	Board of Directors' performance evaluation.	Board of     Directors'     Performance     Evaluation     Commissioned     Externally:     The external	The aspects included in the evaluation: 1. Composition and profesindicators 2. Quality of the Board's of the Bo	ssional development	of the Board: six

evaluation was commissioned to the "Taiwan Investor Relations Institute;" the evaluation was made based on the document provided by the Company, self-evaluation questionnaires. and the inperson and online interviews.

- 4. Internal control and risk management: eight indicators.
- 5. The Board's engagement in corporate social responsibility system: seven indicators.

Results of the external evaluation and the reply to the recommendations:

The external evaluation agency provided the evaluation conclusion and the recommendations regarding the Board's operation as following:

Evaluation conclusion and summary:

- 1. Among the directors, three directors who are employees of the Company, the parent company, or the subsidiary or the brother company, but not exceed one-third of the directors' seats, demonstrating that when a potential conflict of interest exists, the Board can appoint sufficient non-executive directors with independent judgements.
- 2. There is a female board member, as the implementation of the policy to promote the Gender Equality Policy Guidelines of Taiwan, and increasing female's participation in decision-making while enhancing the structure of the Board.
- 3. Three independent directors account for one-third of the directors' seats, and none of them serve for more than three consecutive terms, demonstrating that independent directors objectively exercise their powers and do not reduce their independence due to long-term tenure.
- 4. Nine board meetings were held during the evaluation period, and the actual attendance rate of all directors was over 85%, and the independent directors attended each board meeting in person, demonstrating the independent directors of Formosan Rubber Group have fully exercised their powers and the board members effectively assume their responsibilities.
- 5. In 2022, all directors have finished the hours of continuing education required by the "Directions for the Implementation of Continuing Education for Directors and Supervisors of TWSE Listed and TPEx Listed Companies." Through the on-going continuing education, the directors grasp the latest knowledge, and improve the response to unexpected events, so that board members exert their functions effectively.

Recommendations from the external evaluator

- 1. Establishment of the functional committee, the "Sustainable Development Committee."
- 2. Establishment of dedicated (or concurrent) unit to promote the ethical corporate management.
- 3. The lock period prior to the financial report announcement was added in the Corporate Governance Best Practice Principles,

requiring directors not to trade their shares during the period.

- 4. Formulation of the succession plan for board members and key management.
- 5. Evaluated the independence and competence of the CPAs with reference to the Audit Quality Indicators (AQIs).
- 6. Establishment of the cyber security risk management framework.
- 7. Formulation of the risk management policies and procedures approved by the board of directors.
- 8. Formulation of the intellectual property management plan.

Company's improvement plan:

- 1. The Company has established the sustainable development team and reported to the Board on October 21, 2022
- 2. The Company has been formulating the Ethical Corporate Management Best Practice Principles.
- 3. The Company has completed the additions, and the Board approved the amendments to partial provisions on March 18, 2022.
- 4. The succession of board members and key management is a major policy of the Company, which is still to be discussed
- 5. The Company has requested Baker Tilly Clock & Co Clock & Co. to provide such as required for 2023.
- The Company has been establishing the cyber security risk management framework.
- 7. The Company has been establishing the risk management policy and procedures.
- The Company has furnished the report on the intellectual property management plan in the board meeting on March 15,

-			
- [			2022
- 1			2023
- 1			2023.

(III)Operation and key tasks of the Audit Committee Deliberation of the Audit Committee mainly include:

- 1. Fair presentation of the financial statements.
- 2. Assessment of the effectiveness of the internal control system.
- 3. Transactions involving material asset or derivatives trading.
- 4. Material monetary loans, endorsements, or provision of guarantees.
- 5. The offering, issuance, or private placement of any equity-type securities.
- 6. Compliance with the related laws and regulations.
- 7. Matters bearing on the personal interest of a director or supervisor.
- 8. Control of the existing or potential risks.
- 9. Appointment (dismissal) of CPAs and their independence and performance.
- 10. The hiring, dismissal or remuneration of an attesting certified public accountant.
- 11. The appointment or dismissal of a financial, accounting, or internal auditing officer.

Reviewing financial report.

The board of directors has prepared the business report, financial statements, and profit distribution proposals of year 2022; the financial statements have been audited by Baker Tilly Clock & Co.; the latter issued audit report as well. The aforesaid business report, financial statements and the motion for earnings distribution have been reviewed by the Audit Committee and deemed no inconsistency.

The Audit Committee held nine meetings (A) in the period from 2022.01.01 to 2023.03.15; see below for attendance

of independent directors:

Title	Name	Actual attendance (B)	Proxy Attendance	Actual attendance (%) (B/A) (Note)	Remarks
Independent director a	Xiao Sheng-Xian	8	0	88.89%	
Independent director b	Wu Chun-Lai	9	0	100%	
Independent director c	Chen Zhu-Sheng	3	0	100%	Mr. Chen Zhu- Sheng was dismissed in the re- election on June 8, 2022. The expected attendances during the office were three.
Independent director d	Lorraine Yao	6	0	100%	Ms. Lorraine Yao took the office on June 8, 2022 after the re-election. The expected attendances during the office were six.

Other	information	required:
Other	IIIIOIIIIauoii	required.
T	Operation a	ftha Vaar

<ol> <li>Operation of</li> </ol>	the Year				
Meeting date of the Audit Committee	Motion content and follow-up	Objection, reservation, or material recommendati ons by independent directors	The matters referred to in Article 14-5 of the Securities and Exchange Act	Resolution(s) not passed by the Audit Committee but receiving the consent of two thirds of the Board of Directors	Responses to recommendati on by the audit committee
1st Term 17th meeting 2022.01.25	Changes to endorsements/guarantees for the investment project of 950 Market Street, San Francisco	None	v		Passed as proposed without objection from directors present at the meeting
	Resolutions by the Audit Committee on January 25, 202 meeting.	22 passed withou	at objection from	all members pr	esent at the
	1. The 25th treasury shares buy back (withdrawn)				Passed as
	2. Annual business report and financial statements 2021.		V		proposed
1st Term	3. 2021 Earnings distribution plan.		V		without objection
18th meeting	4. Professional fees of the attesting CPAs.	None	V		from
2022.03.18	5. 2022 internal control system statement.		V		directors
	6. Revise some provisions of the "Procedures for the Acquisition or Disposal of Assets".		V		present at the meeting

	Resolutions by the Audit Committee on March 18, 2022 meeting.	passed without	objection from all	members present at the							
1st Term 19th meeting 2022.05.10	1. Consolidated financial report of Q1 2022.	None	V	Passed as proposed without objection from directors present at the meetin							
	Resolution by the audit committee on May 10, 2022: pa	ssed without ob	jection from all me								
The 2nd term The 1st meeting 2022.07.01	The 25th treasury shares buy back  2. Proposal of contracting new warehouse construction in Zone A, Longtan Smart Park, and the appointment of the architect.			Passed as proposed without objection from directors							
	3.Proposal to reappoint the finance officer (Original proposal name: proposal to appoint and dismiss the finance officer)	None	v	present at the meetin The financ officer wa reappointe to Bao Shi Rong; all attending							
	Resolutions by the Audit Committee on July 1, 2022 pa	ection from all mer	directors approved.								
	meeting.			Passed as							
The 2nd term The 2nd meeting 2022.08.12	1. Consolidated financial report of Q2 2022.	None	v	proposed without objection from directors present at							
	Resolutions by the Audit Committee on August 12, 2022 passed without objection from all members present at the meeting.										
	Motion to determine the base date of capital decrease for cancelling the 25th treasury shares.	None		Passed as proposed without objection from direct present at th meeting							
TI 2 14	Proposal where the subsidiary, FRG US Corp. intended to increase the capital of Trimosa holdings LLC.	The proposal submitted to the Board for discussion and resolution, and all attending members retained the proposal as the information was insufficient.	V	The proposal deferred to the next meeting upon the resolution of a directors as it was retained the Audit Committee.							
The 2nd term The 3rd meeting 2022.10.21	3. Proposal to loan to subsidiary FRG US Corp.	The proposal submitted to the Board for discussion and resolution, and all attending members retained the proposal as the information was insufficient.	v	The proposal deferred to the next meeting upon the resolution of a directors as it was retained the Audit Committee.							
	Proposal to amend the Procedures for Asset     Acquisition and Disposal	None	V	Passed as proposed							
	5. Proposal of new construction in Zone A of Longtan Smart Park.	None	v	without objection from directors present at the meetin							
	Resolutions by the Audit Committee on October 21, 20	22 passed withou	ut objection from al								
The 2nd term The 4th	meeting.  1. Consolidated financial report of Q3 2022.  2. Proposal of independence assessment for attesting CPA.	None	v	Passed as proposed without							

	FRG US Corp.				from					
	4. Proposal where FRG US Corp. intended to increase				directors					
	the capital of Trimosa holdings LLC. and increase				present at					
	investment limit.				the meeting					
	5. Proposal of contracting new construction in Zone A									
	of Longtan Smart Park.			L						
	Resolutions by the Audit Committee on November 8, 20 meeting.	022 passed with	out objection fro	m all members j	present at the					
	1. Discussion of donation to the Formosan Rubber				Passed as					
	Charity Foundation.				proposed					
The 2nd term 5th Meeting 2022.12.23	2. Proposal of 2023 audit plan.				without					
	3. Proposal to increase the investment limit of the	None	v		objection					
	subsidiary FRG US Corp. and increase its capital.	rvone	•		from					
	4. Proposal where FRG US Corp. intended to increase				directors					
	the investment limit of Trimosa holdings LLC. and				present at					
	increase the capital.				the meeting					
	Resolutions by the Audit Committee on December 23, 2022 passed without objection from all members present at the									
	meeting.		1	T	1					
	1. Annual business report and financial statements 2022.									
	2. Proposal of the 2022 cash dividends paid from				Passed as					
	earning distribution.				proposed					
	3. 2022 Earnings distribution proposal.				without					
The 2nd term	4. Proposal of cash capital decrease.	None	v		objection					
6th Meeting	5. Proposal of appointment and service fees of CPAs.	None	V		from directors					
2023.03.15	6. 2022 internal control system statement.				present at					
	7. Changes to endorsements/guarantees for the				the meeting					
	investment project of 950 Market Street, San				the meeting					
	Francisco									
	Resolutions by the Audit Committee on March 15, 2023	passed without	objection from a	ll members pres	ent at the					
	meeting.									

For the implementation and state of independent directors' recusal for conflicts of interests, the independent directors' name, topic discussed, reasons for the required recusal, and participation in the voting process: none. II.

Communication between the independent directors and internal auditing officers and CPAs (including the material matters related to the company's finance and business, approaches and results):

(1) Policy report of the communication between independent directors and internal auditing officers

Date	Communicated matter	Communication result
2022/01/25	Report of the results of audit in December 2021. Recommendations of independent directors as below: Tracking the outstanding projects and reporting the progress in future meetings, and the Manufacturing Department was requested to provide the inventory disposal plan for Grade A products.	The audit office has improved the contents of the audit report as recomby independent directors. The audit office has noticed relevant units to solutions as soon as possible.
2022/03/18	Report of the results of audit in February 2022. Recommendations by independent directors: None.	The audit office has completed the audit plan successfully.
2022/05/10	Report of the results of audit in April, 2022. Recommendations of independent directors as below: It was recommended that the Management Department to provide relevant statements of Trimosa Holdings LLC in the future to facilitate continuous tracking of the progress of the invested underlying assets.	The Audit Office will continue to track and request the Manageme Department to provide relevant statements of Trimosa Holdings LLC quarter.
2022/07/01	Report of the results of audit in June 2022. Recommendations by independent directors: None.	The audit office has completed the audit plan successfully.
2022/08/12	Report of the results of audit in July, 2022. Recommendations by independent directors:  1. It was recommended that the Management Department to inquire the court about the progress of the liquidation of Daguan Entertainment.  2. It was recommended that the Company to make plans based on the evaluation indicators to improve the range of the Corporate Governance Evaluation.	The Management Department has been requested to track the progres the liquidation of Daguan Entertainment and explain the details at t meeting.      The Management Department would request the corporate governance force to make plans based on the evaluation indicators.
2022/10/21	Report of the results of audit in June 2022. Recommendations by independent directors: None.	The audit office has completed the audit plan successfully.
2022/11/08	Report of the results of audit in June 2022. Recommendations by independent directors: None.	The audit office has completed the audit plan successfully.

(2) Policy re	(2) Policy report of the communication between independent directors, the CPAs and internal auditing officers									
Date	Communicated matter	Communication result								
2022/09/02	See below for two-way communication on corporate governance matters:  1. Investment in FRG US Corp.  2. Handling of obsolete inventories  3. Reinvestment in Ningbo FRG.  4. Key points of the recent law updates.  5. Proposal of updating the internal control system and operating procedures.	Management Department has been requested to enhance the participation in joint construction projects.     Production Division will take proper action to address the issue.     Management Department has been requested to track continuously, to secure the Company's interests.     Management Department has been requested to handle such by complying with the requirements of the competent authority.     Management Department has been requested to paid attention to the progress and report to the Audit Committee regularly.								

#### Note:

- If an independent director resigns before the end of the year, the resignation date shall be indicated in the Remarks field. The actual attendance rate (%) was calculated on the basis of the number of board meetings held during the term of the Audit Committee and the number of meetings actually attended during active duty.
   If there is a re-election of an independent director before the end of the year, the new and old independent directors must be stated, and indicate if such
- \* If there is a re-election of an independent director before the end of the year, the new and old independent directors must be stated, and indicate if such independent director is old, new, or re-elected, as well as the re-election date. The percentage of actual (proxy) attendance (%) will be calculated based on the number of Audit Committee meetings held during active duty and the number of actual (proxy) attendance.

# (IV) Corporate governance execution status and deviations from Corporate Governance Best-Practice Principles for TWSE/TPEx Listed Companies

			Implementation Status	Deviations from "Corporate
Evaluation Item	Yes	No	Summary	Governance Best-Practice Principles for TWSE/TPEx Listed Companies" and Reasons
I. Whether The Company establishes and discloses its rules of corporate governance in accordance with the Corporate Governance Best-Practice Principles for TWSE/TPEx Listed Companies?	<b>√</b>		The Company has passed the "Rules of Corporate Governance" on the 8th session of the 20th Board held on March 20, 2020 and it has been disclosed on the Company's website.	There are no deviations from "Corporate Governance Best-Practice Principles for TWSE/TPEx Listed Companies".
II. Equity structure and shareholders' equity (I) Will the Company have the internal procedures regulated to handle shareholders' proposals, doubts, disputes, and litigation matters; also, have the procedures implemented accordingly?	<b>✓</b>		(I) The Company has established stock personnel and legal affairs personnel to handle shareholders' proposals, disputes, and litigation matters, and these matters are enforced according to procedures.	(I) There are no deviations from "Corporate Governance Best-Practice Principles for TWSE/TPEx Listed Companies".
(II) Will the Company possess the list of the Company's major shareholders and the list of the ultimate controllers of the major shareholders?	✓		(II) The Company has established stock affairs unit and stock affairs agency that can get hold of the list of the ultimate controllers of the major shareholders.	(II) There are no deviations from "Corporate Governance Best- Practice Principles for TWSE/TPEx Listed Companies".
(III) Will the Company establish and implement the risk control and firewall mechanisms with the related parties?	<b>*</b>		(III) The Company has established internal rules and internal control system of relevant legal mechanism in compliance with the laws and regulations and has enforced the rules accordingly. Aside from supervising important subsidiaries to establish internal control system as required by Article 3 of the "Corporate Governance Best-Practice Principles for TWSE/TPEx Listed Companies", the Company also reviews its and the important subsidiaries' internal and external changes to thoroughly enforce risk control and firewall mechanism.	(III) There are no deviations from "Corporate Governance Best- Practice Principles for TWSE/TPEx Listed Companies".
(IV) Will the Company set up internal norms to prohibit insiders from utilizing the undisclosed information to trade securities?	<b>✓</b>		(IV) In compliance with the Company's "Procedures for Handling Material Inside Information" to regulate material inside information and disclosure mechanism to avoid improper disclosure and ensure that the information disclosed by the Company is consistent and positive. Prevention of insider trading will also be strengthened.	(IV) There are no deviations from "Corporate Governance Best- Practice Principles for TWSE/TPEx Listed Companies".
<ul> <li>III. The Composition of the Board of Directors and Their Duties</li> <li>(I) Does the board of directors formulate policies and specific management objectives for diversification and implement them accordingly?</li> </ul>	<b>*</b>		(I) The Company's Board of Directors currently has 9 directors and has adopted the nomination system. As the Board of Directors nominates candidates, aside from basic legal qualifications, they are also required to have knowledge and professional experience in terms of relevant business, law and industry in order to reach the goal of the implementation of diversified board members.	(I) There are no deviations from "Corporate Governance Best- Practice Principles for TWSE/TPEx Listed Companies".
(II) Apart from the Remuneration Committee and Audit Committee, has the company assembled other functional committees at its own discretion?	<b>√</b>		(II) The company has set up remuneration committee, audit committee, and employee welfare committee; establishment of other functional committees will be determined at the discretion of FRG or its actual needs.	(II) There are no deviations from "Corporate Governance Best- PracticePrinciples for TWSE/TPEx Listed Companies".

			Implementation Status	Deviations from "Corporate
Evaluation Item	Yes	No	Summary	Governance Best-Practice Principles for TWSE/TPEx Listed Companies" and Reasons
(III) Does the company set up performance assessment guidelines and measures for the Board of Directors and assess the latter annually as well as submit the assessment to the Board of Directors and use the results to determine individual directors' remuneration and nomination for nex term?			(III) The company established the Regulations Governing the Board Performance Evaluation and its evaluation methods in the 8th meeting of Board of directors, 20th Term on March 20, 2020. The external board performance evaluation shall be executed by an external professional independent institution or an external team of scholars and experts once every three years. The outcomes of the performance evaluation is submitted to the meeting of Board of directors in the first quarter of the next year. In addition, it periodically review the performance review and remuneration policy, system, standards, and structure for directors, supervisors and executive officers, and the recommendations are submitted to the meeting of Board of directors for discussion.	(III) There are no deviations from "Corporate Governance Best- Practice Principles for TWSE/TPEx Listed Companies".  (IV) There are no deviations from
(IV) Is an external auditor's independence assessed on a regular basis?	<b>√</b>		(IV) The management department of the company will assess the independence of the attesting CPA annually, and report the results to the Audit Committee on November 8, 2022 and the Board of Directors on November 8, 2022. Mr. Zhou Yin-Lai and Lai Yung-Ji, CPA of Baker Tilly Clock & Co., met FRG's independence criteria as assessed by the management department of FRG; they are qualified to serve as attesting CPA of the company. See P46 (V)of annual report for shareholders' meeting for details of "independence assessment of attesting CPA" attesting CPA.	"Corporate Governance Best- Practice Principles for TWSE/TPEx Listed Companies".
IV. Is the company a TWSE/TPEX listed company, and has the company designated an appropriate number of personnel that specialize (or are involved) in corporate governance affairs (including but not limited to providing directors/supervisors with the information needed and assist directors and supervisors in complying with the laws and regulations to perform their duties, convention of board meetings and shareholders meetings, preparation of board meeting and shareholders meeting minutes, etc)?	<b>✓</b>		The Board of Directors on May 11, 2021 company has passed the resolution to appoint Mr. Shi Mingde, Assistant Manager, as the director of corporate governance to protect the rights and interests of shareholders and strengthen the functions of the board of directors. Mr. Shi Mingde has more than three years of experience as an accounting supervisor in a TWSE listed company. The main responsibilities of the director of corporate governance are: take care of matters related to the board of directors and shareholders' meeting according to law, prepare minutes of the board of directors and shareholders' meeting, assist directors in their appointment and continuous education, provide directors with the information they need to execute their business, and assist directors to comply with laws and regulations.	There are no deviations from "Corporate Governance Best-Practice Principles for TWSE/TPEx Listed Companies".
V. Does the Company establish mechanisms for communicating with stakeholders (including but not limited to stockholders, employees, customers and suppliers), and a stakeholder site on the company website to appropriately respond to material CSR topics they concern about?	<b>√</b>		Aside from appointing dedicated personnel to handle stakeholder channels, the Company has also set pup a stakeholder section on its website and responses accordingly to issues concerning stakeholders in terms of corporate social responsibility.	There are no deviations from "Corporate Governance Best-Practice Principles for TWSE/TPEx Listed Companies".
VI. Has the company appointed a professional shareholders service agent to process the affairs related to shareholders' meetings?	<b>~</b>		The Company has appointed Stock Agency Department of Taishin International Bank as stock agency to handle stock related affairs.	There are no deviations from "Corporate Governance Best-Practice Principles for TWSE/TPEx Listed Companies".

			Implementation Status	Deviations from "Corporate
Evaluation Item	Yes	No	Summary	Governance Best-Practice Principles for TWSE/TPEx Listed Companies" and Reasons
VII. Information disclosure (I) Does the Company have a website setup and the financial business and corporate governance information disclosed?	<b>✓</b>		(I) The Company has set up a website to disclose information in relation to the Company's financial matters and businesses and is updated on a regular basis. The Company's website is	(I) There are no deviations from "Corporate Governance Best-Practice Principles for
(II) Has the Company adopted other information disclosure methods (such as, establishing an English website, designating a responsible person for collecting and disclosing information of the Company, substantiating the spokesman system, placing the juristic person seminar program on the Company's website, etc.)?	✓		www.frg.com.tw.  (II) The Company has a spokesperson and an acting spokesperson and has established a website in both traditional Chinese and English. A dedicated personnel has been assigned to collect company information and information disclosure. There is related company introduction, production introduction and its latest news on the Company's website	TWSE/TPEx Listed Companies".  (II) There are no deviations from "Corporate Governance Best- Practice Principles for TWSE/TPEx Listed Companies".
(III) Has the company published and reported its annual financial report within two months after the end of a fiscal year, and published and reported its financial reports for the first, second, and third quarters, as well as its operating status for each month before the specified deadline.		~	(III) The Company has published and reported financial reports and operating status for each month based on the regulations specified in the "List of Matters Required to Be Handled by Issuers of Listed Securities"; however, the Company has not been publicly announced and reported the financial report within two months after the end of the fiscal year. The Company announces and reports the financial statements of the first, second, and third quarter and monthly operation before deadlines as the statutorily scheduled	(III) There are no deviations from "Corporate Governance Best- Practice Principles for TWSE/TPEx Listed Companies".
VIII.Are there any other important information (including but not limited to the interests of employees, employee care, investor relations, supplier relations, the rights of stakeholders, the advanced study of directors and supervisors, the	<b>✓</b>		(I) Employees' rights and benefits: The Company has reasonable salary system in accordance with the Labor Standards Act to protect the legal rights of employees.	(I) There are no deviations from "Corporate Governance Best- Practice Principles for TWSE/TPEx Listed Companies".
implementation of risk management policies and risk measurement standards, the execution of customer policy, the purchase of liability insurance for the Company's directors and supervisors) that are helpful in understanding the corporate governance operation of the Company?			(II) Employees' care: The Company's various management rules are formulated based on the on the interests of employees and also purchases various types of insurance for employees such as health, nursing, employment, work injury and public welfare. The Company organizes annual health check-ups to protect employees.	(II) There are no deviations from "Corporate Governance Best- Practice Principles for TWSE/TPEx Listed Companies".
			(III) Investor relations: The Company has a spokesperson and an acting spokesperson who are responsible for the Company's external communication; dedicated personnel has also been set up to disclose the Company's information on MOPs as required by the law.	(III) There are no deviations from "Corporate Governance Best- Practice Principles for TWSE/TPEx Listed Companies".
				(IV) There are no deviations from "Corporate Governance Best- Practice Principles for TWSE/TPEx Listed Companies".
			(V) Rights of stakeholders: The Company maintains positive communication channels with stakeholders and respects and protects their legal rights. The Company also has a spokesperson and acting spokesperson system to handle issues and suggestions	(V) There are no deviations from "Corporate Governance Best- Practice Principles for TWSE/TPEx Listed Companies".

			Implementation Status	Deviations from "Corporate
Evaluation Item		No	Summary	Governance Best-Practice Principles for TWSE/TPEx Listed Companies" and Reasons
			with regards to shareholders.	and Reasons
				(VI) There are no deviations from "Corporate Governance Best- Practice Principles for TWSE/TPEx Listed Companies".
			(VII)Implementation of risk management policy and risk assessment standards: Various internal rules internal control system have been formulated as required by the law, and the Company conducts various risk management and evaluation. The internal audit unit carries out inspection of the implementation of the internal control system on a regular basis or on an unscheduled basis.	(VII)There are no deviations from "Corporate Governance Best- Practice Principles for TWSE/TPEx Listed Companies".  (VIII)There are no deviations from
			(VIII)Implementation of customer service policy: The Company has exceptional relations with customers and provides customer service based on various internal control measures. The "customer satisfaction" is treated as an important part of the quality policy.	"Corporate Governance Best- Practice Principles for TWSE/TPEx Listed Companies".
			(IX) The Company purchases liability insurance for directors.	(IX) There are no deviations from "Corporate Governance Best- Practice Principles for TWSE/TPEx Listed Companies".

IX. Please note progress of improvements made and propose remedy measures against those pending for improvements based on the corporate governance assessment report (2022) issued by the Corporate Governance Center of the TWSE:

Note: Regardless of clicking "yes" or "no", it should be explained in the summary field.

<sup>1.</sup> Has the Company established the diversification policy for the Board member, and disclosed the specific management objective and implementation of the diversification policy on the website and MOPS? The Company established the directors' diversification program in 2022 and unveil its management goals and implementation progress on the company's website and in annual report.

<sup>2.</sup> Does the Company disclose the individual communications between the independent directors and internal audit officer and the CPAs (e.g. the approaches, matters, and results of communications regarding the financial reports and financial and business status) on the Company's website? The Company has disclosed the individual communications between the independent directors and internal audit officer and the CPAs on the Company's website.

<sup>3.</sup> Is the information regarding finance, business, and corporate governance disclosed on the Company's website? The Company has disclosed the information regarding finance, business, and corporate governance on the Company's website.

(V)Independence evaluation of CPAs

Evaluation Item	Evaluation result	Whether or not they meet the independence criteria
1. Whether the CPAs have directly or indirectly significant financial interest related to the Company.	No	Yes
Whether the CPAs are involved in any financing or guarantee arrangement with the Company or its directors	No	Yes
Whether the accountant has a close business relationship and potential employment relationship with the company	No	Yes
4. Whether the CPAs and audit team members currently or previously assumed a role as the Company's director, managerial officer, or any position that may significantly affect the audit in the last two years	No	Yes
5. Does the CPAs provide the Company with non-audit service items that may directly affect the audit tasks?	No	Yes
6. Does the accountant intermediary the stocks or other securities issued by the Company?	No	Yes
7. Does the CPAs act as the defender of the Company or coordinate conflicts with other third parties on behalf of the Company?	No	Yes
8. Whether the CPAs are related to the Company's directors, managerial officer, or any person whose position is significant to the audit task	No	Yes
9. Have the CPAs provide audit services for more than 7 consecutive years	No	Yes

- Note 1: When the result of the above evaluation is "yes", an explanation must be given as consideration for the impact of their independence and if it is necessary to replace the CPAs.
- Note 2: (1)As reference to the Sarbanes–Oxley Act, and in order to enforce corporate governance mechanism, the Company may not hire audit CPAs for non-audit services at the same time (such as bookkeeping services, evaluation services or financing services).
  - (2) In order to prevent long-term relationship with the CPAs for providing services to the Company, and the CPAs have become over-familiar with the Company's management and further lose their independence, the TWSE has clearly stipulated that CPAs must be replaced on a fixed period (7 years). Before 7 years of providing service to the same client is due, the CPAs must be changed from time to time.
- Note 3. Assessment over the following non-auditing services rendered by Baker Tilly Clock & Co. in 2022 suggest that they will not affect the independence of the attesting CPA:

Non-audit services	Amount
1. Review the annual shareholders' meeting manual and the annual report	NT\$30,000
2. The parent company only financial report and consolidated financial report 2021	NT\$160,000
(English version)	
3. Report on the 2021 taxation attestation	NT\$300,000

Note 4. The rotation periods (7 years) for the Company's attesting CPAs is as below:

CPA	Period
Zhou Yin-Lai	Q4 2016 to Q3 2023
Lai Yongji	Q1 2021 to Q4 2027

(VI)Composition, responsibilities and operation of the Remuneration Committee:

- 1. The Company has established the Remuneration Committee after passing the formulation of the "Remuneration Committee Charter" by the Board of Directors. The main duties of the Remuneration Committee are as follows and should submit suggestions to the Board of Directors for discussion.
  - (1) Establish and regularly review policies, system, standards and structures for performance evaluation and remuneration for directors and managerial officers.
  - (2) Regularly assess and set up the salary remuneration for directors and managerial officers.
- 2. The Company has appointed Wu Chun-Lai, Hsiao Sheng-Hsien, and Lorraine Yao as members of the Company's 5th Remuneration Committee on the first meeting of the 21st Board of Directors' meeting (June 14, 2022). It was proposed that the term of appointment should be June 14, 2022 to June 7, 2025, same as this

board.

3. The 5th Remuneration Committee convened five meetings (A) from June 14, 2022 to March 15, 2023 to assist the Board of Directors in implementing and evaluating the company's overall compensation and remuneration policies, and make recommendations to the Board of Directors.

# **Information on Remuneration Committee members**

April 11, 2023

Title (Note 1)	Conditions	Professional qualifications and experience (Note 2)	Independence (Note 3)	Number of Other Public Companies in Which the Individual is Concurrently Serving as a Member of the Remuneration Committee
Convener	Wu Chun- Lai	<ul> <li>Independent director, FRG (now)</li> <li>General Counsel, Jet-Go Consulting Group.</li> <li>Executive Director, Active Aging Association Taiwan (now)</li> <li>Manager and spokesman of the chairman's office, Farglory Group (in the past).</li> <li>He used to be the Executive Vice President of Heding Technology (in the past).</li> <li>Deputy General Manager, Hung Kuo Real Estate Development Corp. (in the past).</li> <li>Chair Professor, National Academy of Civil Service (in the past).</li> <li>Not under any circumstances set in Article 30 of the Company Act</li> </ul>	<ol> <li>Independence compliance</li> <li>Not a spouse, relative within the second degree of kinship, or lineal relative within the third degree of kinship, of a managerial officer under subparagraph 1 or any of the persons in subparagraphs 2 and 3, Article 3 of the "Regulations Governing Appointment of Independent Directors and Compliance Matters for Public Companies."</li> <li>In no circumstances he/she, his/her spouse or blood relatives (or in the name of others) hold shares of FRG.</li> <li>In no circumstances he/she is serving as a director, supervisor or employee of a company having specific relationship with FRG.</li> <li>In no circumstances he/she is compensated by FRG or its affiliated companies for business, legal, financial, accounting and other services rendered in the last two years.</li> </ol>	0
Member	Xiao Sheng- Xian	<ul> <li>Independent director, FRG (now)</li> <li>Partner, Jianhe United Accounting Firm</li> <li>Senior consultant, Myriad Attorneys at Law</li> <li>Mediation committee member of the Civil Division, Taipei District Court and mediation committee member of the Civil Division, Shilin District Court.</li> <li>Independent director, Apex Science &amp; Engineering Corp.</li> <li>Not under any circumstances set in Article 30 of the Company Act</li> </ul>	<ol> <li>Independence compliance</li> <li>Not a spouse, relative within the second degree of kinship, or lineal relative within the third degree of kinship, of a managerial officer under subparagraph 1 or any of the persons in subparagraphs 2 and 3, Article 3 of the "Regulations Governing Appointment of Independent Directors and Compliance Matters for Public Companies."</li> <li>In no circumstances he/she, his/her spouse or blood relatives (or in the name of others) hold shares of FRG.</li> <li>In no circumstances he/she is serving as a director, supervisor or employee of a company having specific relationship with FRG.</li> <li>In no circumstances he/she is compensated by FRG or its affiliated companies for business, legal, financial, accounting and other services rendered in the last two years.</li> </ol>	

Member	Lorraine Yao	<ul> <li>Independent director, FRG (now)</li> <li>Partner CPA of ShineWing International</li> <li>Former Audit Manager of KPMG Taiwan</li> <li>Not under any circumstances set in Article 30 of the Company Act</li> </ul>	<ol> <li>Independence compliance</li> <li>Not a spouse, relative within the second degree of kinship, or lineal relative within the third degree of kinship, of a managerial officer under subparagraph 1 or any of the persons in subparagraphs 2 and 3, Article 3 of the "Regulations Governing Appointment of Independent Directors and Compliance Matters for Public Companies."</li> <li>The independent director only holds 5,000 shares, and his/her spouse or blood relatives (or in the name of others) hold shares of FRG.</li> <li>In no circumstances he/she is serving as a director, supervisor or employee of a company having specific relationship with FRG.</li> <li>ShineWing International, the accounting firm the independent director belongs to,</li> </ol>	0
			most recent two years.	

Note 1: Please profile members of the remuneration committee including relevant working years, professional qualifications and experience and independence in the form; regarding those being independent directors, add remark "please refer to page OO of directors and supervisors Information form (1)". Regarding the "Role" cell: fill in "independent director" or other data (for conveners, remark them accordingly).

Note 2: Professional qualifications and experience: note these data of individual compensation committee members.

Note 3: Compliance with independence: note remuneration committee members' compliance with independence including but not limited to: circumstance of he/she and his/her spouse, or relatives within the second degree of kinship being directors, supervisors or employees of FRG or its affiliated companies; shares and portion of shares hold by he/she and his/her spouse, or relatives (or in name of others); being directors, supervisors, or employees of companies having specific relationship with FRG (see Article 6, paragraph 1, subparagraph 5 ~ 8 of the Regulations Governing the Appointment and Exercise of Powers by the Remuneration Committee of a Company Whose Stock is Listed on the Taiwan Stock Exchange or the Taipei Exchange); the amount of remuneration received for providing business, legal, financial, accounting and other services to FRG or its affiliates in the last two years.

# Information on the Operation of the Remuneration Committee

- I. The Company's Remuneration Committee is comprised of 3 members.
- II. 1. The term of the previous members: June 14, 2019 to June 4, 2022. The Remuneration Committee convened one meetings (A) from January 1, 2022 to June 4, 2022; qualifications and attendance of members are:

attenuance of memoris t					
Title	Name	Actual attendance (B)	Proxy Attendance	Actual attendance (%) (B/A) (Note)	Remarks
Convener	Xiao Sheng-Xian	1	0	100%	None
Member	Chen Zhu-Sheng	1	0	100%	Discharged in the re-election of directors on June 8, 2022.
Member	Wu Chun-Lai	1	0	100%	None

2. The term of the current members: June 14, 2022 to June 7, 2025. The Remuneration Committee convened five meetings (A) from June 14, 2022 to March 15, 2023; qualifications and attendance of members are:

Title	Name	Actual attendance (B)	Proxy Attendance	Actual attendance (%) (B/A) (Note)	Remarks
Convener	Wu Chun-Lai	5	0	100%	None
Member	Xiao Sheng-Xian	4	0	80%	None
Member	Lorraine Yao	5	0	10070	Re-elected as a director on June 8, 2022, and served as a member of the Remuneration Committee on June 14 of the same year.

# Other information required:

- I. If the board of directors defy or amend the recommendations by the remuneration committee, note down date of the meeting, term of the board, the content of the proposal, the resolution of the board of directors, and measures taken by FRG against the recommendations made; (if the package approved by the board is better than that of the remuneration committee, give variations' value and reasons): None, see page 50 for details.
- II. If with respect to any resolution of the remuneration committee, any member has a dissenting or qualified opinion that is on record or stated in a written statement, the opinion shall be stated in the meeting minutes, including meeting date, term of the committee, the content of the proposal, the measures taken by FRG for the said members and their recommendation: none, see page 50 for details.
- Note: (1) If a member of the Remuneration Committee resigns before the end of the year, the resignation date shall be indicated in the Remarks field. The actual attendance rate (%) was during the term of the Remuneration Committee and the number of meetings actually attended during active duty.
  - (2) If there is a re-election of the Remuneration Committee before the end of the year, the new and old members of the Remuneration Committee must be stated, and indicate if such member is old, new, or re-elected, as well as the re-election date. The percentage of actual (proxy) attendance (%) will be calculated based on the number of Remuneration Committee meetings held during active duty and the number of actual (proxy) attendance.

III.Other information required:
1. Motion contents and resolution results of the Remuneration Committee

Meeting date of the Remuneration Committee	Motion content	Objections, reservations or material recommendations	Resolution result	The Company's handling of the Remuneration Committee's opinions
The 11th meeting of the 4th Remuneration Committee (March 18, 2022)	<ol> <li>Proposal for remuneration of directors and remuneration distribution of employees (2021).</li> <li>Proposal for dragon boat festival bonus (2022) of Banjian subsidiary.</li> <li>Motion of performance, reward and punishment for each department and project in 2021.</li> <li>Proposal for incentive of advance in corporate governance assessment and e-invoice project.</li> <li>Proposal for year-end bonus of general auditor (2021).</li> </ol>	None.	<ol> <li>Approved by all attending members as proposed without dissent, and submitted to the Board for resolution.</li> <li>Approved by all attending members as proposed without dissent, and submitted to the Board for resolution.</li> <li>Proposal for combining project-specific bonus in employee compensation, submit to the Board of Directors for resolution.</li> <li>Proposal for replacing management-level bonus field supervisor/foreman bonus, submit to the Board for resolution.</li> <li>Approved by all attending members as proposed without dissent, and submitted to the Board for resolution.</li> </ol>	bmitted to the board meeting and approved by all attending directors as proposed without dissent.
The 1st meeting of the 5th Remuneration Committee (July 1, 2022)	<ol> <li>Motion of the Company's 21th Board of Directors, members of the Remuneration Committee and members of the Audit Committee.</li> <li>Proposal to adjust the Company's organization and posts of senior management (remuneration included)</li> </ol>	None.	<ol> <li>Except the remunerations of the Remuneration Committee members involves recusal for conflicinterest, all other attending directors approved as proposed without dissent.</li> <li>Approved by all attending members as proposed without dissent, and submitted to the Board for resolution.</li> </ol>	

Meeting date of the Remuneration	Motion content	Objections,	Resolution result	The Company's handling of
Committee		reservations or		the Remuneration
		material		Committee's opinions
		recommendations		
	<ol> <li>Proposal to establish the "Investment Decision-Making Committee" and the "Charter of Investment Decision-Making Committee."</li> <li>Proposal to establish the management regulations for "Fund Utilization and Investment and Trading of Domestic Shares."</li> <li>Proposal of appointment (and remuneration) of directors, supervisors, and consultants of the Company's subsidiary Banjian Development Co., Ltd.</li> </ol>		<ol> <li>Approved by all attending members as proposed without dissent, and submitted to the Board for resolution.</li> <li>Approved by all attending members as proposed without dissent, and submitted to the Board for resolution.</li> <li>It was recommended to specify the term of office of adviser, and the attendance fee for presence in the parent company's meeting, so that the material for decision-making and the meeting material are consistent; it is submitted to the board meeting for</li> </ol>	without dissent.  3. Approved by all attending directors as proposed without dissent.  4. Approved by all attending directors as proposed without dissent.  5. Except that the adviser's term of office was changed to one year, all attending directors passed without objection.
	Proposal of the remuneration of the corporate governance director.		discussion.  6. Approved by all attending members as proposed without dissent, and submitted to the Board for resolution.	6. Approved by all attending directors as proposed without dissent.
	7. 2021 Proposal to disburse the retained payment of the Production Department's performance project.		<ol> <li>Approved by all attending members as proposed without dissent, and submitted to the Board for resolution.</li> </ol>	7. Except that Chairman, Hsu Zhen-Tsai, Hsiao Zheng-Zhong, Shi Ming- De, and Bao Shi-Rong recused, and Hsu Zhen-Ji served as an acting chair, all other attending directors approved the proposal as proposed without dissent.
The 2nd meeting of the 5th Remuneration Committee (August 12, 2022)	<ol> <li>Proposal to appoint consultants of the Company's subsidiary Banjian Development Co., Ltd.</li> <li>The semi-annual settlement of the performance reward and punishment case of the manufacturing department and the warehousing and logistics department for 2022.</li> </ol>	None.	Approved by all attending members as proposed without dissent, and submitted to the Board for resolution.	Approved by all attending directors as proposed without dissent.
The 3rd meeting of the 5th Remuneration Committee (December 23, 2022)	<ol> <li>Proposal for year-end bonus (2022).</li> <li>Proposal for year-end bonus (2022) of the subsidiary, Banjian.</li> <li>Proposal to promote manager-level officers and their remunerations.</li> <li>Proposal for remuneration of associate vice president, manager, vice manager, and assistant managerial officer level (2023).</li> <li>Proposal of appointment and remuneration of the Company's advisors (2023)</li> </ol>	None.	Approved by all attending members as proposed without dissent, and submitted to the Board for resolution.	Approved by all attending directors as proposed without dissent.
The 4th meeting of the 5th Remuneration Committee	Motion of performance, reward and punishment for each department and project in 2022.	None.	Approved by all attending members as proposed without dissent, and submitted to the Board for	Approved by all attending directors as

Meeting date of the Remuneration	Motion content	Objections,	Resolution result	The Company's handling of
Committee		reservations or		the Remuneration
		material		Committee's opinions
		recommendations		_
(February 17, 2023)			resolution.	proposed without dissent.
The 5th meeting of the 5th Remuneration Committee (March 15, 2023)	<ol> <li>Proposal for remuneration of directors and remuneration distribution of employees (2022).</li> <li>Dragon boat festival bonus (2023) of FRG and Banjian subsidiary.</li> </ol>	None.	Approved by all attending members as proposed without dissent, and submitted to the Board for resolution.	Approved by all attending directors as proposed without dissent.

- 2. If the Board of Directors declines to adopt or modify a recommendation of the Remuneration Committee, the date, session, topic discussed and the resolution of the Board meeting and handling of the resolution of the Remuneration Committee shall be specified (if the compensation package approved by the Board is better than the recommendation made by the committee, please specify the discrepancy and its reason): None.
- 3. As to the resolution of the Remuneration Committee, if a member expresses any objection or reservation, either by recorded statement or in writing, the date, session and topic discussed of the committee meeting, all members' opinions and handling of members' opinions shall be specified: None.
- 4. Information and operation of the members of the nomination committee: FRG has no nomination committee as of now, FRG is expected to set up one in coming years.

(VII)Progress in practicing sustainable development; status of and causes to deviations from Sustainable Development Best Practice Principles for TWSE/TPEx Listed Companies

Companies			Progress (Note 1)	status of and causes to deviations
Item	Yes	No	Summary	from Sustainable Development Best Practice Principles for TWSE/TPEx Listed Companies
I. Does the company establish a governance structure to promote sustainable development, and set up a dedicated (or acting) unit to promote sustainable development, authorize the senior management to act accordingly, and status of supervision by the board of directors?			The Company has established the "Sustainable Development Team" to take charge of promoting the annual goals for all ESG aspects, tracking and reviewing the implementation results of various aspects of ESG, and greenhouse gas inventory. The chairman serves as the convener of the team, the president serves as the deputy convener, and the associate vice president and advisors serve as members. The team selects one secretary general and one secretary to take charge of the communications and coordination of the team's duties, and the compilation and provision of the information related the team's duties. The tasks forces include the operation governance team, sustainable manufacturing team, and social care team.  1. Operation governance team: assisting in the improvement and implementation of the internal control system of the Company, and integrating relevant departments to formulate various corporate governance-related regulations and systems, while establishing a high-quality team and learning-type organization to improve business performance.  2. Sustainable manufacturing team: promoting product innovation, research and development technologies, managing the Company's tasks of environmental protection, waste, safety and health, energy-saving, water-saving and greenhouse gas, while enhancing the sustainable competitiveness.  3. Social care team: in charge of maintaining labormanagement relations, planning various remuneration and benefits for employees, and providing a diverse and competitive incentive system to attract and develop outstanding talents. It also promotes communication with external communities and society, and works with the Formosan Rubber Charity Foundation to promote social welfare activities and charity donations.  The team regularly reports to the Board on ESG implementation and development direction recommendations, to ensure that the Company's daily operations incorporate the	Conformed to the Sustainable Development Best Practice Principles for TWSE/TPEx Listed Companies

				Progress (Note 1)	status of and causes to deviations
	Item			Summary	from Sustainable Development Best Practice Principles for TWSE/TPEx Listed Companies
				concept of sustainable management.	
1	Does the company conduct risk assessments on environmental, social and corporate governance issues related to company operations in accordance with the principle of materiality, and formulate relevant risk management policies or strategies? (Note 2)	<b>~</b>		The Company conducts detailed assessment and classification of the environmental, social and corporate governance issues related to the Company's operations, for effective management and control based on the principle of materiality, and establishes relevant policies, strategies or operating procedures, while disclosing such in the sustainability report pursuant to the corporate governance 3.0-sustainable roadmap, GRI and TCFD related regulations.	Conformed to the Sustainable Development Best Practice Principles for TWSE/TPEx Listed Companies
III. (I)	Environmental Issues Does the company have an appropriate environmental management system established in accordance with its industrial character? Does the company committed to improve energy efficiency and employ recycled materials with low impact on the environment?	e an appropriate environmental stablished in accordance with its mmitted to improve energy		<ul> <li>(I) FRG is implementing the environmental management system (ISO14001) to perfect the system and enhance safety, health and environmental management.</li> <li>(II) FRG has been striving to improve the efficiency of resources consumed including: no paper provided and requirement to prepare personal cup by employees; requirement for employees to bring their own environmentally friendly utensils; use envelopes and Kraft paper bags repeatedly for document delivery. The boilers in plants uses LPG &amp; wooden grains as fuels; commitment to garbage classification and recycling renewable resources, and contribute to environment protection, energy conservation and carbon reduction.</li> </ul>	Conformed to the Sustainable Development Best Practice Principles for TWSE/TPEx Listed Companies
(III)	II) Has the company assessed the potential risks and opportunities for business operations now and the future regarding climate change and will it adopt response measures relating to climate issues?			(III)The global climate has changed dramatically due to the greenhouse effect and its impact scope poses potential risk for a corporate sustainable operation. The Company has established emergency response measures as to minimize the impact when disaster strikes.	
(IV)	Has the Company counted the greenhouse gas emissions, water consumption, and total weight of waste over the past two years and formulated policies on greenhouse gas reduction, water consumption reduction, or other waste management?	<b>~</b>		(IV)The Company is conducting an internal inventory of greenhouse gases, and will set a goal to reduce greenhouse gas emissions after the external verification is completed; the Company strengthens the promotion for the concept of water-saving, and the plant production lines will use recycled water to reduce water consumption; the energy-saving and carbon reduction are actively promoted, to achieve the waste reduction target; the use of paper is	

				Progress (Note 1)	status of and causes to deviations
	Item			Summary	from Sustainable Development Best Practice Principles for TWSE/TPEx Listed Companies
				reduced by digitalization; the office temperature control is set with energy-saving light bulbs to achieve the purpose of energy saving and carbon reduction.	
(I)	Social Issues  Does the company have the relevant management policies and procedures stipulated in accordance with the relevant laws and regulations and international conventions on human rights?	*		conventions such as the "United Nations Global Covenant," "United Nations Universal Declaration of Human Rights," and "International Labor Organization Declaration on Fundamental Principles and Rights at Work;" respects the rights and interests of employees in the workplace; eliminates any form of discrimination, forced labor and other violations of human rights. All relevant labor regulations, employee appointment and dismissal, and remuneration comply with the Company's regulations of employee appointment management to protect the basic rights and interests of employees.	
	Has the company established and implemented reasonable measures for employee benefits (including: remuneration, holidays and other benefits), and appropriately reflect the business performance or achievements in the employee remuneration?			(II)The Company specifies various employee welfare measures. All employees are provided with meals subsidies during working hours, and entitled to labor insurance, national health insurance, group insurance, wedding allowance, childcare allowance, birthday gift money, festival gift money, and children's education grants and education scholarships, among other benefits; the Employee Welfare Committee is also established. To ensure the retirement rights of the employees opted the old pension system, the Company contributes 2% of the total salary as a retirement fund every month, and deposits such in a dedicate account in the name of the Labor Retirement Reserve Supervisory Committee in the Trust Department of Bank of Taiwan; 6% is contributed for the employees under the new system as the labor pension to their personal account in the Labor Insurance Bureau. The Company calculates and pays wages, working hours, leaves, pensions, labor and national health insurance, occupational disaster compensation to employees pursuant to labor laws and regulations. According to the Company's Articles of Incorporation, the Company distributes no less than 1% of profit before tax as remuneration to employees. For	(II)Conformed to the Sustainable Development Best Practice Principles for TWSE/TPEx Listed Companies

				Progress (Note 1)	status of and causes to deviations
	Item			Summary	from Sustainable Development Best Practice Principles for TWSE/TPEx Listed Companies
(III)	Does the company provide employees with a safe and healthy work environment, and provide safety and health education to employees regularly?	<b>~</b>		relevant measures, please refer to the Company's website.  The Company's remuneration policy is based on personal abilities, contribution to the Company, and performance, which are positively correlated with business performance.  (III) The Company regularly organizes employee health examinations, on-site health services, disaster prevention drills, and labor safety and health education and training, to cultivate employees' ability to respond to emergencies and self-management of health and safety. The Company also stipulates the emergency response operation process to cope with the emergencies arising from operating activities, to ensure that employees have a safe and	(III)Conformed to the Sustainable Development Best Practice Principles for TWSE/TPEx Listed Companies.
(IV)	Does the company establish effective training programs for employee's career development?		<b>√</b>	healthy working environment.  (IV) The Company sends employees to attend training courses from time to time, from on-the-job guidance to technical	(IV)Conformed to the Sustainable Development Best Practice Principles for TWSE/TPEx Listed Companies.
(VI)	Does the company comply with relevant laws and international standards regarding customer health and safety with respect to its product and service, customer privacy, marketing and labeling; formulate relevant policies and complaint procedures for consumer or customer rights protection?  Has the company established supplier management policies demanding compliance with relevant regulations and their execution status regarding issues such as environmental, occupational safety, and health or labor	✓		<ul> <li>(V) The Company has set up a section for stakeholders on the website and dedicated personnel has been assigned to handle questions in relation to customers as a means to protection the rights of consumers. The Company continues to update and comply with relevant laws and regulations, and internal standards.</li> <li>(VI) The Company has not established relevant policies, however, domestic and overseas suppliers have mostly had a long-term business relationship with the Company, and all products comply with laws and regulations.</li> </ul>	(V)Conformed to the Sustainable Development Best Practice Principles for TWSE/TPEx Listed Companies.  (VI)Formulation of applicable policies will be discussed.
V.	rights?  Has the Company referred to the internationally accepted reporting standards or guidelines to prepare reports, such as ESG reports that discloses the Company's non-financial information? Have the reports mentioned previously obtained the assurance of third party	<b>✓</b>		The company has already prepared a sustainability report in 2022 and will provide a complete report by September 30, 2023. The current sustainable report is the first sustainable report prepared; and the verification unit has limited capacity for verification, so the verification cannot be scheduled.	The sustainability report will be provided on September 30, 2023. The verification unit has limited capacity for verification, so the verification cannot be scheduled.

				Progress (Note 1)	status of and causes to deviations			
	Item		3.7		from Sustainable Development Best			
		Yes	No	Summary	Practice Principles for TWSE/TPEx			
Ĺ					Listed Companies			
	verification?			Currently, the assurance report and guarantee opinion from the	Because the third-party verification			
					is not a mandatory requirement,			
					verification commission is not			
					currently considered.			
Ī	VI. If the company has its own sustainable development code in a	ccorda	nce wit	th the Sustainable Development Best Practice Principles for TW	SE/TPEx Listed Companies, please			
	note their implementation and differences between the two:							
	The company has been studying and formulating its sustainable development code of practice and related regulations.							
	VII. Other important information helpful to understand the implementation of sustainable development:							

List of donations by FRG for community participation, social contribution, social service, social welfare at amount over NT\$600,000 in 2022:

1. Donation to Formosan Rubber Charity Foundation

NT\$7,500,000

2. Donation made to the academic research funding of molecular cardiology and cell medicine at Taipei Medical University Hospital

NT\$600,000

- Note 1: Regarding implementation progress checked by "Y": please note important policies, strategies, measures adopted and their implementation situation; if "No", please note reasons and status in the "deviations from Sustainable Development Best Practice Principles for TWSE/TPEx Listed Companies" section along with program to execute relevant policies, strategies and measures in the future. However, regarding promotion items 1 and 2, the TWSE/TPEx listed companies shall describe the governance and supervision framework of sustainable development, including but not limited to management guidelines, strategy and goal establishment, and review measures. The Company's risk management policies or strategies for environmental, social and corporate governance issues related to operations, and its assessment status shall be specified as well.
- Note 2: The principle of materiality refers to environmental, social and corporate governance issues with significant impact on the company's investors and other stakeholders.
- Note 3: See cases of best practices displayed on the website of Corporate Governance Center by TWSE for disclosure methods.

(VII-I)TWSE/TPEx listed companies shall disclose information related to climate: the Company are not disclosing for the time being.

(VIII)Status of performing honest business operations and the status of and causes to deviations from Honest Business Operations Best Practice Principles for TWSE/TPEx Listed Companies:

Listed Companies.				Implementation Status (Note 1)	Nonconformity to the Ethical
Evaluation Item		Yes	No	Summary	Corporate Management Best Practice Principles for TWSE/TPEx Listed Companies, and reasons thereof
I. (I)	Ethical Management Policies and Action Plans Has the company established an ethical management policy that has been passed by its Board of Directors, and clearly specified in its rules and external documents the ethical corporate management policies and the commitment by the Board of Directors and senior management on rigorous and thorough implementation of such policies and methods?			(I)The Company has not formulated ethical management policy, however the Company has strict rules upon internal managers (management level) in terms of ethics and self-disciplined. The Company uploads its policy of looking after employees trying its utmost to comprehend their feelings. In terms of the relationship between external manufacturers and customers, the Company adheres to its policy of transparency, fairness and being ethical, and subsidiaries are urged to do so.	Formulation of applicable ethical management policies or system will be discussed.
(II)	Has the company established a risk assessment mechanism against unethical behavior, analyzed and assessed business activities within their business scope on a regular basis which are at a higher risk of being involved in unethical behavior, and established prevention programs at least covering the preventive measures specified in Paragraph 2, Article 7 "Ethical Corporate Management Best Practice Principles for TWSE/TPEx Listed Companies"?			(II)The Company is in the process of formulating applicable ethical management policies or system. However, the Company has established effective accounting system and internal control system, and there shall not be any external account or reserved secret account. The systems should be reviewed at any time to ensure its design and effectiveness upon execution.	
(III)	Has the company specified operational procedures, behavioral guidelines, disciplines of violations, as well as an appeal system in the program against unethical behavior, and implemented such programs, and reviewed and revised the previous program on a regular basis?		<b>✓</b>	(III)The Company is in the process of formulating applicable ethical management policies or system.	
II. (I)	Implementation of Ethical Management Does the company evaluate the integrity of all counterparties it has business relationships with? Are there any integrity clauses in the agreements it signs with business partners?	<b>✓</b>		(I) Prior to having a business relationship with a counterparty, the Company shall take into consideration of their legality and goodwill, and the contract is advised to include ethical terms and conditions.	(I)It has met the requirements stipulated in the Ethical Corporate Management Best Practice Principles for TWSE/TPEx Listed Companies.
(II)	Has the company set up a dedicated responsible unit to promote corporate ethical management under the Board of Directors, and has such unit reported its execution in terms of ethical		✓		(II)Establishment of a dedicate unit for corporate ethical management will be

				Implementation Status (Note 1)	Nonconformity to the Ethical
	Evaluation Item	Yes	No	Summary	Corporate Management Best Practice Principles for TWSE/TPEx Listed Companies, and reasons thereof
(III)	management policy and preventive programs against unethical behaviors and the supervision status to the Board of Directors on a regular basis (at least once a year)?  Does the company have any policy that prevents conflict of interest, and channels that facilitate the reporting of conflicting interests?	~		(III) As a means to prevent conflict of interest, when a proposal at a given Board of Directors meeting concerns the personal interest of, or the interest of the juristic person represented by any of the directors, managerial officers, and other stakeholders attending or present at board meetings of the Company, the concerned person shall state the important aspects of the relationship of interest at the given board meeting. If his or her participation is likely to prejudice the interest of the company, the concerned person may not participate in discussion of or voting on the proposal and shall recuse himself or herself from the discussion or the voting, and may not exercise voting rights as a proxy for another director. The directors shall practice self-discipline and	discussed.  (III)It has met the requirements stipulated in the Ethical Corporate Management Best Practice Principles for TWSE/TPEx Listed Companies.
(IV)	Has the company established an effective accounting system and internal control system in order to implement ethical management, and propose relevant audit plans according to the assessment results of the risks of unethical behaviors, and review the compliance status—of the prevention of unethical behaviors, or entrust an account to carry out the review?	<b>✓</b>		must not support one another in improper dealings.  (IV) All units shall comply with the Company Act, Securities and Exchange Act, Business Entity Accounting Act and other relevant laws and regulations, and audit and internal rules which specify the compliance of employees.  Internal auditors shall inspect the implementation status of ethical management on an unscheduled basis in the form of a project.	(IV)It has met the requirements stipulated in the Ethical Corporate Management Best Practice Principles for TWSE/TPEx Listed Companies.
(V)	Does the company organize internal or external training on a regular basis to maintain business integrity?	<b>✓</b>		(V) Regular promotion is carried out, so that employees understand the Company's policy and consequences to a violation.	(V)It has met the requirements stipulated in the Ethical Corporate Management Best Practice Principles for TWSE/TPEx Listed Companies.
III.WI (I)	histleblowing system  Has the Company formulated a specific whistleblowing and reward system, established a convenient whistleblowing		<b>✓</b>	(I) The Company has not formulated any concrete whisteblowing and reward system. However, employees	(I)Formulation of concrete whistleblowing and reward

				Implementation Status (Note 1)	Nonconformity to the Ethical			
	Evaluation Item	Yes	No	Summary	Corporate Management Best Practice Principles for TWSE/TPEx Listed Companies, and reasons thereof			
	method, and assigned appropriate personnel to handle the party accused?			of the Company can make a report to the management or HR unit through communication channels such as the Company's internal website and the complain mailbox of the HR unit.	system will be discussed.			
(II)	Has the Company formulated standard operating procedures for investigation of reported cases, the follow-up measures to be taken after the investigation is completed, and a confidentiality mechanism?		✓	(II) Although the Company has not formulated relevant operational procedures and confidentiality mechanism, the Company handles reports with confidentiality.	(II)Formulation of relevant operational procedures and confidentiality mechanism will be discussed.			
(III)	Has the company taken appropriate measures to protect the whistle-blower from suffering any consequences of reporting an incident?	✓		(III)The Company protects the identity of the whistleblower.	(III)It has met the requirements stipulated in the Ethical Corporate Management Best Practice Principles for TWSE/TPEx Listed Companies.			
1	Strengthening of Information Disclosure Does the company have the contents of ethical corporate management and its implementation disclosed on the website and MOPS?	<b>~</b>		www.frg.com.tw.	It has met the requirements stipulated in the Ethical Corporate Management Best Practice Principles for TWSE/TPEx Listed Companies.			

regulations as well as measures. Various employee rules have been formulated to ensure the implementation of ethical management and law compliance. Note 1: Regardless of clicking "yes" or "no", it should be explained in the summary field.

(IX) Regarding company with established corporate governance code and relevant regulations: disclose its inquiry method: none.

- (X) Disclose other important information helpful in enhancing the understanding of the operation of corporate governance together:
  - 1. See Item (16) of Section III of "Risk Management Policy and Organizational Structure of Formosan Rubber Group Inc."
  - 2. Further education of corporate governance for managerial officers and chief internal auditor:

			Date of the Con	tinuing Education				Whether the	
Title	Name	Date of Appointment	From	То	Organizer	Course Name	Hours of Course	Continuing Education Meets the Requirements (Note 1)	
			2022/11/14	2022/11/14	Taiwan Stock Exchange	Cathay Sustainable Finance and Climate Change Summit Forum (afternoon session)	3		
President	Hsu Zhen- Ji	2022/06/14	2022/12/13	2022/12/13	Taiwan Corporate Governance Association	Trends and risk management of digital technology and artificial intelligence	3	Yes	
			2022/12/16	2022/12/16	Taiwan Corporate Governance Association	Understand the related party transactions and non-arm-length transactions from the practice			
Audit Officer	Ou, Chia-	2021/01/01	2022/10/18	2022/10/18	Securities and Futures Institute	Competent authorities require the establishment of legal compliance audits for "Statutory Officers and Personnel"	6	Yes	
	Bao		2022/11/15	2022/11/15		How do auditors write an impactful audit report	6		
Chief accounting officer	Shi Ming- De	2010/02/01	2022/08/25	2022/08/26	Accounting Research and Development Foundation	Advanced training course for accounting supervisors of issuers, securities firms, and stock exchanges	12	Yes	
			2022/04/15	2022/04/15	Accounting Research and Development Foundation	Discussion of How Independent Directors Properly Exercising Their Powers from the Responsibilities of the Securities and Exchange Act - and the Audit Committee	3		
			2022/04/27	2022/04/27		Read the TCFD report: Grasp the Key Points of Information	3		
Chief corporate governance	Shi Ming-	2021/06/30	2022/05/20	2022/05/20	Securities and Futures Institute	2022 Insider Trading Prevention Promotion Conference	3	Yes	
officer	De		2022/05/30 2022/05/30		How the Board of Directors and Senior Executives Review the ESG Sustainability Report				
			2022/05/31	2022/05/31	Accounting Research and Development Foundation	How to Exeter the Function of Corporate Governance Officer Effectively - and the Discussion Regarding the Managerial Officers' Legal Responsibility	3		

(Note 1) Whether continuing education hours, scope of continuing education, continuing education system, arrangement of continuing education and disclosure of information are in compliance as required in the "Regulations Governing Establishment of Internal Control Systems by Public Companies".

3. Continuing Education for Directors:

			Date of the	Continuing				Whether the
				cation				Continuing
Title	Name	Date of Appointment	From	To	Organizer	Course Name	Hours of Course	Education Meets the Requirements (Note 1)
	Hsu		2022/11/09	2022/11/09	Taiwan Institute for Sustainable Energy	2022 The 5th GCSF Global Enterprise Sustainability Forum		(= 1000 =)
Chairperson	Zhen- Tsai	2022/06/08	2022/11/14	2022/11/14	Stock Exchange	Cathay Sustainable Finance and Climate Change Summit Forum (all sessions)	7	Yes
D:	11		2022/11/14	2022/11/14	Stock Exchange	Cathay Sustainable Finance and Climate Change Summit Forum (afternoon session)		
	Hsu Zhen-Ji	2022/06/08	2022/12/13	2022/12/13	Taiwan Corporate Governance Association	Trends and risk management of digital technology and artificial intelligence	9	Yes
riesident	ZHCH-J1		2022/12/16	2022/12/16	Taiwan Corporate Governance Association	Understand the related party transactions and non-arm-length transactions from the practice		
Representative of juristic-	Hsu Zhen-	2022/06/08	2022/10/19	2022/10/19	TWSE	2022 Promotional Session for Insider Equity Trading and Legal Compliance for Listed Companies	6	Yes
person director	Xin	2022/00/08	2022/10/06	2022/10/06	Securities and Futures Institute	Discussion of Independent Directors and Audit Committee from Court Practical Cases	7 °	ies
Representative			2022/07/26	2022/07/26		[Serial courses of criminal cases of corporate governance] Unveil the secret of "insider trading"		
of juristic- person director	Hsu Wei-Zhi	2022/06/08	2022/08/05	2022/08/05	Taiwan Corporate Governance Association	The coming of the strongest supervision era of personal data - discussion about the latest personal data supervision trends in Taiwan, EU, and China	6	Yes
Representative of juristic-	Lin Kun-	2022/06/08	2022/09/16	6 2022/09/16 Taiwan Corporate Governance Association		[Serial courses of criminal cases of corporate governance] Analysis of digital investigations for material criminal finance cases	6	Yes
	Rong	2022/00/08	2022/08/02 2022/08/02 Securities and Futures Institute		Securities and Futures Institute	Technology Development and Business Opportunities of Electric Vehicles and Smart Vehicles		1 es
			2022/07/26	2022/07/26		[Serial courses of criminal cases of corporate governance] Unveil the secret of "insider trading"		
Representative	Chu,		2022/09/16 2022/09/16	Taiwan Corporate Governance Association	[Serial courses of criminal cases of corporate governance] Analysis of digital investigations for material criminal finance cases			
of juristic- person	Lung- Tsung	2022/06/08	2022/09/23	2022/09/23	Talwan Corporate Governance Association	The Bigbang of Virtual Worlds: the Future of Development for the Metaverse and Cryptocurrency Blockchain	15	Yes
director	Toung		2022/10/25	2022/10/25		Interpretation of Important Judgments on Corporate Governance: Centering on Directors' Responsibilities		
			2022/10/19	2022/10/19	TWSE	2022 Promotional Session for Insider Equity Trading and Legal Compliance for Listed Companies		
			2022/07/07	2022/07/07	TWSE	Promotional seminar for the Sustainable Development Roadmap with Industrial Themes		
Independent director	Xiao Sheng-	2022/06/08	2022/08/30	2022/08/30	Taiwan Corporate Governance Association	Discussion for the Evaluation and Execution of Investment Mergers and Acquisitions from a Legal Perspective	8	Yes
	Xian		2022/09/27	2022/09/27	Tarwan Corporate Governance Association	How an Audit Committee Read and Use Audit Quality Indicators (AQIs)		
			2022/07/13	2022/07/13	TWSE	Promotional seminar for the Sustainable Development Roadmap with Industrial Themes	1	
Independent director	Wu Chun- Lai	2022/06/08	2022/09/06	2022/09/06	Taiwan Corporate Governance Association	[ESG Series Advanced Courses] The Real Value Created by Circular and Low-Carbon Innovation - See Through the Circular Economy and Governance		Yes
			2022/09/30	2022/09/30		Variables to the International Order and Responses of Corporate Governance		ı <b>J</b>
			2022/07/13	2022/07/13	TWSE	Promotional seminar for the Sustainable Development Roadmap with Industrial Themes		
Indonor done	T		2022/09/27	2022/09/27	Taiwan Corporate Governance Association	How an Audit Committee Read and Use Audit Quality Indicators (AQIs)	]	1
Independent director	Lorraine Yao	2022/06/08	2022/10/14	2022/10/14	· · · · · · · · · · · · · · · · · · ·	2022 Insider Trading Prevention Promotion Conference (online promotional session)	12	Yes
director	1 40		2022/11/09	2022/11/09	Taiwan Institute for Sustainable Energy 會	2022 The 5th GCSF Global Enterprise Sustainability Forum	1	
			2022/11/11	2022/11/11	Taiwan Corporate Governance Association	Protection of trade secrets and practice of fraud detection and prevention		

(Note 1): Whether continuing education hours, scope of continuing education, continuing education system, arrangement of continuing education and disclosure of information are in compliance as required in the "Directions for the Implementation of Continuing Education for Directors and Supervisors of TWSE/TPEx Listed Companies."

4. Procedures for Handling Material Inside Information:

#### Procedures for Handling Material Inside Information Formosan Rubber Group Inc.

#### **Article 1 (Purpose of these Procedures)**

These Procedures are specially adopted to establish sound mechanisms for the handling and disclosure of material inside information by the Company, in order to prevent improper information disclosures and to ensure the consistency and accuracy of information released by the Company to the public.

# Article 2 (Material inside information shall be handled in accordance with applicable laws and regulations and these Procedures)

The Company handles and discloses internal material information pursuant to relevant laws, orders, and regulations of the Taiwan Stock Exchange, as well as the operational procedures, or after further evaluation of the materiality, any decision or event affecting the Company's finances, business, shareholders' equity or securities prices materially, the material information shall be released as soon as possible within the timeframe required laws.

# **Article 3 (Scope of application)**

These Procedures shall apply to all directors, managerial officers, and employees of this Corporation.

This Corporation shall ensure that any other person who acquires knowledge of this Corporation's material inside information due to their position, profession, or relationship of control shall comply with the applicable provisions of these Procedures.

# **Article 4 (Scope of material inside information)**

For the purposes of these Procedures, the term "material inside information" refers to information that, with reference to the Securities and Exchange Act, other applicable laws and regulations, and the applicable rules and regulations of the TWSE or the TPEx, is defined as material inside information by the responsible unit in charge of handling of such information and is further approved by a resolution of the Board of Directors.

## Article 5 (Responsible unit in charge of the handling of material inside information)

The Company has assigned the management division as the responsible unit with handling material inside information. The unit shall have the following functions and authorities:

- I. Responsibility for formulating the drafts of these Procedures and any amendments to them.
- II. Responsible for handling internal material information processing operations and operations of evaluation, review, approval, and release related to the operational procedures. Electronical approval is only permitted for emergencies, non-business hours, or natural disasters of force majeure, otherwise, the "approval of material information release" shall be documented in writing and reported to the president for approval of action. If the evaluation or approval is done electronically, such shall be archived in written documents afterwards. The previous evaluation records, approval documents and related materials shall be retained for at least five years.
- III. Responsibility for receiving reports on unauthorized disclosures of material inside information and formulation of corresponding measures.
- IV. Responsibility for designing a system for preserving all documents, files, electronic records, and other materials related to these Procedures.

V.Other activities related to these Procedures.

# **Article 6 (Confidentiality firewall operations - Personnel)**

The Company's directors, managerial officers, and employees shall exercise the due care and fiduciary duty of a good administrator and act in good faith when performing their duties, and shall sign confidentiality agreements.

No director, managerial officer, or employee with knowledge of material inside information of this Corporation may divulge the information to others.

No director, managerial officer, or employee of this Corporation may inquire about or collect any non-public material inside information of this Corporation not related to their individual duties from a person with knowledge of such information, nor may they disclose to others any non-public material inside information of this Corporation of which they become aware for reasons other than the performance of their duties.

# Article 7 (Confidentiality firewall operations - Documents and information)

Proper protection of confidentiality shall be given to files and documents containing the Company's material inside information when transmitted in written form. When transmitted by e-mail or other electronic means, such files and documents must be processed with appropriate security technology such as encryption or electronic signatures.

Files and documents containing the Company's material inside information shall be backed up and stored in a secure location.

#### **Article 8 (Operation of confidentiality firewalls)**

The Company shall ensure that the firewalls specified in the preceding two articles are established, and take

the following additional steps:

- I. Adopt adequate control measures for the firewalls and perform periodic testing.
- II. Enhance measures for custody and maintaining the secrecy of files and documents containing non-public material inside information of this Corporation.

# Article 9 (Confidentiality obligations of outside organizations and persons)

Any organization or person outside of this Corporation that is involved in any corporate action of this Corporation relating to a merger or acquisition, major memorandum of understanding, strategic alliance, other business partnership plans, or the signing of a major contract shall be required to sign a confidentiality agreement, and may not disclose to another party any material inside information of this Corporation's thus acquired.

# **Article 10 (Principles of disclosure of material inside information)**

The Company shall comply with the following principles when making external disclosures of material inside information:

- I. The information disclosed shall be accurate, complete, and timely.
- II. There shall be a well-founded basis for the information disclosure.
- III. The information shall be disclosed fairly.

# **Article 11 (Implementation of the spokesperson system)**

Any disclosure of the Company's material inside information, except as otherwise provided by law or regulation, shall be made by this Corporation's spokesperson, or by a deputy spokesperson acting in such capacity in a confirmed sequential order. When necessary, the disclosure may be made directly by a responsible person of this Corporation.

The Company's spokesperson or deputy spokesperson shall communicate to outside parties only information within the scope authorized by the Company, and no personnel of the Company's other than those serving as the Company's responsible person, spokesperson, or deputy spokesperson may disclose any material inside information of the Company's to outside parties without authorization.

# **Article 12 (Record of disclosure of material inside information)**

The Company shall keep records of the following in respect of any disclosure of information to outside parties:

- I. The person who discloses the information, the date, and the time.
- II. How the information is disclosed.
- III. What information is disclosed.
- IV. What written material is delivered.
- V. Any other relevant details.

Application form for public announcements: please see Table 1 and Table 2

#### Article 13 (Response to false media coverage)

If a media agency releases information that is in any respect inconsistent with material information disclosed by this Corporation, the Company shall promptly issue a clarification on the Market Observation Post System (MOPS) and request the media agency to correct the information.

#### **Article 14 (Reporting of unusual events)**

Any director, managerial officer, or employee of the Company that becomes aware of any unauthorized disclosure of the Company's material inside information shall report to the responsible unit and the internal audit department of the Company as soon as practicable.

Upon receipt of a report made pursuant to the preceding paragraph, the responsible unit shall formulate corresponding measures. When necessary, it may invite members from the internal audit and other departments to meet for discussion of the measures, and shall keep a record of the results of the measures for future reference. The internal auditors shall also perform such audits as their duties may require.

#### **Article 15 (Disciplinary measures)**

The Company shall take measures to discover those responsible and take appropriate legal action against any personnel under either of the following circumstances:

- I. Personnel of the Company disclose material inside information without authorization to any outside party, or otherwise violate these Procedures or any other applicable law or regulation.
- II. A spokesperson or deputy spokesperson of this Corporation communicates to any outside party any information beyond the scope authorized by the Company, or otherwise violates these Procedures or any other applicable law or regulation.

If any person outside the Company divulges any material inside information of the Company, thereby causing damage to any property or interest of the Company, the Company shall pursue appropriate measures to hold the person divulging the information legally liable.

# **Article 16 (Internal controls)**

These Procedures shall be incorporated into the Company's internal control system. The internal auditors shall keep themselves regularly informed of the status of compliance with these Procedures and shall prepare

related audit reports, so as to ensure full implementation of the procedures for handling material inside information.

# Article 17 (Awareness campaigns)

At least once per year, the Company shall conduct educational campaigns to promote awareness among all directors, managerial officers, and employees with respect to these Procedures and related laws and regulations.

The Company shall also provide educational campaigns to new directors, managerial officers, and employees in a timely manner.

# Article 18

These Procedures, and any amendments to them, shall be implemented upon approval by the Board of Directors.

# Article 19

These Operational Procedures were formulated on June 9, 2011

The Operational Procedures were amended on March 15, 2023.

(XI)The progress of the internal control system implementation of shall disclose the following matters:

1. Internal Control Statement:

Formosan Rubber Group Inc. Internal Control Statement

Date: March 15, 2023

Based on the results of self-assessment according to FRG's internal control system in 2022 is hereby declared as follows:

- I. FRG confirms that the establishment, implementation and maintenance of the internal control system is the responsibility of the company's board of directors and managerial officers, and the company has established such a system. It is aimed to reasonably ensure the achievement of effectiveness and efficiency of operations (including profit, performance, and asset security), reporting reliability, timeliness, transparency, and compliance with relevant norms and regulations.
- II. The internal control system has its inherent limitations. Regardless its perfectness, what is can do is nothing more than meeting the said goals in acceptable level, let alone its effectiveness will go in line with changing environment and circumstances. The internal control system of FRG comes with built-in self-monitoring; that is, any deficiencies once identified, immediate steps will be exercised to remedy them.
- III. FRG determines effectiveness of its internal control system's design and execution according to criteria set by the "Regulations Governing Establishment of Internal Control Systems by Public Companies" (hereinafter referred to as "the Regulations"). Criteria of internal control system set by the Regulations are management control process specific and come in five dimensions: 1. Control environment, 2. Risk assessment, 3. Control operations, 4. Information and communication, and 5. Supervision of operations. Each element further encompasses several sub-elements. Please refer to "the Regulations" for details.
- IV. FRG employs these criteria to assess effectiveness of design and performances of internal control system.
- V. Results of the said assessment on the internal control system by FRG on December 31, 2022 (including the supervision and management of subsidiaries) is valid for telling the achievement level and status of operation effectiveness and efficiency in a reliable, timely, transparent manner, it also is compliant with relevant norms and regulations goals in terms of effectiveness of internal control system's design and execution. That is, it can reasonably ensure the achievement of the said goals.
- VI. This statement will be part of the company's annual report and prospectus, and will be made public. In case of any false, concealment or other illegal circumstances in the said public information, FRG may subject to legal liabilities under Articles 20, 32, 171 and 174 of the Securities and Exchange Act.
- VII. This statement has been approved by the board of directors of FRG on March 15, 2023; among the 8 directors present, none of them have objections and all agree with the content of this statement, we hereby declare so.

Formosan Rubber Group Inc.

Chairman: Hsu Zhen-Tsai (Signature)

General Manager: Hsu Zhen-Ji (Signature)

- 2. If an accountant is entrusted to perform a special audit on the internal control system, the audit report shall be disclosed: None.
  - (XII)If there has been any legal penalty against the company or its internal personnel, or any disciplinary penalty by the company against its internal personnel for violation of the internal control system, during the most recent fiscal year or during the current fiscal year up to the publication date of the annual report, where the result of such penalty could have a material effect on shareholder equity or securities prices, the annual report shall disclose the penalty, the main shortcomings, and condition of improvement: none.
  - (XIII)Important resolutions of the shareholders' meeting and the board of directors from the beginning of last to the publication date of the annual report:
    - 1. Review of the execution of the resolutions of the shareholders meeting:

      The matters resolved by the **previous shareholders meeting on June 8, 2022** have all been enforced according to the resolution; the review of the execution is as follows:

	emoreed according to the resolution, the	IC ICV	
	Important resolutions		Execution review
1.	Ratified the company's 2021 annual business report and financial statement.		The proposal was passed as proposed by the shareholders present at the meeting.
2.	Ratified the company's 2021 earnings distribution proposal.		The motion was passed without objections after the chair consulted with all attending directors.  Ex-dividend date set on July 9, 2022, cash dividends distribute on July 28, 2022, cash dividend per share:  NT\$1.2; allotment completed as scheduled.
3.	Motion of amendments to part of the provisions of the Company's "Article of Incorporation" has been approved.	3.	The proposal was passed as proposed by the shareholders present at the meeting.
4.	Ratify the proposal to amend some of the provisions of the Company's "Rules of Procedure for Shareholders' Meetings".		The proposal was passed as proposed by the shareholders present at the meeting.
5.	Ratify the proposal to amend some of the provisions of the company's "Operational Procedures for Acquisition or Disposal of Assets".	5.	The proposal was passed as proposed by the shareholders present at the meeting.
6.	Election of the 21st Board of Directors.	6.	The change has been registered at the Ministry of Economic Affairs on June 24, 2022.
7.	Motion of lifting the restriction to engage in competitive conduct for newly elected directors and their representative has been approved.	7.	The proposal was passed as proposed by the shareholders present at the meeting.

2. Important resolutions of the Board of Directors' meeting:

	solutions of the Board of Directors' meeting:	T
Date of important resolutions	Important discussions	Resolution
The 25th meeting of the 20th board of directors (2022.01.25)	<ol> <li>Changes to endorsements/guarantees for the investment project of 950 Market Street, San Francisco.</li> <li>Motion of credit limit with corresponding banks.</li> <li>Changes to investment targets of overseas financial assets.</li> </ol>	After the motion has been delivered to the Audit Committee for review, it was approved by all attending directors without any dissenting opinion.     The motion has been approved by all attending directors without any dissenting opinion.     The motion has been approved by all attending directors without any dissenting opinion.
	Annual business report and financial statement (2021).	After the motion has been delivered to the Audit Committee for review, it was approved by all attending directors without any dissenting opinion, and was submitted for recognition at the shareholders meeting.
	Remuneration of directors and remuneration distribution of employees (2021).	After deliberated by the Remuneration Committee, the proposal was passed as proposed without objection from directors present at the meeting, and reported to the shareholders' meeting.
The 26th meeting of the 20th board of directors	3. Earnings distribution plan (2021).	After the motion has been delivered to the Audit Committee for review, it was approved by all attending directors without any dissenting opinion, and was submitted for recognition at the shareholders meeting.
(2022.03.18)	Matters related to convening the regular shareholders' meeting (2022).     Re-election of the 21st Board of Directors.	The motion has been approved by all attending directors without any dissenting opinion.
		The proposal was passed as proposed without objection from directors present at the meeting; submit to the shareholders' meeting
	Nomination of candidates for the 21st session of directors (including independent directors).	for election.  6. The motion has been approved by all attending directors without any dissenting opinion.
	Motion of lifting the restriction to engage in competitive conduct for newly elected directors and their representative.	
		attending directors without any dissenting

Date of important resolutions	Important discussions	Resolution
Date of important resolutions	Dragon boat festival bonus (2022) of FRG and Banjian	opinion, and submitted for discussion in the
	subsidiary.	shareholders meeting.
		After deliberated by the Remuneration     Committee, the proposal was passed as
		proposed without objection from directors
	9. Motion of performance, reward and punishment for each	present at the meeting.
	department and project in 2021.	O A Good Jilly and all heads Barrers and an
		After deliberated by the Remuneration     Committee, the proposal was passed as
	10. Incentive of advance in corporate governance assessment and e-	proposed without objection from directors
	invoice project.	present at the meeting.
		10. After reviewed by the Compensation and Remuneration Committee along with
		adjustment recommendation, the proposal was
	11. Year-end bonus of general auditor (2021).	passed as proposed without objection from
		directors present at the meeting 11. After deliberated by the Remuneration
		Committee, the proposal was passed as
	12. Motion of appointed CPAs' fees.	proposed without objection from directors
		present at the meeting.  12. After the motion has been delivered to the
		Audit Committee for review, it was approved
	13. 2021 internal control system statement.	by all attending directors without any
		dissenting opinion.
		13. After the motion has been delivered to the Audit Committee for review, it was approved
	14. Total amount authorized for investment in shares of	by all attending directors without any
	TWSE/TPEx listed companies	dissenting opinion.
	15. Amends some of the provisions of the "Articles of Association".	14. The motion has been approved by all attending directors without any dissenting
	To the second of the provisions of the first second of the	opinion.
	16. Motion of amendments to part of the provisions of the	15. The motion has been approved by all attending directors without any dissenting
	Company's "Rules of Procedure for Shareholders Meetings".	opinion, and submitted for discussion in the
		shareholders meeting.
	17. Motion of amendments of part of the Company's "Operational	16. The motion has been approved by all attending directors without any dissenting
	Procedures for "Acquisition or Disposal of Assets" has been	opinion, and submitted for discussion in the
	approved.	shareholders meeting.
	18. Revise some provisions of the "Code of Practice on Corporate	17. The motion has been approved by all attending directors without any dissenting
	Governance".	opinion, and submitted for discussion in the
		shareholders meeting.
		18. The motion has been approved by all attending directors without any dissenting
		opinion.
	Consolidated financial report of Q1 2022.	After the motion has been delivered to the
The 27th meeting of the 20th board of		Audit Committee for review, it was approved by all attending directors without any
directors		dissenting opinion.
(May 10, 2022)	2. Proposal of loan application for the land of Kaohsiung	2. The motion has been approved by all
	Ambassador Hotel.	attending directors without any dissenting
	Election of the Chairman of the 21st Board of Directors.	All attending directors approved to elect Mr.
		Hsu Zhen-Tsai as the Company's chairman.
	2. Appointment of the President	2. The motion has been approved by all
The 1st extraordinary meeting of the		attending directors without any dissenting opinion.
21st board	3. Proposal of the appointment of the Company's 5th Remuneration	
(June 14, 2022)	Committee members.	3. Independent Directors, Hsiao Sheng-Xian, Wu Chun-Lai, and Lorraine Yao recused
		themselves due to conflict of interest; the
		remaining attending directors passed the
	Proposal of the 25th treasury shares buy back	motion without any dissent opinion.  1. After the motion has been delivered to the
	1. Troposal of the 25th deastry shares buy back	Audit Committee for review, it was approved
		by all attending directors without any
	2. Proposal of contracting now worshouse construction in 7	dissenting opinion.
	Proposal of contracting new warehouse construction in Zone A,     Longtan Smart Park, and the appointment of the architect.	After the proposal has been delivered to the Audit Committee for review, it was approved
	,	by all attending directors without any
		dissenting opinion, except Director Hsu Wei-
The 1st meeting of the 21st board of	3. Motion of the Company's 21th Board of Directors, members of	Chi recused himself as he was a related party.  3. Upon the deliberation of the Remuneration
directors (July 1, 2022)	the Remuneration Committee and members of the Audit	Committee, Independent Directors, Hsiao
(July 1, 2022)	Committee.	Sheng-Xian, Wu Chun-Lai, and Lorraine Yao
		recused themselves due to conflict of interest; the remaining attending directors passed the
		motion without any dissent opinion.
	4. Proposal to adjust the Company's organization and posts of	4. For the reappointment of the Remuneration
	senior management (remuneration included)	Committee and the finance officer, after the deliberation of the Audit Committee, except
		that Bao Shi-Rong was reappointed as the
		finance officer, and Lin Shi-Zhe was intended

Date of important resolutions	Important discussions	Resolution
		to be appointed as Adviser, Chairman, Hsu Zhen-Tsai, President, Hsu, Zhen-Ji, Directors Hsu, Zhen-Zhong, Hsiao Zheng-Zhong, Huang Hui Xian, Cheng Sheng Yuan, Bao Shi- Rong and Lin Shi-Zhe recused themselves, and Director, Hsu Wei-Chi served as an acting chair; all other attending directors approved
	5. Proposal to establish the "Investment Decision-Making Committee" and the "Charter of Investment Decision-Making Committee."	the proposal as proposed without dissent.  5. After deliberated by the Remuneration Committee, the proposal was passed as proposed without objection from directors
	6. Proposal to establish the management regulations for "Fund Utilization and Investment and Trading of Domestic Shares."	present at the meeting. 6. After deliberated by the Remuneration Committee, the proposal was passed as proposed without objection from directors present at the meeting.
	<ol> <li>Proposal of appointment (and remuneration) of directors, supervisors, and consultants of the Company's subsidiary Banjian Development Co., Ltd.</li> </ol>	7. After reviewed by the Remuneration Committee, except that the term of office for the engaged advisor is amended to one year, the proposal was passed as proposed without
	Proposal of the remuneration of the corporate governance director.	objection from directors present at the meeting  8. After deliberated by the Remuneration Committee, the proposal was passed as proposed without objection from directors
	2021 Proposal to disburse the retained payment of the Production Department's performance project.	present at the meeting.  9. Upon the deliberation of the Remuneration Committee, except that Chairman, Hsu Zhen-Tsai, Hsiao Zheng-Zhong, Shi Ming-De, and Bao Shi-Rong recused, and Hsu Zhen-Ji served as an acting chair, all other attending directors approved the proposal as proposed without dissent.
The 2nd meeting of the 21st board of directors (August 12, 2022)	Consolidated financial report of Q2 (2022).	After the motion has been delivered to the     Audit Committee for review, it was approved by all attending directors without any dissenting opinion.
	<ol><li>Proposal to invest NT\$300 million in the domestic TWSE/TPEx listed shares.</li></ol>	S .
	Proposal to authorize the subscription in the cash capital increase of Material-KY	3. After deliberated by the Investment Decision- Making Committee, the proposal was passed as proposed without objection from directors
	<ol> <li>Proposal to appoint consultants of the Company's subsidiary Banjian Development Co., Ltd.</li> </ol>	present at the meeting.  4. After deliberated by the Remuneration Committee, the proposal was passed as proposed without objection from directors
	<ol><li>The semi-annual settlement of the performance reward and punishment case of the manufacturing department and the warehousing and logistics department.</li></ol>	present at the meeting.  5. After deliberated by the Remuneration Committee, the proposal was passed as proposed without objection from directors present at the meeting.
The 3rd meeting of the 21st board of directors (September 27, 2022)	(Only reports were made in the meeting, without any discussion)	(Not applicable)
The 4th meeting of the 21st board of directors (October 21, 2022)	Proposal to determine the base date of capital decrease for cancelling the 25th treasury shares.	After the motion has been delivered to the Audit Committee for review, it was approved by all attending directors without any dissenting opinion.
	<ol><li>Proposal where the subsidiary, FRG US Corp. intended to increase the capital of Trimosa holdings LLC.</li></ol>	The proposal was deferred to the next meeting upon the resolution of all directors as the information was insufficient and retained by the Audit Committee.
	3. Loan to subsidiary FRG US Corp.	The proposal was deferred to the next meeting upon the resolution of all directors as it was retained by the Audit Committee.
	Proposal to amend the Procedures for Asset Acquisition and Disposal	After the motion has been delivered to the Audit Committee for review, it was approved by all attending directors without any dissenting opinion.
	5. Proposal of new construction in Zone A of Longtan Smart Park.	After the motion has been delivered to the Audit Committee for review, it was approved by all attending directors without any dissenting opinion.
The 5th meeting of the 21st board of directors (November 8, 2022)	Consolidated financial report of Q3 (2022).	After the motion has been delivered to the Audit Committee for review, it was approved by all attending directors without any
	2. Independence assessment for attesting CPA.	dissenting opinion.  2. After the motion has been delivered to the Audit Committee for review, it was approved by all attending directors without any
	3. Proposal to increase the capital of the subsidiary FRG US Corp.	dissenting opinion. 3. After the motion has been delivered to the Audit Committee for review, it was approved by all attending directors without any
		dissenting opinion.

Date of important resolutions	Important discussions	Resolution
Date of important resolutions	Important discussions     Proposal where FRG US Corp. intended to increase the capital	4. After the motion has been delivered to the
	of Trimosa holdings LLC. and increase investment limit.	Audit Committee for review, it was approved
		by all attending directors without any
	5. Proposal of contracting new construction in Zone A of Longtan	dissenting opinion.  5. After the proposal has been delivered to the
	Smart Park.	Audit Committee for review, it was approved
		by all attending directors without any
		dissenting opinion, except Director Lin Kun-
		Rong recused himself as he was a related party.
	Donation to the Formosan Rubber Charity Foundation.	After reviewed by the Audit Committee,
		except that Hsu Zhen-Tsai, Hsu Zhen-Ji, and
		Hsu Zhen-Xin recused themselves from discussion and voting as they are related
		parties; the proposal was passed as proposed
		without objection from remaining directors
	2 D 16 11 (2022) CFDG 14 1 1	present at the meeting.
	2. Proposal for year-end bonus (2022) of FRG and the subsidiary, Banjian.	After deliberated by the Remuneration     Committee, the proposal was passed as
	Danjian.	proposed without objection from directors
		present at the meeting.
	Proposal to promote manager-level officers and their remunerations.	3. After deliberated by the Remuneration
	remunerations.	Committee, the proposal was passed as proposed without objection from directors
		present at the meeting.
	4. Proposal for remuneration of associate vice president, manager,	4. After deliberated by the Remuneration
	vice manager, and assistant managerial officer level (2023).	Committee, the proposal was passed as proposed without objection from directors
		present at the meeting.
	5. Proposal of 2023 audit plan.	5. After the motion has been delivered to the
The 6th meeting of the 21st board of directors		Audit Committee for review, it was approved by all attending directors without any
(December 23, 2022)		dissenting opinion.
	6. Business plan 2023 (budget presented by individual units).	6. The motion has been approved by all
		attending directors without any dissenting opinion.
	7. Appointment of consultants.	opinion.
		7. After deliberated by the Remuneration
		Committee, the proposal was passed as proposed without objection from directors
	8. Proposal of authorizing investment limit for the 2023 domestic	present at the meeting.
	TWSE/TPEx listed shares to the Company (Banjian included).	8. After deliberated by the Investment Decision-
		Making Committee, the proposal was passed
	9. Proposal to increase the investment limit of the subsidiary FRG	as proposed without objection from directors present at the meeting.
	US Corp. and increase its capital.	9. After the motion has been delivered to the
		Audit Committee for review, it was approved
	10. Proposal where FRG US Corp. intended to increase the	by all attending directors without any dissenting opinion.
	investment limit of Trimosa holdings LLC. and increase the	10. After the motion has been delivered to the
	capital.	Audit Committee for review, it was approved by all attending directors without any
		dissenting opinion.
	Motion of credit limit with corresponding banks.	The motion has been approved by all
		attending directors without any dissenting opinion.
	2. Proposal of authorization for the Company's 2023 investment	After deliberated by the Investment Decision-
The 7th meeting of the 21st board of	limit of overseas financial assets.	Making Committee, the proposal was passed
directors (February 17, 2023)	Motion of performance, reward and punishment for each	as proposed without objection from directors present at the meeting.
(, */, 2020)	department and project in 2022 (presented by each unit)	3. After deliberated by the Remuneration
		Committee, the proposal was passed as
		proposed without objection from directors present at the meeting.
	Annual business report and financial statements 2022.	After the motion has been delivered to the
		Audit Committee for review, it was approved
		by all attending directors without any dissenting opinion, and was submitted for
		recognition at the shareholders meeting.
	2. Remuneration of directors and remuneration distribution of	2. After deliberated by the Remuneration
	employees (2022).	Committee, the proposal was passed as proposed without objection from directors
The 8th meeting of the 21st board of		present at the meeting, and reported to the
directors	3 Proposal of the 2022 cash dividends poid from coming	shareholders' meeting. 3. After reviewed by the Audit Committee, the
(March 15, 2023)	Proposal of the 2022 cash dividends paid from earning distribution.	proposal was passed as proposed without
		objection from directors present at the
		meeting, and reported to the regular shareholders' meeting.
	4. Proposal of the Company's 2022 Earnings Distribution	4. After the motion has been delivered to the
		Audit Committee for review, it was approved
		by all attending directors without any dissenting opinion, and was submitted for
		recognition at the shareholders meeting.
	•	

Date of important resolutions	Important discussions	Resolution
	5. The proposal for return of paid-in capital in cash for capital	5. After reviewed by the Audit Committee, the
	reduction.	proposal was passed as proposed without
		objection from directors present at the meeting, and submitted to the regular
		shareholders' meeting for discussion.
	6. Matters related to convening the regular shareholders' meeting	6. The motion has been approved by all
	2023.	attending directors without any dissenting
		opinion.
	7. Dragon boat festival bonus (2023) of FRG and Banjian	
	subsidiary.	7. After deliberated by the Remuneration
		Committee, the proposal was passed as
	8. Motion of appointed CPAs' fees.	proposed without objection from directors present at the meeting.
	8. Wouldn'd appointed CPAs Tees.	8. After the motion has been delivered to the
		Audit Committee for review, it was approved
		by all attending directors without any
	9. 2022 internal control system statement.	dissenting opinion.
		9. After the motion has been delivered to the
		Audit Committee for review, it was approved
	10. Changes to endorsements/guarantees for the investment project	by all attending directors without any dissenting opinion.
	of 950 Market Street, San Francisco	10. After the motion has been delivered to the
	or 750 Warket Street, San Francisco	Audit Committee for review, it was approved
		by all attending directors without any
	11. Revise some provisions of the "Code of Practice on Corporate	dissenting opinion.
	Governance".	11. The motion has been approved by all
		attending directors without any dissenting
	12. Motion of amendments of part of the Company's "Procedures for Handling Material Inside Information."	opinion.
	·	12. The motion has been approved by all
	13. Motion of amendments to part of the provisions of the	attending directors without any dissenting
	Company's "Rules of Procedure for Board of Directors' Meetings".	opinion.
		13. The motion has been approved by all
		attending directors without any dissenting
		opinion.

(XIV) Outline of different opinions (in writing or on record) by directors on major resolutions passed by the Board of Directors from the beginning of last year to the publication date of the annual report:

None.

(XV) List of chairman, general manager, accounting supervisor, financial supervisor, internal audit supervisor, corporate governance supervisor, and R&D supervisor resigned resignation and

dismissed the beginning of last year to the publication date of the annual report

uisiiiisscu	the beginning of last.	year to the publication	date of the annual re	port
Title	Name	Date of	Date of	Reason of
		Inauguration	Discharged	Resignation or
				Discharge
Chief financial	Lin Shi-Zhe	2018/10/01	2022/07/01	Reappointment to
officer				other position

#### (XVI) Risk Management Policy and Organizational Structure of FRG:

#### (1) Description of the Company's risk management policy

1	The risk management policy has been enacted for the Company to strengthen internal control and improve corporate risk management, including risk detection, assessment, reporting and how to handle risks.,
2	The Company has set up a 3-level risk management organization. Specific operating method has been formulated from responsibilities of main departments—audit office—Board of Directors with a set goal of achieving risk control for all employees from all aspects.
3	The Company has set up a 3-level risk management organization (main departments—audit office—Board of Directors) and specific operating method has been formulated with a goal of achieving risk control for all employees from all aspects.
4	As a means to improve the transparency of information disclosure for "risk control", the Company discloses information in terms of its organization and operation of risk management policy, important risk assessments and risk management on the website and in the annual report as required by the competent authority.

#### (2) Important risk assessments for risk management

	0	Designated items for	0-1	External factors such as exchange rate, interest rate, inflation, law and politics, causing the risk of segment loss.	
--	---	----------------------	-----	---	--

	information disclosure		
	disclosure		
	Risk of	1-1	Poor quality of business or service. Compensation risk of delivery disputes (such as incompliance of specifications) or violation of the law (such as poison or infringement)
1	business or service	1-2	Compensation risk of business or service production process (such as environmental pollution or accidents)
		1-3	Risks directly or indirectly causes business or service loss due to misplacement of business or service personnel's duties/concurrent job/ salary/ assessment
	Risk of	2-1	Accounts receivable with insufficient guarantee or collection and payment
		2-2	Accumulated loss unrecognized this year
2	finance	2-3	Engaging in risk operation specified by the Securities and Exchange Bureau (such as lending funds to others, providing endorsement for others, financial operation of derivatives and related party transactions).
3	Risk of assets	3-1	Risks of disasters (such as fires or explosion) or natural disasters (such as floods, windstorms and earthquakes.
		3-2	Risks of vandalism or theft

#### (3) Organizational Operation of Risk Management

Organizational	Level 1	Level 2	Level 3
Risk Management			
Responsible	Main departments	Audit Office	Board of Directors
department			
Operation method	When carrying out daily control	When carrying out a risk self-	In terms of
	activities or self-assessments on annual		Organizational
	important risk assessment items,	operations or performing an annual	Risk Management
	departmental management risks, if	audit plans, if the operating risk	at Level 1 and
	occurrence estimates of management	estimate occurrence is moderate - high	Level 2, it is
	risks is moderate - high, such important		submitted to the
	risk assessment item and its measures	Management, such important risk	next year's internal
	to reduce operating risks shall be	assessment item and its measures to	control system
	reported to the Organizational Risk	reduce operating risks shall be	amendment and
		included in the next year's internal	audit plan
	shall be included in the next year's	control system amendment and audit	adjustment
	internal control system amendment.	plan adjustment. It shall also be	according to the
		reported to the Organizational Risk	risk management
		Management at Level 3.	items listed and
			shall be
			implemented upon
			approval.

#### V. Professional fees of the attesting CPAs:

Unit: NTD1,000

Name of the Accounting Firm	CPA name	Audit period	Audit Fee	Non-Audit Fee	Total	Remarks
Baker Tilly Clock & Co	Zhou Yin-Lai	2022.01.01~2022.12.31	1,540	540	2,080	
Clock & Co.	Lai Yongji	2022.01.01~2022.12.31				

(1) Assessment over the following non-auditing services rendered by Baker Tilly Clock & Co. in 2022 suggest that they will not affect the independence of the attesting CPA, and the related non-audit services are as following:

Non-audit services	Amount

1. Taxation attestation:	NT\$350,000
2. Review of the annual shareholders' meeting handbook and	NT\$30,000
shareholders' annual report	
3. The parent company only financial report and consolidated	NT\$160,000
financial report 2021 (English version)	

- (2) Replace CPA firm with auditing fees of the year after replacement lower than that of the year before: None.
- (3) Audit fees down more than 10% from the year before: None
- VI. Change of CPA: None.
- VII. Any of the Company's chairperson, president, or managerial officer in charge of finance or accounting held a position in the CPA's firm or its affiliates in the most recent year: None.

### VIII. Changes in shareholding and shares pledged by directors, managerial officers and shareholders with 10% shareholdings or more in most recent year and as of the publication date of the annual report

(I) Changes in shareholding by directors and managers and major Shareholders

		2	022	2023 up to April 11		
Title	Name	Net Change in Shareholding	Net Change in Shares Pledged	Net Change in Shareholding	Net Change in Shares Pledged	
Chairperson	Hsu Zhen-Tsai	1,822,542	0	0		
Director	Hsu Zhen-Ji	1,530,515	0	136,000	1	
Director	Hallmark Int'l Co., Ltd. (Dismissal date: June 8, 2022)	0	0	Not applicable	Not applicabl	
Director representative	Hsu Zhen-Xin (dismissed already)	14,000	0	Not applicable	Not applicabl	
Director	Ruifu Construction Co., Ltd.	0	0	0	1	
Director representative	Hsu Wei-Zhi	0	0	0	1	
Director	Hohe Construction Co., Ltd.	860,000	0	190,000		
Director representative	Lin Kun-Rong	0	0	0	1	
Director	He Min-Chuan (Dismissal date: June 8, 2022)	0	0	Not applicable	Not applicabl	
Director	Quanxinfeng Co., Ltd.	0	0	0		
Director representative	Hsu Zhen-Xin	0	0	0		
Director	Ascend Gear International Inc.	0	0	0		
Director representative	Chu, Lung-Tsung	0	0	0		
Independent director	Xiao Sheng-Xian	0	0	0	1	
Independent director	Chen Zhu-Sheng (Dismissal date: June 8, 2022)	0	0	Not applicable	Not applicabl	
Independent director	Wu Chun-Lai	0	0	0		
Independent director	Lorraine Yao	0	0	0		
President	Hsu Zhen-Ji	1,530,515	0	0	1	
Assistant managerial officer	Huang Hui Xian	0	0	0		
Assistant managerial officer	Hsiao Zheng-Zhong	0	0	0		
Managerial Officer	Hsiao Zheng-Zhong (dismissed already)	0	0	Not applicable	Not applicabl	
Managerial Officer	Huang Hui Xian (dismissed already)	0	0	Not applicable	Not applicabl	
Managerial Officer	Lin Shi-Zhe (dismissed already)	0	0	Not applicable	Not applicabl	
Managerial Officer	Cheng Sheng Yuan	0	0	0		
Chief financial officer	Lin Shi-Zhe (dismissed already)	0	0	Not applicable	Not applicabl	
Chief financial officer	Bao Shi-Rong	0	0	0		
Chief accounting officer	Shi Ming-De	0	0	0		
Others	Hsu Zhen-Tsai	0	0	0		
Major Shareholders	Ruifu Construction Co., Ltd.	0	0	0		

<sup>(</sup>II) Information on the equity transfer's counterpart being a related party: NA.

<sup>(</sup>III) Information on the equity pledge's counterpart being a concerned party: NA.

IX.Top 10 shareholders who are related parties, spouses, or within second-degree of kinship to each other:

Relationships among top-10 shareholders

Serial	Norm Older 1)	Shares Held In	n Own Name	Shares Held by Spouse and Underage Children		Number of Shares Held Under Another Person's Name		Names and Relationship of Top 10 Shareholders who are Related Parties, Spouses or Within Second-Degree of Kinship to Each Other (Note 3)		Remarks
number	Name (Note 1)	Number of Shares	Shareholding Percentage	Number of Shares	Shareholding Percentage	Number of Shares	Shareholding Percentage	Title (or Name)	Relation	Remarks
1	Ruifu Construction Co., Ltd.	34,070,754	10.10%	0	0%	0	0%	None	Not applicable	None
1	Representative: Hsu Zhen-Ji	4,597	0.00%	64,800	0.02%	0	0%	None	Not applicable	None
	Ascend Gear International Inc.	17,487,047	5.18%	0	0%	0	0%		Representatives of institutional	
2	Representative: Chen Hui-Jin	2,632,300	0.78%	3,509,200	1.04%	0	0%	Quanxinfeng Co., Ltd./Chengxi Hsu Mei-Lun	shareholders are relatives within second- degree of kinship Relatives by marriage	None
	Chengxi Investment Co., Ltd.	16,829,989	4.99%	0	0%	0	0%	O	Representatives of institutional	
3	Representative: Yang Xun-Wen	0	0%	0	0%	0	0%	Quanxinfeng Co., Ltd./Ascend Gear International Inc. Hsu Mei-Lun	shareholders are relatives within second- degree of kinship Relatives by marriage	None
4	Hohe Construction Co., Ltd.	15,536,726	4.61%	0	0%	0	0%	None	M ( P 11	N
4	Representative: Lin Kun-Rong	24,300	0.01%	0	0%	0	0%	None	Not applicable	None
5	Hsu Mei-Lun	9,596,720	2.84%	0	0%	0	0%	Chengxi/Quanxinfeng Co., Ltd./Ascend Gear International Inc.	Representatives of institutional shareholders are relatives within second- degree of kinship	None
	Quanxinfeng Co., Ltd.	8,943,410	2.65%	0	0%	0	0%	Chengxi/Ascend Gear	Representatives of institutional	
6	Representative: Hsu Zhen-Xin	2,810,912	0.83%	0	0%	0	0%	International Inc./ Xu Meilun	shareholders are relatives within second- degree of kinship	None
7	Ren-Yu Investment Limited	6,100,000	1.81%	0	0%	0	0%	None	Not applicable	None
8	Hsu Zhen-Tsai	5,212,130	1.55%	0	0 %	0	0%	Chengxi/Ascend Gear International Inc./Quanxinfeng Co., Ltd. Hsu Mei-Lun	Representatives of institutional shareholders are relatives within second- degree of kinship	None
9	Citi (Taiwan) Commercial Bank is entrusted with the custody of the Norges Bank Investment account	4,307,980	1.28%	0	0%	0	0%	None	Not applicable	None
10	JPMorgan Chase Bank Taipei Branch is entrusted with the custody of Vanguard Group Company Manager's Vanguard Global Market Stock Index Fund Special Account	4,084,135	1.21%	0	0%	0	0%	None	Not applicable	None

Note 1: List the top 10 shareholders. List both the titles of the shareholders and the names of the representatives for institutional shareholders.

Note 2: The calculation of proportion of shareholding shall be the holding by the person, spouse, and dependents or in the name of a third party separately.

Note 3: The aforementioned shareholders for disclosure shall include institutional shareholders and natural persons, with the relations between the shareholders as required by the Criteria for the Compilation of Financial Statements by Securities Issuers.

# X.Number of shares held and shareholding percentage of the Company, the Company's directors, supervisors, managerial officers and directly or indirectly controlled entities on the same investee:

Unit: Share; %; December 31, 2022

Invested Business (Note 1)  Invested Business (Note 1)  Invested Business (Note 1)  Invested Business (Note 1)  Investments by the Directors, supervisors, managerial officers, and companies directly or indirectly controlled by the Company	nent	
	Combined investment	
Shares/units Shareholding Percentage (%) Shares/units Shareholding Percentage (%) Shares/units Shareholding Percentage (%) Shares/units Shareholding Percentage (%)	cholding Percentage (%)	
Banjian Development Co., Ltd. 56,000,000 100.00 — 56,000,000	100.00	
Ruifu Development Co., Ltd. 48,260 48.26 42,160 42.16 90,420	90.42	
Fenghe Development Co., Ltd. 3,990,000 39.90 328,333 3.28 4,318,333	43.18	
Hohe Construction Co., Ltd. 7,597,927 26.20 16,334,355 56.32 23,932,282	82.52	
FRG US CORP. 9,126,000 - 9,126,000	100.00	
TRIMOSA HOLDINGS LLC (Note 2) 15,374,910(USD) 14.67 7,687,454(USD) 7.34 23,062,364(USD)	22.01	
KINGSHALE INDUSTRIAL LIMITÉD 9,999 99.99 – 9,999	99.99	
Formosan Chemical Ind. Corp. 22,516 2.25 – 22,516	2.25	
Formosan Glass & Chemical Industrial Co. 7,283 5.02 - 7,283	5.02	
Taiyang Co., Ltd. 111,395 1.24 — — 111,395	1.24	
Brightek Optoelectrnic Co., Ltd. 267,241 0.39 – 267,241	0.39	
Huaku Development Co., Ltd. 3,552,000 1.28 - 3,552,000	1.28	
Sinopac Financial Holdings Company Limited. 36,329,397 0.32 42,482,945 0.37 78,812,342	0.69	
Formosa Chemicals & Fibre Corporation 4,599,170 0.08 – 4,599,170	0.08	
ShineMore Technology Materials Co., Ltd. 579,125 1.22 59,125 0.12 638,250	1.34	
Formosa Plastics Corp. 583,000 0.01 - 583,000	0.01	
Nan Ya Plastics Corporation 3,847,900 0.05 - 3,847,900	0.05	
Grand Fortune Securities Co., Ltd. 1,023,951 0.28 - 1,023,951	0.28	
Yuji Venture Capital Co., Ltd. 1,150,000 - 1,150,000 - 1,150,000	10.00	
The Eslite Corporation 895,300 1.65 — 895,300	1.65	
Far EasTone Telecommunications Co., Ltd. 2,210,000 0.07 2,210,000	0.07	
Far Eastern Department Stores Ltd. 5,656,447 0.40 - 5,656,447	0.40	
Taiwan Semiconductor Manufacturing Co., Ltd. 293,000 – – 293,000	_	
Far Eastern New Century 4,101,761 0.08 - 4,101,761	0.08	
Tashee Recreation Co., Ltd Preferred stock	_	
ASUSTEK Computer Inc. 760,000 0.10 - 760,000	0.10	
WPG Holding Co Ltd. 1,916,600 0.10 - 1,916,600	0.10	
Farglory Construction Co., Ltd. 3,552,000 0.45 380,000 0.05 3,932,000	0.50	
Class B preference share, Shin Kong Financial 666,000 0.01 - 666,000	0.01	
Holding Co., Ltd	0.01	
Citigroup Inc. 1,000 – 1,000	_	
Continental Holdings Ltd. 4,669,000 0.57 – 4,669,000	0.57	
Formosa Petrochemical Corp. 1,678,000 0.02 – 1,678,000	0.02	
Pegatron Corporation 1,894,000 0.07 - 1,894,000	0.07	
Chong Hong Construction Co., Ltd. 2,593,000 0.89 904,000 0.31 3,497,000	1.20	
E.SUN Financial Holding Co., Ltd. 138,821 – 138,821	-	

Invested Business	The Company's investment		Investments by the Directors, supervisors, managerial officers, and companies directly or indirectly controlled by the Company		Combined investment	
(Note 1)	Shares/units	Shareholding Percentage (%)	Shares/units	Shareholding Percentage (%)	Shares/units	Shareholding Percentage (%)
Allianz Global Investors Preferred Securities and	997,009	_	_	_	997,009	_
Income Fund						
NN(L) Investment Grade Corporate Bond Fund	202	_	_	_	202	_
Ford Motor Company	1,000	_	_	_	1,000	_
Delhi International Airport Limited	480,000	_	-	_	480,000	_
Taiwan Cement Corp.	1,363,911	0.02	791,954	0.01	2,155,865	0.03
China Steel Corporation.	1,640,000	0.01	_	_	1,640,000	0.01
Jinan Acetate Chemical Co., LtdKY	78,000	0.12	_	_	78,000	0.12
Quanta Computer Inc.	2,047,000	0.05	=	=	2,047,000	0.05
Shin Kong Financial Holdings Co., Ltd.	2,000,000	0.01	=	=	2,000,000	0.01
Phison Electronics Corp	14,000	0.01	-	_	14,000	0.01
Wistron Corporation	_	_	345,000	_	345,000	_
Qisda Corporation	_	_	210,000	_	210,000	_
0056 High Dividend	_	_	740,000	_	740,000	_
Yuanta Financial Holding Co., Ltd.	_	_	214,240	_	214,240	_

Note 1: Refers to the Company's long-term or short-term investment.

Note 2: The number for unissued shares is listed as their original investment amount.

# Four. Funding Status

- I. Capital and Shares:
- II. Corporate Bonds
- III. Preferred Stocks:
- IV. Global Depository Receipts
- V. Employee Stock Options
- VI. New Restricted Employee Shares
- VII. New Shares Issued for Merger or Acquisition (including mergers, acquisitions, and demergers)

VIII. Progress on Planned Use of Capital

#### I.Capital and Shares:

# (I) Source of Capital Formation of Capital:

Unit: NTD/Share

	_	Authoriz	ed capital	Paid-up	capital		Remarks	Unit: N1D/Snare
Year/Month	Issue Price	Number of Shares	Amount	Number of Shares	Amount	Source of Capital	Paid in Properties	Others
1963.1	10	240,000	2,400,000	240,000	2 400 000	Partnership was registered in 1952 when founded; it became a company in 1963	Other Than Cash None	
1963.1	10	500,000	5,000,000	500,000		Cash Capital Increase - NT\$2,600,000	None	
1966.08	10	1,200,000	12,000,000	1,200,000		Cash Capital Increase - NT\$7,000,000	None	
1970.06	10	1,800,000	18,000,000	1,800,000		Cash Capital Increase - NT\$6,000,000	None	
1971.08	10	3,000,000	30,000,000	3,000,000		Cash Capital Increase - NT\$12,000,000	None	
1972.10	10	6,000,000	60,000,000	6,000,000		Cash Capital Increase - NT\$30,000,000	None	
1973.09	10	8,000,000	80,000,000	8,000,000		Cash Capital Increase - NT\$20,000,000	None	
1974.01	10	10,000,000	100,000,000	10,000,000	100,000,000	Cash Capital Increase - NT\$20,000,000	None	
1974.12	10	11,500,000	115,000,000	11,500,000	115,000,000	Capital Reserve to Increase Capitalization - NT\$15,000,000	None	
1975.12	10	14,500,000	145,000,000	14,500,000		Cash Capital Increase - NT\$10,000,000, Capital Reserve to Increase Capitalization - NT\$20,000,000	None	
1978.09	10	16,000,000	160,000,000	16,000,000	160,000,000	Capitalization of Retained Earnings - NT\$15,000,000	None	
1979.10	10	19,000,000	190,000,000	19,000,000		Capitalization of Retained Earnings - NT\$30,000,000	None	
1980.09	10	22,500,000	225,000,000	22,500,000	225,000,000	Cash Capital Increase - NT\$15,000,000, Capitalization of Retained Earnings - NT\$20,000,000	None	
1983.12	10	36,000,000	360,000,000	36,000,000		Cash Capital Increase - NT\$135,000,000	None	Approved under Taiwan-Finance-Securities-(1) 2777 dated December 17, 1983 (1983)
1985.10	10	42,353,000	423,530,000	42,353,000		Cash Capital Increase - NT\$63,530,000	None	Approved under Taiwan-Finance-Securities-(1) 304 dated October 29, 1985
1986.11	10	66,000,000	660,000,000	60,003,000		Cash Capital Increase - NT\$136,500,000, Capital Reserve to Increase Capitalization - NT\$40,000,000	None	Approved under Taiwan-Finance-Securities-(1) 13053 dated September 23, 1986 (1986)
1987.09	10	66,000,000	660,000,000	66,000,000		Cash Capital Increase - NT\$59,970,000	None	Approved under Taiwan-Finance-Securities-(1) 3440 dated August 7, 1987
1988.11	10	76,000,000	760,000,000	76,000,000		Cash Capital Increase - NT\$100,000,000	None	Approved under Taiwan-Finance-Securities-(1) 08958 dated August 26, 1988 (1988)
1989.12	10	130,000,000	1,300,000,000	130,000,000		Cash Capital Increase - NT\$375,000,000, Capitalization of Retained Earnings - NT\$145,200,000, Capital Reserve to Increase Capitalization - NT\$19,800,000	None	Approved under Taiwan-Finance-Securities-(1) 02539 dated December 19, 1988 (1989)
1991.10	10	180,000,000	1,800,000,000	156,000,000		Capitalization of Retained Earnings - NT\$130,000,000, Capital Reserve to Increase Capitalization - NT\$130,000,000	None	Approved under Taiwan-Finance-Securities-(1) 02944 dated October 11, 1992 (1992)
1993.07	10	180,000,000	1,800,000,000	180,000,000		Capital Reserve to Increase Capitalization - NT\$240,000,000	None	Approved under Taiwan-Finance-Securities-(1) 30829 dated July 31, 1993 (1993)
1994.09	10	234,000,000	2,340,000,000	207,000,000		Capital Reserve to Increase Capitalization - NT\$270,000,000	None	Approved under Taiwan-Finance-Securities-(1) 32558 dated September 7, 1994 (1994)
1995.03	10	234,000,000	2,340,000,000	234,000,000		Cash Capital Increase - NT\$270,000,000	None	Approved under Taiwan-Finance-Securities-(1) 55170 dated March 16, 1995 (1995)
1995.06	10	269,100,000	2,691,000,000	269,100,000		Capitalization of Retained Earnings - NT\$135,720,000, Capital Reserve to Increase Capitalization - NT\$215,280,000	None	Approved under Taiwan-Finance-Securities-(1) 37123 dated June 23, 1995 (1995)
1996.07	10	285.246,000	2,852,460,000	285.246,000		Capital Reserve to Increase Capitalization - NT\$161,460,000	None	Approved under Taiwan-Finance-Securities-(1) 41715 dated July 10, 1996 (1996)
1997.06	10	373,770,600	3,737,706,000	313,770,600		Capital Reserve to Increase Capitalization - NT\$285,246,000	None	Approved under Taiwan-Finance-Securities-(1) 51629 dated June 27, 1997 (1997)
1998.06	10	411,423,072	4,114,230,720	351,423,072		Capital Reserve to Increase Capitalization - NT\$376,524,720	None	Approved under Taiwan-Finance-Securities-(1) 54404 dated June 22, 1998 (1998)
1999.06	10	435,319,840	4,353,198,400	375,319,840		Capital Reserve to Increase Capitalization - NT\$238,967,680	None	Approved under Taiwan-Finance-Securities-(1) 54833 dated June 11, 1999 (1999)
2000.06	10	457,088,390	4,570,883,900	397,088,390		Capital Reserve to Increase Capitalization - NT\$217,685,500	None	Approved under Taiwan-Finance-Securities-(1) 50705 dated June 13, 2000 (2000)
2003.07	10	457,088,390	4,570,883,900	389,869,390		Cancellation of Treasury Shares NT\$72,190,000	None	Approved under Taiwan-Finance-Securities-(3) 0920134406 dated July 25, 2003
2004.07	10	680,000,000	6,800,000,000	385,264,400		Cancellation of Treasury Shares NT\$46,050,000	None	Approved under Letter No. Jing-Shou-Shang-09301112810 dated July 9, 2004
2005.04	10	680,000,000	6,800,000,000	461,767,899	4,617,678,990	Conversion of Corporate Bonds to Common Shares - NT\$765,035,090	None	Approved under Taiwan-Finance-Securities-(3) 09401061520 dated April 15, 2005

	Issue	Authoriz	ed capital	Paid-up	capital		Remarks	
Year/Month	Price	Number of Shares	Amount	Number of Shares	Amount	Source of Capital	Paid in Properties Other Than Cash	Others
2005.07	10	680,000,000	6,800,000,000	469,023,521	4,690,235,210	Conversion of Corporate Bonds to Common Shares - NT\$72,556,220	None	Approved under Taiwan-Finance-Securities-(3) 09401130940 dated July 15, 2005
2005.10	10	680,000,000	6,800,000,000	475,812,986	4,758,129,860	Conversion of Corporate Bonds to Common Shares - NT\$67,894,650	None	Approved under Taiwan-Finance-Securities-(3) 09401210150 dated October 20, 2005
2005.12	10	680,000,000	6,800,000,000	455,812,986	4,558,129,860	Cancellation of treasury shares NT\$200,000,000	None	Approved under Taiwan-Finance-Securities-(3) 09401260020 dated December 16, 2005
2006.01	10	680,000,000	6,800,000,000	455,828,023		Conversion of Corporate Bonds to Common Shares - NT\$150,370	None	Approved under Taiwan-Finance-Securities-(3) 09501016010 dated January 26, 2006
2006.03	10	680,000,000	6,800,000,000	452,980,023		Cancellation of Treasury Shares NT\$28,480,000	None	Approved under Taiwan-Finance-Securities-(3) 09501036310 dated March 6, 2006
2006.04	10	680,000,000	6,800,000,000	467,303,329		Conversion of Corporate Bonds to Common Shares - NT\$143,233,060	None	Approved under Taiwan-Finance-Securities-(3) 09501064670 dated April 12, 2006
2006.07	10	680,000,000	6,800,000,000	474,310,828		Conversion of Corporate Bonds to Common Shares - NT\$70,074,990	None	Approved under Taiwan-Finance-Securities-(3) 09501141160 dated July 10, 2006
2006.10	10	680,000,000	6,800,000,000	481,431,107		Conversion of Corporate Bonds to Common Shares - NT\$71,202,790	None	Approved under Taiwan-Finance-Securities-(3) 09501228400 dated October 12, 2006
2006.11	10	680,000,000	6,800,000,000	477,684,107		Cancellation of Treasury Shares NT\$37,470,000	None	Approved under Taiwan-Finance-Securities-(3) 09501262890 dated November 21, 2006
2007.01	10	680,000,000	6,800,000,000	512,526,074		Conversion of Corporate Bonds to Common Shares - NT\$348,419,670	None	Approved under Taiwan-Finance-Securities-(3) 09601003550 dated January 9, 2007
2007.04	10	680,000,000	6,800,000,000	523,962,133		Conversion of Corporate Bonds to Common Shares - NT\$114,360,590	None	Approved under Taiwan-Finance-Securities-(3) 09601077550dated April 14, 2007
2007.04	10	680,000,000	6,800,000,000	524,082,432		Conversion of Corporate Bonds to Common Shares - NT\$1,202,990	None	Approved under Taiwan-Finance-Securities-(3) 09601091420 dated April 30, 2007
2008.03	10	680,000,000	6,800,000,000	523,296,432		Cancellation of Treasury Shares NT\$7,860,000	None	Approved under Taiwan-Finance-Securities-(3) 09701071000 dated March 27, 2008
2008.12	10	680,000,000	6,800,000,000	503,652,432		Cancellation of Treasury Shares NT\$196,440,000	None	Approved under Taiwan-Finance-Securities-(3) 09701317960 dated December 18, 2008
2011.12	10	680,000,000	6,800,000,000	501,980,432	5,019,804,320	Cancellation of Treasury Shares NT\$16,720,000	None	Approved under Taiwan-Finance-Securities-(3) 10001273350 dated December 1, 2011
2012.03	10	680,000,000	6,800,000,000	497,689,432	4,976,894,320	Cancellation of Treasury Shares NT\$42,910,000	None	Approved under Taiwan-Finance-Securities-(3) 10101035730 dated March 2, 2012
2012.08	10	680,000,000	6,800,000,000	497,189,432	4,971,894,320	Cancellation of Treasury Shares NT\$5,000,000	None	Approved under Taiwan-Finance-Securities-(3) 10101166240 dated August 13, 2012
2015.12	10	680,000,000	6,800,000,000	490,468,432	4,904,684,320	Cancellation of Treasury Shares NT\$67,210,000	None	Approved under Taiwan-Finance-Securities-(3) 10401267800 dated December 18, 2015
2016.5	10	680,000,000	6,800,000,000	481,777,432	4,817,774,320	Cancellation of Treasury Shares NT\$86,910,000	None	Approved under Taiwan-Finance-Securities-(3) 10501087510 dated May 5, 2016
2016.8	10	680,000,000	6,800,000,000	433,600,000	4,336,000,000	Capital Reduction - NT\$481,774,320	None	Approved under Taiwan-Finance-Securities-(3) 10501192820dated August 15, 2016
2017.2	10	680,000,000	6,800,000,000	425,000,000	4,250,000,000	Cancellation of Treasury Shares NT\$86,000,000	None	Approved under Taiwan-Finance-Securities-(3) 10601017260 dated February 13, 2017
2017.5	10	680,000,000	6,800,000,000	422,222,000	4,222,220,000	Cancellation of Treasury Shares NT\$27,780,000	None	Approved under Taiwan-Finance-Securities-(3) 10601055000 dated May 1, 2017
2017.8	10	680,000,000	6,800,000,000	380,000,000	3,800,000,000	Capital Reduction - NT\$422,220,000	None	Approved under Taiwan-Finance-Securities-(3) 10601111970 dated August 3, 2017
2018.3	10	680,000,000	6,800,000,000	370,000,000	3,700,000,000	Cancellation of Treasury Shares NT\$100,000,000	None	Approved under Taiwan-Finance-Securities-(3) 10701029640 dated March 20, 2018
2019.2	10	680,000,000	6,800,000,000	350,000,000	3,500,000,000	Cancellation of treasury shares NT\$200,000,000	None	Approved under Taiwan-Finance-Securities-(3) 10801013940 dated February 15, 2019
2020.6	10	680,000,000	6,800,000,000	342,326,000	3,423,260,000	Cancellation of Treasury Shares NT\$76,740,000	None	Approved under Taiwan-Finance-Securities-(3) 10901105320 dated June 22, 2020
2022.11	10	680,000,000	6,800,000,000	337,326,000	3,373,260,000	Cancellation of Treasury Shares NT\$50,000,000	None	Approved under Jin-Shou-Shang-Zhi No. 11101205470 dated November 17, 2022.

Note 1: Shall be filled with the data of the current year as of the publication date of the annual report. Note 2: Effective (approval) date and letter number shall be filled in for increase of capital.

Note 3: Shares issued lower than their par value shall be marked in a clear manner.

Note 4: Offsetting shares using currency claims, technology or goodwill shall be indicated with information on type and amount of offset.

Note 5: Private placements shall be marked in a clear manner.

Share		Remarks		
Type	Outstanding Shares	Unissued Shares	Total	Teemanis
Registered Stocks	337,326,000	342,674,000	680,000,000	None

Note 1: Capital amount of FRG: NT\$6.8 billion in 680 million shares at face value of NT\$10.

General Information About the Reporting System: None.

#### (II) Shareholder Structure:

April 11, 2023

Shareholder Structure Count	Corrommont	Financial Institutions	Other Corporations	Individuals	Foreign Institutions and Foreigners	Total
Number of Persons	1	10	191	52,313	120	52,635
Shares Held	8100	538,594	108,182,053	200,622,510	27,974,743	337,326,000
Proportion of Shareholding (%)	0.00%	0.16%	32.07%	59.47%	8.29%	100.00%

Note: All companies listing for the first time on TWSE/TPEx are required to disclose Chinese investors' holding interests. A Chinese investor refers to an individual, corporation, organization, or institution of Mainland origin, or any company owned by the above party in a foreign location, as defined in Article 3 of the "Regulation Governing Mainland Residents' Investment in Taiwan"

#### (III) Diversity of Ownership:

Par value of NT\$10 per share, Unit: share, April 11, 2023

Range of Shares	Number of Shareholders	Shares Held	Shareholding Percentage (%)
1 to 999	31,802	4,612,548	1.37%
1,000 to 5,000	15,209	33,537,673	9.94%
5,001 to 10,000	2,925	22,532,535	6.68%
10,001 to 15,000	810	10,103,275	3.00%
15,001 to 20,000	611	10,806,708	3.20%
20,001 to 30,000	462	11,534,498	3.42%
30,001 to 40,000	174	6,137,633	1.82%
40,001 to 50,000	167	7,556,231	2.24%
50,001 to 100,000	248	17,686,621	5.24%
100,001 to 200,000	114	15,729,561	4.66%
200,001 to 400,000	56	16,706,434	4.95%
400,001 to 600,000	18	9,017,652	2.67%
600,001 to 800,000	2	1,436,224	0.43%
800,001 to 1,000,000	5	4,509,852	1.34%
1,000,001 以上	32	165,418,555	49.04%
Total	52,635	337,326,000	100.00%

Preferred Stock: None.

Note 2: They are shares of a public company.

#### (IV) Major Shareholders:

Shareholders holding 5% or more of the shares or names, numbers of shareholding and ratio of the top 10 shareholders:

Unit: Share; April 11, 2023

Names of Major Shareholders/Shares	Shares Held	Shareholding Percentage
Ruifu Construction Co., Ltd.	34,070,754	10.10%
Ascend Gear International Inc.	17,487,047	5.18%
Chengxi Investment Co., Ltd.	16,829,989	4.99%
Hohe Construction Co., Ltd.	15,536,726	4.61%
Hsu Mei-Lun	9,596,720	2.84%
Quanxinfeng Co., Ltd.	8,943,410	2.65%
Ren-Yu Investment Limited	6,100,000	1.81%
Hsu Zhen-Tsai	5,212,130	1.55%
Citi (Taiwan) Commercial Bank is entrusted with the custody of the Norges Bank Investment	4,307,980	1.28%
JPMorgan Chase Bank Taipei Branch is entrusted with the custody of Vanguard Group Company Manager's Vanguard Global Market Stock Index Fund Special Account	4,084,135	1.21%

#### (V)Market Price, Net Worth, Earnings, Dividends per Share and Other Relevant Information for the Most Recent 2 Years:

Item		Year	2021	2022	Current year up to March 31, 2023 (Note 8)
Market Price	Highest		29.55	23.10	23.30
per Share	Lowest		21.20	19.55	21.50
(Note 1)	Average		23.79	21.52	22.25
Net Worth	Before D	istribution	34.87	35.17	35.81
per Share (Note 2)	After Dis	stribution	33.67	33.97	-
Earnings Per	Weighted average shares		342,326,000	340,126,333	337,326,000
Share	Earnings per Share (Note 3)		2.27	2.09	0.15
	Cash Div	ridends	1.2	1.2 (Note 9)	-
Dividends	Bonus shares	Retained Shares Distribution	0	0	-
per Share		Stock Dividends from Capital Surplus	0	0	-
		ve Undistributed ls (Note 4)	0	0	-
Return on	P/E ratio	(Note 5)	10.48	10.29	-
Investment	Price / D	ividend Ratio (Note 6)	19.83	17.93	-
Analysis	Cash Div	ridend Yield (Note 7)	5.04%	5.58%	-

<sup>\*</sup>If there is a surplus or capital reserve to increase capitalization for distributing shares, the market price and cash dividend information adjusted retrospectively based on the number of shares to be issued shall be disclosed.

Note 1: Source: website of TWSE.

Note 2: Please refer to the number of issued shares at the end of the year and fill in the information according to the resolution of the board of directors or

the shareholders' meeting of the following year.

Note 3: If there is a retroactive adjustment from distribution of bonus shares, the pre-adjustment and adjusted surplus per share shall be listed.

Note 4: Dividends that have not been issued in the current year are accrued to the issuer of the annual surplus; the accumulated undistributed dividends of the current year should be disclosed separately.

Note 5: Price/Earnings Ratio = Average Closing Price for the Year / Earnings per Share

Note 6: Price/Dividend Ratio = Average Closing Price for the Year / Cash Dividends per Share Note 7: Cash Dividend Yield = Cash Dividends per Share / Average Closing Price for the Year

Note 8: The data of net worth per share and earnings per share shall be based on the most recent quarter numbers audited by CPAs as of the printed date of the annual report; the remaining columns shall fill in the current year's data as of the publication date of the annual report.

Note 9: The distribution of net income in 2022 shall subject to resolution by regular shareholders' meeting 2023.

(VI) The Company's Dividend Policy and Implementation Status:

#### 1. Dividend Policy:

If there is a profit within the Company in the year, no less than 1% of the profit shall be set aside for employees' remuneration and no less than 2% of the profit shall be set as remuneration for directors and supervisors. Where there is an accumulated loss, the profit shall be reserved to make up for the loss. The employee remuneration may be determined by shares or cash and its receiving parties must include its serving employees in accordance with the requirements established by the Board of Directors. The remuneration of directors and supervisors of the preceding paragraph is determined by cash. The preceding 2 paragraphs are enforced after the Board of Directors' resolution, and the shareholders must be reported to.

From the profit earned by the Company as shown through the final account, if any, the sum should first be used to pay taxes and make up for previous loss, the remaining should be distributed as follows:

- (I) 10% should be set aside as legal reserve, except for when the legal reserve has reached the total capital;
- (II) If necessary, it can be set aside according to the laws and regulations or for reversal of special reserve.
- (III) The remaining earnings as well as the accumulated undistributed earnings from the previous year, when the Board of Directors proposes the motion of earnings distribution, the appropriation of shareholder dividends shall not be less than 5% of the accumulated distributable earnings, and motion shall be submitted to the shareholder meeting for a resolution.

The life cycle of the Company is currently classified as the "mature period". The Company strives to the pursuit of cooperate sustainable operation and corresponds with the future market needs. We take into consideration of the Company's future capital expenditure budget and the need to maintain dividend distribution, among which, cash dividends may not be less than 10% of the aggregate amount of shareholders' dividends. Whereas there are capital demands including significant investment, significant operation change, capacity expansion during the year, and other significant capital expenditures, the Board of Directors must propose a motion to change its cash dividends to all shares. The motion may be proceeded after an approval is gained by the shareholders meeting. Pursuant to the amended Articles of Incorporation on June 8, 2022, where the Company distribute the bonus, or legal reserves or capital reserve, all or in part, if in the form of cash, it is authorized to do so by the approval of the majority of attending directors in a board meeting attended by more than one-third directors, and reported to the shareholders' meeting.

2. Dividend Distribution Proposed for the Shareholders Meeting:

#### Formosan Rubber Group Inc. Earnings Distribution Table 2022

Unit: NTD

Item	Amount	
Undistributed earnings at the beginning of the period		5,058,949,199
Add: Current net income	711,683,890	
Add: Reversal of IFRS accounts and special reserve of related unrealized revaluation increments	1,480,001	
Add: disposal of equity investment instruments measured at fair value through other comprehensive income	6,157,661	
Add: Other comprehensive income (actuarial gains and losses of defined benefit plans)	48,382	
Less: Treasury stock write-off due to capital reduction	(49,219,895)	
The net profit after tax of the period, plus items other than The net profit after tax of the period, accounted into the undistributed earnings of the year		670,150,039
Undistributed earnings after adjustment		5,729,099,238
Less: 10% provision for legal reserve	(67,015,004)	
Subtotal		(67,015,004)
Distributable net profit		5,662,084,234
1. Shareholder dividends (337,326,000 shares × cash dividends of NT\$1.2)	(404,791,200)	
Subtotal		(404,791,200)
Accumulated undistributed earnings at the end of the period		5,257,293,034

Note 1: The amount of this surplus earnings distribution has preference on net income after tax 2022.

Note 2: After that, if the shares outstanding are affected due to the Company's capital decrease with treasury shares or other reasons which result in a change in shareholder's dividend rate, it is to authorize the Chairperson to fully handle the matter.

Chairperson: Hsu Zhen-Tsai Managerial Officer: Hsu Zhen-Ji Chief Accounting Officer: Shi Ming-De

- (VII) The effects of stock grants drafted by this shareholders' meeting on The Company's operating performance and earnings per share: There was no non-distributable shares, it is therefore not applicable.
- (VIII) Employees' compensation and remuneration of directors and supervisors
  - 1. Information Relating to Remuneration of Employees and Directors in the Company's Articles of Incorporation: Please refer to Chapter I, Item VI of this Article "Dividend Policy".
  - 2. The accounting of the difference between the estimates of remuneration to employees and directors, the basis for the calculation of outstanding shares for dividend payment and the accounting treatment of the discrepancy, if any, between the actual distributed amount and the estimated figure:
    - According to the charter, the Company's remuneration to employees is recognized as expenses and not distribution of earnings. It is recognized during the accounting period when employees provide labor services according to the charter. If the estimated amount differs from the actual distribution amount passed by the shareholders meeting, it is treated according to the changes in accounting estimates which is adjusted into account on the shareholders meeting the following year.
  - 3. Information on the proposed remuneration to employees passed by the Board of Directors: Approved by the board of directors on March 15, 2023
    - (1) Propose to issue cash remuneration for employees and remuneration for directors: cash remuneration for employees: NT\$8,456,000 and remuneration for directors: NT\$8,456,000
    - (2) I. Proposed remuneration to employees in shares: NT\$0.
      - II. Amount of stock distributed as employee remuneration and as a percentage to net income of parent company only or individual financial statements and aggregate remuneration to employees: None.
    - (3) The estimated earnings per share less than the proposed allotment of employee remuneration and director remuneration is NT\$2.09.
    - (4) the proposed allotment of employee remuneration and director remuneration approved by the board of directors is consistent with the estimates in the 2022 financial statements.
  - 4. The actual allotment of employee remuneration and director remuneration in the previous year (including the number of shares allotted, amount and share price), differ from the estimated employee remuneration and the remuneration of directors and supervisors, note the amount, reasons, and measures taken:

The Board of Directors' approval and actual distribution on March 18, 2022:

- (1) The actual distribution of cash remuneration for employees is NT\$8,402,000, and the remuneration for directors is NT\$8,402,000.
- (2) I. Proposed remuneration to employees in shares: NT\$0.
  - II. Amount of stock distributed as employee remuneration and as a percentage to net income of parent company only or individual financial statements and aggregate remuneration to employees: None.
- (3) The estimated earnings per share less than the actual allotment of employee remuneration and director remuneration is NT\$2.27.
- (4) In 2021, the proposed distribution of cash remuneration to employees and directors ended up without difference with the estimated amount.

#### (IX)Repurchase of Shares:

November 17, 2022

Repurchase period	The 25th repurchase
Repurchase purpose	To maintain the Company's credit and the right and interest of our shareholders
Buyback period:	2022/07/04 ~ 2022/09/02
Repurchase range price	NT\$15 - 24
Class and number of shares already repurchased	Common shares 5,000,000 shares
Amount of repurchased shares	105,815,500
The number of repurchased shares to estimated repurchase number (%)	100%
Number of shares cancelled or transferred	5,000,000 shares
Accumulated number of shares held by the Company	0
Ratio of the accumulated number of shares held by the Company to the total number of issued shares (%)	0
Date of the cancellation completion and document number	November 17, 2022 Jin-Shou-Shang-Zhi No.11101205470

Note 1: Adjust the number of columns according to the numbers of issuance.

- II. The Company's Handling of Corporate Bonds: None.
- III. The Company's Preferred Stocks: None.
- IV. Global Depository Receipts: None.
- V. Employee Stock Options: None.
- VI. New Restricted Employee Shares: None.
- VII. New Shares Issued for Merger or Acquisition: None.
- VIII. Progress on Planned Use of Capital: None.

# Five. Operational Highlights

- I. Business Activities
  - (I) Scope of Business
  - (II) Industry Overview
  - (III) Technology and R&D Status and the Progress of Future Plans and Estimated Investment Expenses
  - (IV) Long-Term and Short-Term Business Development Plans
- II. Market and Production and Sales Overview
  - (I) Market Analysis
  - (II) Important Uses and Production Process of Major Products
  - (III) Supply Situation for Major Raw Materials
  - (IV) The Major Customers that Accounted for more than 10% of the Total Procurement (sales) of Goods in any of the Past 2 Years and the Amount and Proportion of the Goods Sold
  - (V) Production Volume and Value in the Last 2 Years
  - (VI) Sales Volume in the Last 2 Years
- III. The Number of Employees Employed for the 2 Most Recent Years, and during the Current Year as of the Date of Publication of the Annual Report
- IV. Expenditure for Environmental Protection
- V. Labor Relations and Employee Rights
- VI. Important Contracts

#### Five. Operational Highlights

#### I. Business Activities

- (I) Scope of Business:
  - 1. The main business contents:
    - (1) Manufacturing and selling products including: plastic raincoat material, plastic clip fabric, polyvinyl chloride rubber, plastic air bed, automotive parts, rubber boat material, rubber tape, rubber foam bag fabric, rubber air bed, rubber space bag, Polyurethane inflatable bed, and polyurethane inflatable boat fabric.
    - (2) In terms of diversified operation, the Company has added the following to its business items:
      - Manufacturing and selling products including: plastic space bags, plastic oil canvas, polyurethane high-performance fabrics, polyurethane high-inflatable fabrics, and rubber foam women's bags
      - 2. Purchasing and selling of related machinery and equipment for the production, trading and raw materials of the preceding paragraph.
      - 3. Operation of general import and export trade and agency services (except licensing business).
      - 4. Management of cinemas, department stores and supermarkets
      - 5. Manufacturing and trading of environmental protection equipment.
      - Manufacturing and sales of rubber and plastic products for aircraft fuel tanks and inflatable rescue ladders.
      - 7. Manufacturing and trading of IC products.
      - 8. Operation of leisure and sports facilities (bowling, tennis, table tennis, badminton, billiards and swimming pool).
      - 9. Commission construction companies to build public housing, commercial buildings and general industrial plant, and warehouse rental and sales.
      - 10.Lease and sale of the remaining plant buildings and office buildings.
      - Manufacturing and selling of silicone rubber, silicone resin, silicone oil, silicone sealant, resin materials for electronics, protective film for electronic wafers, and printed circuit boards.
      - 12. Manufacturing and selling of various industrial synthetic resins, resin pellets, and adhesives.
      - 13. Manufacturing and selling of color inkjet photo paper and polyolefin films.
      - 14. D101050 Combined Heat and Power
      - 15. G801010 Warehousing and Storage
      - 16. All business items that are not prohibited or restricted by law, except those that are subject to special approval.

#### 2. Business ratios:

(1) Business ratios for various products

Unit: thousand

Item	2022	%
Construction	668,816	34.52%
Rubber Sheet	483,304	24.95%
Plastic	248,081	12.81%
Eco-Friendly Synthetic Leather	203,683	10.51%
Warehouse	282,088	14.56%
Others	51,271	2.65%
Total	1,937,243	100%

#### (2) Business ratios for various regions:

Unit: thousand

Region\year		2022	%
Domestic sales		408,198	41%
Overseas sales	Asia	351,637	36%
	Europe	146,252	15%
	North America	71,581	7%
	Other regions	8,671	1%
	Total of overseas sales	578,141	59%
Total		986,339	100%

Note: Construction and warehouse revenue are not included in domestic sales.

3. Statistics on Key Performance Indicator (KPI)of Formosan Rubber Group Inc.

Explanation: The KPI of Formosan Rubber Group Inc. is the product recovery rate = Grade A ÷ input

Explanation. The IXI I of I officean Recool Group file. Is the product recovery face. Grade IX. Input								
Unit	Target Value	Division	Total of the First Half	Total of the Second Half	Annual Total			
		Input	867,726	829,022	1,696,748			
Rubber Sheet	90.0%	Grade A	808,178	776,519	1,584,697			
Rubbel Sheet	90.0%	Recovery Rate	93.1%	93.7%	93.4%			
Synthetic	99.0%	Input	2,296,911	2,567,559	4,864,470			
Leather		Grade A	2,286,045	2,557,744	4,843,789			
Leather		Recovery Rate	99.5%	99.6%	99.6%			
E E.: 41-		Input	1,633,709	2,043,457	3,677,166			
Eco-Friendly	94.0%	Grade A	1,602,544	2,022,697	3,625,241			
Synthetic Leather	94.0%	Recovery Rate	98.1%	99.0%	98.6%			

#### (II) Industry Overview:

#### 1. Secondary Processing Industries:

Years of statistics in Germany suggest that the total global demand for rubber and plastics remain growing slowing; the segments of life-saving, medication, and environment protection are outperforming the remaining ones; FRG is leading in the first two with better technology. 2022, it had been expected to welcome a golden age for the global economy against the backdrop of reopening borders by various countries in the post-Covid-19 era, slow recovery of industrial production, and the mitigation of the global supply chain issues. However, due to the Russia-Ukraine War and China's enhanced pandemic lockdown measures, high inflation, the hawkish rate hikes of the US Fed, and wrestling between the United States and China, the global supply chain is exposed to crisis again, and the global economy was hit by multiple and complicated factors. Looking at the world, the governments of various countries are facing severe challenges. They must support people's livelihood while prices are rising sharply, particularly food and fuel, which are deeply affected by the Russia-Ukraine War; International Monetary Fund (IMF) believed that in many developed and developing economies, accounting control is expected to reduce both inflation and debt. It is expected that the global economic growth in 2023 will be low but still positive. In spite of all these unfavorable forces, FRG is targeting to outsell the 11,925 thousand yards of rubber, plastic and synthetic leather (2022) in 2023.

- 2. The Nankan leasing business is continuously developing customers to render services from leasing to providing professional software and hardware implementation. To maintain technology and long term relations with customer, FRG will integrate flows and streamline service models in the future. FRG will upgrade logistic system, add more automation equipment, optimize operation flow, retain service team by software and hardware upgrade, integrate automation equipment into system to improve operation model, to provide more efficient services for our customers. Taoyuan Longtan Park is the focus of the next phase. FRG will build logistic specific warehouse in the future. This year, FRG will focus on enhancing service, provide customer with premium service, and push FRG into a leader of professional leasing and logistics integration services. Revenue from warehousing rent and logistics may go over NT\$200 million in 2023.
- 3. Land Development Status of the Company:

(1) The sales of the reserved apartments for "World Garden - Bridge Upto Zenith", and "Modesty Home"

There were only a few reserved units apartments remaining at "Qiao-Feng" and "Qian-Yue". By judging the real estate market, we entrusted the sales of the residential apartments and took steps gradually, allowing steady sales, and we have now sold out all the residential apartments.

(2) Xindian "Legend River"

With the opening of the MRT Circular Line soon and the development of the Yangbei Replanning Area, the market has gradually recovered and the selling rate has stabilized.

(3) "55Timeless" Project in Taipei City

The 55Timeless project in the Xinyi District will catch eye balls of premium customers based on superior architectural quality and technology as well as by unique model house built by well-known international architect. Seeking target customers with flexible operation of sales strategies.

(4) "La Bella Vita" Project in Taichung City

The project is featured with the marketing campaign this year, is the real model apartment designed by Antonio Citterio and a renowned cabinet brank.

(5) FRG Bridge Upto Zenith Business Plaza

FRG Qiao Feng Business Plaza is located on the first and second floors of No. 168-180, Section 1, Zhongshan Road, Banqiao, covering an area of 1,882 pings (6221 square meters). The first floor of the business plaza has been leased to E.SUN Commercial Bank; the second floor has been leased to Nan Shan Life Insurance Co., Ltd. and SinoPac Securities Corporation; the second floor of the business plaza at building B has been leased to the infant care center, Bell's HOUSE. The occupancy rate is 100%. FRG Qiao Feng Business Plaza has become an exquisite business center of Banqiao.

(6) San Francisco and Hotel Development Project

The entire project ended in Q4, 2021. Subject to the impact of elevated mortgage interest rates on residential sales in the US, the hotel was opened in the fourth quarter of 2022.

(7) Kaohsiung Ambassador HotelDevelopment Project

The reconstruction plan for the unsafe and old building has been completed. The land transfer was completed in December 2022, and it is in progress of architectural design.

(III) Technology and R&D Status and the Progress of Future Plans and Estimated Investment Expenses: (1) The technical level and research development of the business:

As a means to lead the transformation of the technology industry, the Company established the R&D center in the early 1990s and recruited researches with a master's degree. The Company worked vigorously to research and develop products for new uses, new materials and new process and has become a successful example in the transformation of traditional industries by establishing advanced technology research and develop capabilities. We are the only company in Taiwan to have won the National Quality Award for 5 consecutive years (1991-1995) presented by the Industrial Development Bureau. Aside maintaining the same production quality for the current products, we constant work on the further development on aspects including defense, medical, industrial, safety maintenance, special environmental airtightness, green energy environmental protection, electrical protection, and nuclear protection.

(2) R&D Personnel and Their Education and Experiences:

The Company has a total of 11 R&D personnel, among these six people hold a master degree, four people hold a bachelor degree and one person is an undergraduate.

(3) R&D expenses in the last five years (2018-2022):

Unit: thousand

2018	2019	2020	2021	2022
13,056	13,097	9,917	10,467	9,634

(4) Material Results:

Patent: four patents obtained in 2022

atom.	10di patento obtanea in 2022
[1]	Cushion pad and its making
[2]	Composite structure for high frequency processing and the manufacturing method thereof
[3]	Wear-resistant woven fabric and the manufacturing method thereof
[4]	Sound insulation material and the manufacturing and use method thereof

There are another seven patent applications pending.

(5) The process of the future R&D plans and estimated R&D investment expenses for Formosan

Rubber Group Inc.

Rı	ubber Group Inc.			
Recent annual plans	Current process	R&D expenses that should be further invested	complete mass production	Major factors for the future R&D to succeed
Product development of rubber soundproofing pad products	<ol> <li>The rubber soundproofing pad products have passed relevant building regulations.</li> <li>The production equipment has been completed, with production in a small quantity, to be delivered to customers for trial.</li> </ol>	USD \$ 10,000	June 2023	Make sure that the production equipment meets the requirements and can improve production efficiency.     Stabilize product yield, shorten product curing time.
Life raft cold- resistant formula (-70 °C) project	Actual size samples in production and delivered to customer for physical test in outdoor environment.     Competitors have already had corresponding products to the customer which pose a price advantage.	USD \$ 5,000	June 2023	A customer reported that the major goods are unstable for the wear-resistance, and the technology is improving.     The time for the customer to make confirmation has effected the number of the current orders.
Product development project for rubber and TPU drop- stitch inflatable air cushion	Various drop-Stitch rubber and TPU inflatable air cushions have been completed and delivered for trial use by thousands of aircrafts.      Drop-Stitch is a kind of fabric for EU markets; source for 2nd supplier and plan inventory level to deal with long lead time issues.	USD \$ 5,000	June 2023	1. A customer reported abnormal creases on the rolls of the previous batch of products, and then the shipment was changed to folded packaging.  2. Technology is continuously being developed and new equipment added; the Company is trying to simplify the production process and improve yield.
National-level - national vehicles manufactured in Taiwan plan	1. Flexible rubber duct. 2. The high-wear-resistant and low-smoke carriage floor materials for trains meeting EN standards, have been delivered to the be used in the Loop Line, and we continue to follow up.	USD \$ 5,000	December 2023	<ol> <li>Replacement of special rubber floor materials for high-speed rail, MRT and railway carriages.</li> <li>Close partnership with customers to increase the technology level to increase orders for rubber floor used in carriages.</li> </ol>
Development project for diversified products such as joint seam materials used in carriages.	Stable orders have been received by customers, and keeping on following up.     The molding machine area has been established, pending operator training to familiarize with the machine in order to improve the yield.		December 2023	Customers use joint materials with corners, and extended the development on the existing core expertise.     The corner forming and vulcanization accommodate each other.
Project for developing high- performance TPU product; featuring light, thin, and soft-touch	Actual size samples (based on special TPU materials) are in production now; p[ending for durability test by customer.     Make sure the reliable supply of TPU materials.	USD \$ 5,000	December 2023	Adjust the processability of TPU materials to adapt to existing production equipment.     To ensure the quality of the customer's demand.
Project for developing EN & BS specification compliant and highly transmitting materials for joint seam of carriages.	The major products have been produced, and sample cards have been made for promotion.     Competitors in Europe and the US already have joint seam materials used in carriages that comply with EN & BS standards.		December 2023	Make sure the EN & BS specification compliant and highly transmitting materials for joint seam of carriages meet customer requirements.     Close partnership with customers to increase the technology level to increase orders for joint seam materials used in carriages.
PCB & CCL mold-pressed laminated buffer	The actual size samples were outsourced for testing by manufacturers.     Assess production equipment to fit	USD \$ 10,000	December 2023	First the existing production equipment in the plant is applied to accommodate the development.

Recent annual	Current process	R&D expenses	Time to	Major factors for the future R&D to
plans		that should be	complete	succeed
		further invested	mass	
			production	
	production process.			2. Decided the order of product
				development by integrating the
				demands of users.

#### (IV) Long-Term and Short-Term Business Development Plans:

The business developments of the Company are divided into 3 sections:

- I. Secondary Processing Industries:
  - (1) Short-term development plans:
    - A. By signing annual sales contracts with major customers ensuring stable performance of 60% or more.
    - B. By improving quality continue to establish OEM/ODM partnership with international major manufactures to ensure turnover.
    - C. By making good use of equipment develop multi-colored and specification productions, ensuring customers' brand loyalty.
    - D. By the continual technical partnership with European, American and Japanese plants create new products and introduce them to new markets.
    - E. By additional new production lines develop related products and one stop shop service, fulfilling customers' needs.
    - F. By investing with precision principles of full production, order delivery and gradually adjust the inventory.
  - (2) Long-term development plans:
    - A. By developing new products set the goal of new product performance accounting for 30% of the overall manufacturing performance, hoping for steady growth in annual turnover.
    - B. By adding energy-related industries rubber products needed for process supply chain, constantly creating products that meet the needs of green energy.
    - C. By continuing to optimize environmentally friendly products to obtain long-term orders from advanced European and American customers who attach great importance to the environment.
    - D. By promoting Formosan Dragon (Formosan popular products) expand the products of Formosan Dragon and enhance promotion by providing customers the certification report to accelerate the recognition of Formosan products.
    - E. By providing customers the opportunity for "one stop shopping" including rubber, plastics, green plastics, PU coating, PU lamination, silicone), providing most customers multiple product choices that allows horizontal integration and development between departments.
    - F. By offering a wide range of product applications mainly applied on medical, clothing, industrial safety, nautical, inflatable, shoe materials, boxes and bags, electronic consumables fields; each manufacturing department is able to share the result of R&D as well as develop unique products horizontally so that new products and popular products complement each other.

#### II. Nankan Warehouse Logistics and Rental and Leasing Business:

(1) Short-term business development plans:

A new logistics plant will be constructed in Longtan. It is expected to plan a smart warehouse and apply for permit for Warehouse III of the logistics center, to serve manufacturers in South Taoyuan. The Company will continue to upgrade and optimize the services, seeking to introduce international customers as tenants.

(2) Long-term business development plans:

By extending the reach to Longtan, the Company will continue to effectively develop the lands and build new logistics plants, seeking to attract customers to the logistics business cluster and increase the Company's diversified business direction.

#### III.Real Estate Development

(1) Short-term development plans:

In a bid to continue the real estate development experience and creating the long-term stable profit for the Company, not only do we have our own real estate assets, we also focus on other suitable land or individual projects. In addition to resident buildings, development of commercial spaces of considerable size are also planned. Not only can

commercial real estate developments acquire long-term stable rent income, they also covers fields of business plaza operation, real estate management and property management.

#### (2) Long-term development plans:

Due to the need of long-term development, other than the existing development projects, the Company will actively look for projects meeting the Company's conditions.

#### II. Market and Production and Sales Overview:

- (I) Market Analysis:
  - 1. Market supply and demand status and growth:
    - (1) Main product sales areas:

Unit: thousand

Region\ye	ear	2021	%	2022	%
Domestic	sales	325,915	35.73%	408,198	41.39%
	Asia	356,593	39.09%	351,637	35.65%
	Europe	155,361	17.03%	146,252	14.83%
Overseas sales	North America	68,012	7.45%	71,581	7.25%
Sales	Other regions	6,352	0.70%	8,671	0.88%
	Subtotal	586,318	64.27%	578,141	58.61%
Total		912,233	100.00%	986,339	100.00%

Note: Construction and warehouse revenue are not included in domestic sales.

#### (2) The supply and demand and growth potential of the market in the future:

In 2022, the post-Covid-19 pandemic disrupted the labor market and supply chains, the Russia-Ukraine War pushed up bulk commodity prices, and government stimulus measures supported the increase in spending in the consumer market. Prices in some industrial economies soared, resulting in soaring inflation in countries around the world. To combat the soaring inflation, the US Federal Reserve (Fed) became the first one raising interest rates, and the central banks of various countries followed suit, effectively announcing the end of the era of cheap funds. The sharp rise in living costs and soaring interest rates around the world become pressures on household spending, and the economic recovery momentums of various countries have weakened after the pandemic. The Institute of International Finance (IFF) and the Organization for Economic Cooperation and Development (OECD) both agree that the economic outlook is difficult, the world economy growth is expected to weaken sharply, but short from a recession. The International Monetary Fund (IMF) predicts that global economic growth will remain slow for a period of time. In addition, uncertain factors such as threats of regional conflicts and trade disputes, and EU's carbon border tariffs and related policies will be officially launched in 2023, making an unstoppable trend to address environmental issues through economic policies. How are the increased costs on the supply side reflected in the consumer market and what are the implications, are also the topic that cannot be ignored. The global economy is dynamic and constantly evolving. Only by continuing to monitoring the political and economic situation in the world, and making timely adjustments based the stage of the business cycle, it is possible to seize the opportunities when the economy recovers. Therefore, by continuously developing new products, improving quality and strictly controlling costs based on the market orientation, the sustainable development of the Company may be ensured

#### (3) Competition niche:

Due to high barriers to entry in terms of production scales, technology patents, and quality assurance, currently there are only European, American and Japanese advanced manufacturers (such as the Company) who are able to produce the 3 big growing fields mentioned above,; there are very limited competitors. Blessed by over US\$100 million capital, 71 years of technology and patents, ISO-14001 and five national quality awards, FRG will invest in the above three growth markets to widen the difference with competitors, lead the rubber, plastic industry in Taiwan, and crown the eco-friendly synthetic leather manufacturing industry.

(4) Advantages of the development prospect:

	( )	mages of the develo				
Product Lines	Market Type	Staple Merchandise Market	Electronic Materials Market	Medical Materials Market	Automotive Materials Market	Environmental Materials Market
Rubber Sheet	Future Favorable Factors	Rubber sheet used in the staple merchandise market - the Company is the only manufacturer in Taiwan with such technology	Rubber sheet used in the electronic materials market - the Company has the largest manufacturing scales among Taiwanese manufacturers	Rubber sheet used in the medical materials market - the Company has the largest manufacturing scales among Taiwanese manufacturers	materials market - the Company has the largest manufacturing scales among	Rubber sheet used in the environmental materials market - the Company is the only manufacturer in Taiwan with such technology
Synthetic Leather	Future Favorable Factors	Synthetic leather used in the staple merchandise market - the Company has the largest manufacturing scales among Taiwanese manufacturers	Synthetic leather used in the electronic materials market - the Company has the largest manufacturing scales among Taiwanese manufacturers	Synthetic leather used in the medical materials market - the Company has the largest manufacturing scales among Taiwanese manufacturers		Synthetic leather used in the environmental materials market - the Company has the largest manufacturing scales among Taiwanese manufacturers
Eco-Friendly Synthetic Leather	Future Favorable Factors	Eco-friendly synthetic leather used in the staple merchandise market - the Company has the largest manufacturing scales among Taiwanese manufacturers	Eco-friendly synthetic leather used in the electronic materials market - the Company has the largest manufacturing scales among Taiwanese manufacturers	Eco-friendly synthetic leather used in the medical materials market - the Company has the largest manufacturing scales among Taiwanese manufacturers	automotive materials market - the Company has the largest manufacturing scales among Taiwanese manufacturers	Eco-friendly synthetic leather used in the environmental materials market - the Company has the largest manufacturing scales among Taiwanese manufacturers

(5) Disadvantages of development prospects:

	(5) Bisac	Staple Merchandise	Electronic Materials	Medical Materials	Automotive Materials	Environmental
Product Lines	Market Type	Market	Market	Market	Market	Materials Market
Rubber Sheet	Future Unfavorable Factors	Due to the conservative market, needs for rubber sheet used in the staple merchandise market slow down	Due to the conservative market, it is not easy to expand business for	Due to the conservative market, it is not easy to expand business for rubber sheet used in the medical materials market	Due to the	Due to the conservative market, it is not easy to expand business for rubber sheet used in the environmental materials market
Synthetic Leather	Future Unfavorable Factors	Due to the conservative market, the competitiveness decreases in synthetic leather used in the staple merchandise market	market, it is not easy to expand business for synthetic leather used in	Due to the conservative market, it is not easy to expand business for synthetic leather used in the medical materials market	is not easy to expand	Due to the conservative market, it is not easy to expand business for synthetic leather used in the environmental materials market
Green plastics	Future Unfavorable Factors	Due to the conservative market, the competitiveness decreases in eco- friendly synthetic leather used in the staple merchandise market		Due to the conservative market, it is not easy to expand business for eco-friendly synthetic leather used in the medical materials market	Due to the conservative market, it is not easy to expand business for eco- friendly synthetic leather used in the automotive materials market	Due to the conservative market, it is not easy to expand business for eco- friendly synthetic leather used in the environmental materials market

(6) Countermeasures against development barrier:

(0) (	(b) Countermeasures against development barrier.									
Product	Market Type	1	Electronic Materials	Medical Materials	Automotive Materials					
Lines	Market Type	Market	Market	Market	Market	Materials Market				
Rubber Sheet	Future countermeasures	All innovative products will gain patents and be produced exclusively, to create high profits and high barriers to entry.	All innovative products will gain patents and be produced exclusively, to create high profits and high barriers to entry.	All innovative products will gain patents and be produced exclusively, to create high profits and high barriers to entry.	patents and be produced exclusively,	All innovative products will gain patents and be produced exclusively, to create high profits and high barriers to entry.				
Synthetic Leather	Future countermeasures	Sign annual supply contract with long- term quality customers, ensuring monthly basic shipments.	Sign annual supply contract with long- term quality customers, ensuring monthly basic shipments.	Sign annual supply contract with long-term quality customers, ensuring monthly basic shipments.	Sign annual supply contract with long- term quality customers, ensuring monthly basic shipments.	Sign annual supply contract with long- term quality customers, ensuring monthly basic shipments.				
Green plastics	Future countermeasures	line in Europe, America, Japan and	Establish international business line in Europe, America, Japan and Greater China, increasing the proportion of overseas sales.	Establish international business line in Europe, America, Japan and Greater China, increasing the proportion of overseas sales.		Establish international business line in Europe, America, Japan and Greater China, increasing the proportion of overseas sales.				

# 2. Analysis of the Overall Economic Environment of the Formosan and the Trends of its Industry (1) Current Status and Development of the Industry

Industry Trends	Product	Item	Staple Merchandise	Electronic Materials	Medical Materials	Transportation	Environmental
maustry frends	Lines	rteni	Market	Market	Market	Materials Market	Materials Market
	Darlahan	Current Status of the Industry	Rubber sheet used in the staple merchandise market - the Company is currently the only manufacturer in Taiwan with such technology	Rubber sheet used in the electronic materials market - the Company currently has the largest manufacturing scales among Taiwanese manufacturers	Rubber sheet used in the medical materials market - the Company currently has the largest manufacturing scales among Taiwanese manufacturers	Rubber sheet used in the transportation materials market - the Company currently has the largest manufacturing scales among Taiwanese manufacturers	Rubber sheet used in the environmental materials market - the Company currently is the only manufacturer in Taiwan with such technology
		Developme nt of the Industry	Current annual growth rate is approximately 2%	Current annual growth rate is approximately 3%	Current annual growth rate is approximately 3%	Current annual growth rate is approximately 3%	Current annual growth rate is approximately 2%
(1) Current Status and Development of the Industry	Synthetic Leather	Current Status of the Industry	Synthetic leather used in the staple merchandise market - the Company currently has the largest manufacturing scales among Taiwanese manufacturers	Synthetic leather used in the electronic materials market - the Company currently has the largest manufacturing scales among Taiwanese manufacturers	in the medical	Synthetic leather used in the transportation materials market - the Company currently has the largest manufacturing scales among Taiwanese manufacturers	Synthetic leather used in the environmental materials market - the Company currently has the largest manufacturing scales among Taiwanese manufacturers
muusu y		Developme nt of the Industry	Current annual growth rate is approximately 2%	Current annual growth rate is approximately 1%	Current annual growth rate is approximately 5%	Current annual growth rate is approximately 2%	Current annual growth rate is approximately 2%
	Green plastics	Current Status of the Industry	Eco-friendly synthetic leatherused in the staple merchandise market - the Company currently has the largest manufacturing scales among Taiwanese manufacturers	Eco-friendly synthetic leatherused in the electronic materials market - the Company currently has the largest manufacturing scales among Taiwanese manufacturers	Eco-friendly synthetic leatherused in the medical	Eco-friendly synthetic leather used in the transportation materials market - the Company currently has the largest manufacturing scales among Taiwanese manufacturers	Eco-friendly synthetic leather used in the environmental materials market - the Company currently has the largest manufacturing scales among Taiwanese manufacturers
		nt of the	Current annual growth rate is approximately 1%	Current annual growth rate is approximately 2%	Current annual growth rate is approximately 5%	Current annual growth rate is approximately 1%	Current annual growth rate is approximately 2%

(2) Industry relevance of upstream, midstream and downstream companies

	(2) Industry relevance of upstream, midstream and downstream companies								
Industry Trends	Product Lines	Item	Staple Merchandise Market	Electronic Materials Market	Medical Materials Market	Transportation Materials Market	Environmental Materials Market		
	Lines	Upstream Companies	Manufacturer for rubber raw materials (example: Denka, Tosoh)	Manufacturer for rubber raw materials (example: Denka, Tosoh)	Manufacturer for rubber raw materials (example: Denka, Tosoh)	Manufacturer for rubber raw materials (example: Denka, Tosoh)	Manufacturer for rubber raw materials (example: Denka, Tosoh)		
	Rubber Sheet	Midstream Companies	Manufacturer for synthetic rubber (example: the Company)	Manufacturer for synthetic rubber (example: the Company)	Manufacturer for synthetic rubber (example: the Company)	Manufacturer for synthetic rubber (example: the Company)	Manufacturer for synthetic rubber (example: the Company)		
		Downstream Companies	Process plant of rubber staple merchandise	Process plant of rubber electronic materials	Process plant of rubber medical materials	Process plant of rubber transportation materials	Process plant of rubber environmental materials		
(2) Industry	Synthetic Leather	Synthetic Leather	Upstream Companies	Manufacturer for plastic raw materials (example: Formosa Plastics Group)	Manufacturer for plastic raw materials (example: Formosa Plastics Group)	Manufacturer for plastic raw materials (example: Formosa Plastics Group)	Manufacturer for plastic raw materials (example: Formosa Plastics Group)	Manufacturer for plastic raw materials (example: Formosa Plastics Group)	
relevance of upstream, midstream			Midstream Companies	Manufacturer for PU synthetic leather (example: the Company)	Manufacturer for PU synthetic leather (example: the Company)	Manufacturer for PU synthetic leather (example: the Company)	Manufacturer for PU synthetic leather (example: the Company)	Manufacturer for PU synthetic leather (example: the Company)	
and downstream companies.		Downstream Companies	Process plant of plastic staple merchandise	Process plant of plastic electronic materials	Process plant of plastic medical materials	Process plant of plastic transportation materials	Process plant of plastic environmental materials		
	Green plastics		Upstream Companies	Manufacturer for eco-friendly synthetic leather raw materials (example: Merquins)	Manufacturer for eco-friendly synthetic leather raw materials (example: Merquins)	Manufacturer for eco-friendly synthetic leather raw materials (example: Merquins)	Manufacturer for eco-friendly synthetic leather raw materials (example: Merquins)	Manufacturer for eco-friendly synthetic leather raw materials (example: Merquins)	
		Midstream Companies	Manufacturer for eco-friendly synthetic leather (example: the Company)	Manufacturer for eco-friendly synthetic leather (example: the Company)	Manufacturer for eco-friendly synthetic leather (example: the Company)	Manufacturer for eco-friendly synthetic leather (example: the Company)	Manufacturer for eco-friendly synthetic leather (example: the Company)		
		Downstream Companies	Process plant of eco-friendly synthetic leatherstaple merchandise	Process plant of eco-friendly synthetic leatherelectronic materials	Process plant of eco-friendly synthetic leathermedical materials	Process plant of eco-friendly synthetic leathertransportation materials	Process plant of eco-friendly synthetic leatherenvironmental materials		

(3) Various Product Development Trends and Competitiveness Status

Industry Trends	Product Lines	Item	Staple Merchandise Market	Electronic Materials Market	Medical Materials Market	Transportation Materials Market	Environmental Materials Market
(3) Various Product		Future Favorable Factors and Development Trends	Rubber sheet used in the staple merchandise market - the Company will be the only manufacturer in Taiwan with such technology	Rubber sheet used in the electronic materials market - the Company will have the largest manufacturing scales among Taiwanese manufacturers	Rubber sheet used in the medical materials market - the Company will have the largest manufacturing scales among Taiwanese manufacturers	Rubber sheet used in the transportation materials market - the Company will have the largest manufacturing scales among Taiwanese manufacturers	Rubber sheet used in the environmental materials market - the Company will be the only manufacturer in Taiwan with such technology
Development Trends and Competitiveness Status	Rubber Sheet	Future Unfavorable Factors and Competitiveness Status	Due to the conservative market, needs for rubber sheet used in the staple merchandise market decreases. Also, the capital expenditure of this product is large, making it more difficult for newcomers.	business for rubber sheet used in the	Due to the conservative market, it is not easy to expand business for rubber sheet used in the medical materials market. Also, the capital expenditure of this product is large, making it more difficult for newcomers.	Due to the conservative market, it is not easy to expand business for rubber sheet used in the transportation materials market. Also, the capital expenditure of this product is large, making it	Due to the environmental new materials, it is not easy to expand business for rubber sheet used in the environmental materials market Also, the capital expenditure of this product is large, making it more difficult for newcomers.

Synthetic Leather	Future Favorable Factors and Development Trends  Future Unfavorable Factors and Competitiveness Status	All innovative produ high barriers to entry Synthetic leather used in the staple merchandise market - the Company currently has the largest manufacturing scales among Taiwanese Due to the conservative market, the competitiveness decreases in synthetic leather used in the staple merchandise market. Also, the capital expenditure of this product is	Synthetic leather used in the electronic materials market - the Company will have the largest manufacturing scales among Taiwanese manufacturers  Due to the conservative market, it is not easy to expand business for synthetic leather used in the electronic materials market. Also, the	Synthetic leather used in the medical materials market - the	more difficult for newcomers. clusively, to create  Synthetic leather used in the transportation materials market the Company will have the largest manufacturing scales among Taiwanese manufacturers  Due to the conservative market, it is not easy to expand business for synthetic leather used in the transportation	high profits and  Synthetic leather used in the environmental materials market - the Company will have the largest manufacturing scales among Taiwanese manufacturers  Due to the environmental new materials, it is not easy for the Company to expand business for synthetic leather used in the
Synthetic Leather	Future Favorable Factors and Development Trends  Future Unfavorable Factors and Competitiveness Status	Synthetic leather used in the staple merchandise market - the Company currently has the largest manufacturing scales among Taiwanese manufacturers Due to the conservative market, the competitiveness decreases in synthetic leather used in the staple merchandise market. Also, the capital expenditure	Synthetic leather used in the electronic materials market - the Company will have the largest manufacturing scales among Taiwanese manufacturers  Due to the conservative market, it is not easy to expand business for synthetic leather used in the electronic materials market. Also, the	used in the medical materials market - the Company will have the largest manufacturing scales among Taiwanese manufacturers Due to the conservative market, it is not easy to expand business for synthetic leather used in the medical materials	used in the transportation materials market - the Company will have the largest manufacturing scales among Taiwanese manufacturers  Due to the conservative market, it is not easy to expand business for synthetic leather used in the	used in the environmental materials market - the Company will have the largest manufacturing scales among Taiwanese manufacturers Due to the environmental new materials, it is not easy for the Company to expand business for synthetic leather
Synthetic Leather	Favorable Factors and Development Trends  Future Unfavorable Factors and Competitiveness Status	used in the staple merchandise market - the Company currently has the largest manufacturing scales among Taiwanese manufacturers Due to the conservative market, the competitiveness decreases in synthetic leather used in the staple merchandise market. Also, the capital expenditure	used in the electronic materials market - the Company will have the largest manufacturing scales among Taiwanese manufacturers  Due to the conservative market, it is not easy to expand business for synthetic leather used in the electronic materials market. Also, the	used in the medical materials market - the Company will have the largest manufacturing scales among Taiwanese manufacturers Due to the conservative market, it is not easy to expand business for synthetic leather used in the medical materials	used in the transportation materials market - the Company will have the largest manufacturing scales among Taiwanese manufacturers  Due to the conservative market, it is not easy to expand business for synthetic leather used in the	used in the environmental materials market - the Company will have the largest manufacturing scales among Taiwanese manufacturers Due to the environmental new materials, it is not easy for the Company to expand business for synthetic leather
Leather	Unfavorable Factors and Competitiveness Status	market, the competitiveness decreases in synthetic leather used in the staple merchandise market. Also, the capital expenditure	market, it is not easy to expand business for synthetic leather used in the electronic materials market. Also, the	market, it is not easy to expand business for synthetic leather used in the medical materials	market, it is not easy to expand business for synthetic leather used in the	materials, it is not easy for the Company to expand business for synthetic leather
		large, making it more difficult for newcomers.	capital expenditure of this product is large, making it more difficult for newcomers.	capital capital expenditure of this product is large, making it more difficult for newcomers.	materials market. Also, the capital expenditure of this product is large, making it more difficult for newcomers.	environmental materials market Also, the capital expenditure of this product is large, making it more difficult for newcomers.
		Sign annual supply c	ontract with long-ter	m quality customer	s, ensuring monthly	basic shipments.
	Future Favorable Factors and Development	Eco-friendly synthetic leather used in the staple	Eco-friendly synthetic leatherused in the electronic materials market - the Company will have the largest manufacturing scales among Taiwanese manufacturers	Eco-friendly synthetic leatherused in the medical materials market - the Company will have the largest manufacturing scales among Taiwanese manufacturers	Eco-friendly synthetic leatherused in the transportation materials market - the Company will have the largest manufacturing scales among Taiwanese manufacturers	Eco-friendly synthetic leatherused in the environmental materials market - the Company will have the largest manufacturing scales among Taiwanese manufacturers
	Future Unfavorable Factors and Competitiveness Status	of this product is large, making it more difficult for newcomers.	Due to the conservative market, it is not easy to expand business for ecofriendly synthetic leather used in the electronic materials market. Also, the capital expenditure of this product is large, making it more difficult for newcomers.	medical materials market. Also, the capital expenditure of this product is large, making it more difficult for newcomers.	transportation materials market. Also, the capital expenditure of this product is large, making it more difficult for newcomers.	Due to the environmental new materials, it is not easy for the Company to expand business for eco-friendly synthetic leatherused in the environmental materials market Also, the capital expenditure of this product is large, making it more difficult for newcomers.
	Green lastics	Favorable Factors and Development Trends  Green lastics  Future Unfavorable Factors and Competitiveness Status  Future	Future countermeasures  Future Evaluation Incompetitiveness Status  Future Sign annual supply of Eco-friendly synthetic leather used in the staple merchandise market - the Company currently has the largest manufacturing scales among Taiwanese manufacturers  Due to the conservative market, the competitiveness decreases in eco-friendly synthetic leather used in the staple merchandise market. Also, the capital expenditure of this product is large, making it more difficult for newcomers.	Future countermeasures    Future countermeasures	Future countermeasures    Future countermeasures	Future countermeasures  Future revenues Sign annual supply contract with long-term quality customers, ensuring monthly synthetic leather used in the staple merchandise market pactors and Development Trends  Trends

#### (II) Important Uses and Production Process of Major Products:

#### 1. Important Uses:

#### (1) Uses for Plastics and Latex:

These can be made into raincoats, windbreakers, leather bags, suitcases, furniture, wallpapers, tents, air beds, sofas, car seat cushions, canvas, ready-to-wear, life jackets, school bags, safety seats, medical materials, automotive materials, etc.

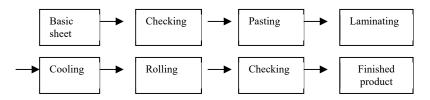
(2) Uses for Rubber Sheet:

It can be made into raincoats, windbreakers, snow coats, footwear, waterproof engineering, air beds, boats, pontoons, aircraft tanks, water tanks, conveyor belts, ready-to-wear, life jackets, medical materials, automotive materials, dry diving suits, etc.

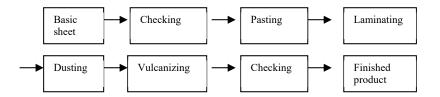
(3) Uses for Eco-Friendly Synthetic Leather:

These can be made into high-end ready-to-wear, raincoat, windbreaker, ski wear, medical materials, automotive materials, etc.

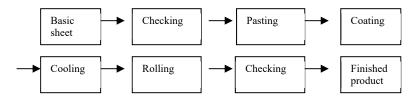
- 2. Manufacturing Process:
- (1) Synthetic Leather:



#### (2) Rubber Sheet:



#### (3) Eco-Friendly Synthetic Leather:



#### (III) Supply Situation for Major Raw Materials:

- 1. Main raw materials:
  - A. Rubber raw materials: synthetic rubber, natural rubber, nylon.
  - B. Plastic raw materials: PVC dust, DPHP, nylon.
  - C. Eco-friendly synthetic leatherraw materials: PC paste, nylon.
- 2. Main source of supply:
  - A. Synthetic rubber: Domestic: USI Corp and NANTEX. Overseas: Japan and the US.
  - B. Natural rubber: Southeast Asia.
  - C. DPHP: Domestic: UPC Group and Chung Yong. Overseas: Germany, Italy and Korea.
  - D. PVC dust: Domestic: Formosa Plastics Group, Ocean Plastics Overseas: the US and Japan.
  - E. PU paste: Overseas: the UK and Japan.
  - F. Nylon: FORMOSA TAFFETA and Far Eastern New Century.

- (IV) The Names and Purchases (Sales) and Proportion of the Customers that Accounted for more than 10% of the Total Procurement (sales) of Goods in any of the Past 2 Years and the Amount and Proportion of the Goods Sold:
  - 1. The Names of Manufacturers that Accounted for more than 10% of the Total Procurement of Goods in any of the Past Two Years and the Amount and Proportion of the Goods Sold: Unit: thousand

		202	21	2022				Year 2022 ended the previous quarter (Note 2)				
Item	Name	Amount	annual	Relation to the issuer	Name	Amount		Relation to the issuer	Name	Amount	Ratio to net purchase in current year to the end of the previous quarter (%)	
1	Supplier A	69,244	13.48	None	Supplier B	111,961	20.07	None	Supplier B	13,080	9.72	None
2	Supplier B	66,509	12.95	None	Supplier A	63,468	11.38	None	Supplier A	12,138	9.02	None
	Others	377,994	73.57		Others	382,341	68.55		Others	109,378	81.26	
	Net purchase	513,747	100		Net purchase	557,770	100		Net purchase	134,596	100	

Note 1: A list of any suppliers and clients accounting for 10% or more of the company's total procurement amount in either of the 2 most recent fiscal years, the amounts bought from (sold to) each, the percentage of total procurement accounted for by each, or where a trading counterpart is an individual person who is not a related party, it may use a code in place of the actual name

Note 2: The financial information for Q1 2023 has been reviewed by CPAs before the publication of the annual report.

Reasons for the increase or decrease: The same two companies contributed more than 10% of the total sales in last two years were the same two companies, they look to remain so.

2. The Names of Customers that Accounted for more than 10% of the Total Sales of Goods in any of the Past Two Years and the Amount and Proportion of the Goods Sold: Unit: thousand

		202	21		2022				Year 2022 ended the previous quarter (Note 2)			
Item	Name	Amount	Ratio to net annual sales (%)		Name	Amount	Ratio to net annual sales (%)		Name		Ratio to net sales in current year to the end of the previous quarter (%)	
1	Customer A	107,906	11.83	None	Customer A	203,154	20.59	None	Customer A	50,887	21.00	None
2	Customer B	94,119	10.32	None	Customer B	92,496	9.38	None	Customer B	20,902	8.63	None
	Others	710,208	77.85		Others	690,689	70.03		Others	170,508	70.37	
	Net sales	912,233	100		Net sales	986,339	100		Net sales	242,297	100	

Note 1: A list of any suppliers and clients accounting for 10% or more of the company's total procurement amount in either of the 2 most recent fiscal years, the amounts bought from (sold to) each, the percentage of total procurement accounted for by each, or where a trading counterpart is an individual person who is not a related party, it may use a code in place of the actual name

Note 2: The financial information for Q1 2023 has been reviewed by CPAs before the publication of the annual report.

Reasons for the increase or decrease: The same two companies contributed more than 10% of the total sales for the two years, without material deviation..

#### (V) Table of Production Volume and Value in the Last 2 Years:

Unit: thousand yards; amount: thousand

Year		2021		2022			
Production Volume/Value  Major Products (or by Segment)	Production Capacity	Production Volume	Production Value	Production Capacity	Production Volume	Production Value	
Synthetic Leather	9,240	3,802	157,929	9,240	5,032	193,221	
Rubber Sheet	4,488	2,205	387,458	4,488	1,817	368,451	
Green plastics	15,998	3,147	120,763	15,998	3,769	145,203	
Others	_	366	43,034	_	345	44,551	
Total	29,726	9,520	709,184	29,726	10,963	751,426	

Note 1: Product capacity refers to the capacity that the Company produces under normal operation using existing production equipment after considering the factors for suspension of work or holidays.

#### (VI)Table of Sales Volume in the Last 2 Years

Unit: thousand yards; amount: thousand

Year		20	21		2022				
Sales	Domestic		Overseas Sales		Dom	estic	Overseas Sales		
Volume/Value  Major Products (or by Segment)	Volume	Value	Volume	Value	Volume	Value	Volume	Value	
Synthetic Leather	2,739	125,948	1,109	54,530	4,100	180,024	1,207	68,058	
Rubber Sheet	609	93,459	1,755	421,179	537	79,652	1,410	403,652	
Green plastics	2,313	91,747	949	75,969	3,365	136,495	622	67,187	
Sales of raw materials	9	524	2	11	317	1,861	5	73	
Others	127	14,237	246	34,629	107	10,166	255	39,171	
Total	5,797	325,915	4,061	586,318	8,426	408,198	3,499	578,141	

Note: 1. The amounts above have been expressed by net revenue.

#### III.Employees:

Ye	ear	2021	2022	As of March 31, 2023
	Managers	28	27	17
Number of	Indirect Labors	80	79	85
employees	Direct Labors	92	89	88
	Total	200	195	190
Avera	ge age	49.01	51.43	51.69
Average yea	rs of service	8.66	10.43	10.84
	Doctor	0.00%	0.00%	0.00%
	Master	5.67%	5.64%	5.70%
Education level distribution ratio	Comege	29.90%	30.77%	31.09%
(%)	Senior high school	46.39%	45.64%	45.08%
	Below senior high school	18.04%	17.95%	18.13%

Note: The Company has adopted the retirement plan in the end of 2007; re-hired employees are entitled to adopt the new system.

Note 2: For any production equipment that has a replacement, the calculation for the capacity may be combined with an explanation provided.

<sup>2.</sup> Note: Construction and warehouse revenue are not included in domestic sales.

#### IV.Information on environmental protection expenditure:

As of the end of the publication of the annual report, the losses and the total amount compensation paid due to a violation that resulted in a penalty, and future countermeasures and possible expenditure: (I)Environmental Protection:

- 1. Total fine for the violation of the law and regulations: 206,000 元。
- 2. Countermeasures: The industrial wastes are stored as required by laws, and disposed by the qualified vendor.
- 3. Costs (est.): NT\$2 million
- (II) Fire Prevention:
  - 1. Total fine for the violation of the law and regulations: None.
  - 2. Countermeasures: The automatic smoke detector/alarms will be added to the unprotected areas in the plants gradually.
  - 3. Possible expenditure in the future: within NT\$1 million

#### (III)Work Safety

- 1. Total fine for the violation of the law and regulations: None.
- 2. Countermeasures: Compliance with the Labor Standards Act to manage the attendance and over-time hours of employees.
- 3. Possible expenditure in the future: within NT\$500,000.

#### V.Labor Relations and Employee Rights:

- (I) Various aspects of employee welfare measures, continuing education, job training, retirement system and its implementation, as well as labor agreements, labor rights and employment protection measures:
  - 1. Employee welfare measures:
    - (1) The Company has established the employee welfare committee to implement benefit measures. The charter is as follows:
    - Article 1: The Charter has been established as required in the provisions stipulated in the Organization Regulations on Employee Welfare Committee.
    - Article 2: The Company is called Employee Welfare Committee of Formosan Rubber Group Inc. (the Committee).
    - Article 3: The Committee is located in the Formosan Rubber Group Inc. (8th Floor, No. 82, Section 1, Hankou Street, Taipei).
    - Article 4: There are 15 members in the Committee and is composed of union representatives and company representatives. Among these, there are 10 union representatives and 5 company representatives. However, members selected by the union members may not be less than two-thirds of the total number of members (the number of alternatives may not exceed one-third of the number of members). An reelection may be held before the end of the term.
    - Article 5: The Committee has one chairperson who is selected by the members. Committee members serve a term of 3 years and is unpaid. Reelected members shall be no more than two-thirds of the total number of members, however, and the term of executive member is not limited. The Committed shall be notified of any resignation of the chairperson or members. Those who fail to attend the Committee meeting for three consecutive times without reason are deemed to have resigned. Members of the Committee shall not be recalled if their term of office is less than one year.
    - Article 6: The Committee shall have one director-general, one cashier general manager, and one accounting officer. The chairperson shall nominate among the employees of the Company shall be appointed after an approval of the majority of the Committee (dismissal of chiefs shall be approved by half of the Committee).
    - Article 7: The Committee has research teams including business and general affairs which conduct researches and improvements. The business team of the Committee submits proposals to the chairperson or members for discussion. The business team has been divided into 2 sections:business and recreation; general affairs team:education and finance; there are 7 members in these research teams, respectively.
    - Article 8: The employee welfare committee shall hold a meeting every three months, and an ad hoc meeting shall be called when necessary. The committee meetings are called by the chairperson. When the chairperson cannot perform his or her duties for specific reason(s), a personal shall be selected among the director-general or members. The resolutions of the Committee shall be attended by the majority of the members, and approved by the majority of the attendance. However, the resolution of the following

shall be approved upon by more than the majority of the attendance.

- 1. The formulation and amendments of the Charter.
- 2. The disposal of the employee welfare fund.
- 3. Other material matters in relation to member rights and obligations.

Article 9: Tasks of an employee welfare committee are as follow:

Reviewing, promoting and supervising employee welfare business.

Planning, custody and utilizing employee welfare fund.

Allocating, auditing and reporting revenues and expenses of employee welfare business expenditures.

Other matters related to employee welfare.

Article 10:Employee welfare fund is allocated according to the left:

At the time of establishment, 1~5% of the paid-in capital was allocated.

- 0.11% of the total monthly operating revenue is allocated.
- 0.5% of the monthly wages of employees is deducted.

20% of the reject product is allocated.

- Article 11:Employee welfare fund is allocated as required by the law shall be deposited in the bank by the Committee and shall be not used unless approved by the Committee.
- Article 12:After the dissolution of the Committee, the remaining property of the employee benefits shall be handled in accordance with the following:
  - 1. In case of dissolution and the business has been eliminated, both the employer and employees shall appoint representatives and propose measures with the employee welfare committee for the remaining property of the welfare fund and shall be distributed to their original employees. A report shall be compiled and submitted to the competent authority for reference.
  - 2. If the employee benefit committee is registered as a nonprofit corporation, in case of dissolution, the remaining property of the profit deposit shall be handled in accordance with Article 44 of Civil Code.
- Article 13:The Committee shall set up a plan and budget for the following year within one month before the end of a year and submit it to the competent authority for record and review after they are approved by the committee meeting. Within three months following the end of each year, the Committee shall submit a report on the execution of the plan and budget as well as the financial statement to the competent authority for record and review, and also send a copy to the business entity.
- Article 14:The meeting rules and enforcement rues are separately stipulated.
- Article 15:Matters not covered in the Committee's charter shall be approved by the Committee before making amendments.

Article 16:The Charter has been enforced after the review of the competent authority.

- (2) Education scholarships for the children of employees and incentive for the further education of employees.
- 2. Retirement System:
  - (1) To accommodate the new allocation system for labor's retirement funds, the employees who choose to apply for the pension as stipulated in the Labor Standards Act (old system), the Company has established a Labor Pension Fund Supervisory Committee and 2% of the monthly wages will allocated as the retirement fund. The pension funds, which are administered by the Labor Pension Fund Supervisory Committee and deposited in the Committee's name in the Bank of Taiwan. The Company will make up for the insufficient amount. Employee retirement conditions shall be handled in accordance with the Labor Standards Act.
  - (2) To accommodate the new allocation system of labor retirement fund, for those who choose the carrying account (new system), 6% of the monthly wages will be allocated to their personal account opened by the Bureau of Labor Insurance, Ministry of Labor.
- 3. Agreement and various employee rights protection measures between laborers and the management:
  - As required by the Labor Unit Act, the Company's Taoyuan plant has established the Professional Union and a regular communication is engaged with the Company (employee) in the written or verbal form.
- (II) List any loss sustained as a result of labor disputes in the most recent fiscal year, and during the current fiscal year up to the date of publication of the annual report, disclose an estimate of losses incurred to date or likely to be incurred in the future, and indicate mitigation measures being or to be taken:

In the most recent fiscal year, and during the current fiscal year up to the date of publication of the annual report, there was no labor disputes. The Company will continue to enhance the communication between the laborers and management as to reach the goal of prospect together.

(III)Education and Training System for Employees and its Implementation

(1) Operational Procedures for Education and Training System for Employees of Formosan Rubber Group Inc.:

#### 1. Purpose:

These Operational Procedures are promulgated as a means to effectively improve the quality of personnel, implement correct quality concepts and professional skills, and carry out suitable training on employees who may produce significant impact to the environment so that they are relatively aware in order to achieve the effectiveness of the management and the goal of productive business management, ensuring that the quality management system and environmental management system are being enforced and promoted adequately.

#### 2. Application Scope:

These Procedures are applicable for the courses, seminars, talks, practical training, visits and inspections, and planning and implementation of competence held by relevant institutions internally or externally for all of the Company's employees.

3. Reference: None.

#### 4. Definition:

4. 1 Internal training:

Training courses organized by the Company internally.

4. 2 External training:

Training outside of the Company; refers to outside training, observation or overseas training assigned by the Company.

#### 5. Operational procedures:

5.1 Application for training requirements

#### 5.1.1 Internal training:

Training plans should be proposed by the unit requesting (organizing) with contents including course items, course hours, participants, lecturers, and other matters that should be included, and submit such proposal to the president for approval.

#### 5.1.2 External training:

Any employee participating in external training should complete the "External Training Application (Tracking) Form" with an introduction of the course and relevant information included and have it submitted to the manager then approved by the president.

#### 5.2 Training implementation:

#### 5.2.1 Internal training:

- (1) A notification should be sent out to the personnel participating 3 days prior to the course date by the handling personnel.
- (2) The handling personnel should be responsible of all things regarding training, such as venue arrangement, teaching material distribution and coordination of lecturers.
- (3) The lecturer should send the original handouts and teaching materials to the handling personnel for printing one week prior to the course date if any and they shall be given to the participants before lesson.
- (4) When the internal training ends, a test should be carried out according to needs and the handling personnel or lecturer should monitor the test. Tests should be sent to the handling unit prior to the class by the lecturer.
- (5) The handling personnel should compile roster when various trainings carry out and each participant should sign the "Education and Training Sign-in Form for Employees" as a certificate for the class.
- (6) During the training period, if failing to attend the class for a cause, a prior, procedures for taking a leave must be handled prior to the class. If absent for no reason, it is deemed as absenteeism.
- (7) The consequence and seriousness caused by violating the Operational Procedures when carrying out employee training.

#### 5.2.2 External training:

- (1) Temporary loan for the expenses needed for the course must be applied from the accountant after the "External Training Application (Tracking) Form" has been approved by the manager of the employees who participate in external training and the registration procedures for the course may begin.
- (2) After the personnel participating in the external training completes the registration

- procedures, a form for taking a leave must be filled out, along with the course notification and the "External Training Application (Tracking) Form"; they should be submitted to the HR for subsequent tracking purpose.
- (3) Suppliers that have a significant impact on the company must request relevant training or be assisted by the Company.

#### 5.3 Report of training reports:

#### 5.3.1 Internal training:

- (1) The training results are archived by the HR and is treated as important reference basis for promotion or appointment.
- (2) Those who are absent, late, or leave early for no cause must be noted down in the column of the sign-in form.

#### 5.3.2 External training:

- (1) Those who participate in an external seminar or should write a training report whereas needed for the manager to review then it shall be sent to the HR to archive.
- (2) Employees receiving external training should hand in a copy of their course completion certificate or relevant certificate to the HR to archive.
- (3) The HR may ask the personnel who participate in external training to compile a report of what they have learned if needed which can be passed down as teaching materials for relevant personnel.
- 5.3.3 A record of the training procedures may be kept in forms of photographs or videos if needed. Whereas there is a fire drill, a photograph record should be kept.
- 5.3.4 The personnel participating in the external training should provide the finance department a payment document to write off expenses within one week after the training ends.
- 5.3.5. The HR archives and safeguards training applications and relevant information.

#### 5.4 Training assessment:

- 5.4.1 The HR should summarize the training results every 6 months and fill in the "Education and Training Analysis Form" for the president to check the effectiveness of the outcome. The form will also be provided to each departmental manager as a reference basis for promotion.
- 5.5. Requirements for environmental management education and training
  - 5.5.1 The representative for environmental management should identify suitable training on employees of the plant who may produce significant impact to the environment so that they have necessary skills and sufficient environmental awareness.
  - 5.5.2 According to the outcome of the identification of environmental training requirements, the environmental management representative should make plans to promote environmental policies and procedures in relation to the environment as well as an explanation of various requirements, contents of training and drills in terms of emergency response plans, and training of the outcome after handling an emergency.
  - 5.5.3 The environmental management representative should be responsible for or appoint the arrangement and enforcement of the training course on the approved objects for the training plan. An on-site enforcement should be performed by the internal manager acting as the training lecturer or an external professional should be hired to do so. Personnel may be appointed to receive professional training courses in relation to environmental issues when necessary outside of the Company.
  - 5.5.4 Whereas there is a request regarding improvement technique of possible environmental impact arising from the material environmental considerations, the "External Training Application (Tracking) Form" should be submitted to the president. An external training may be assigned after an approval.
  - 5.5.5 Requirements for the competence of environmental management personnel:
    - (1) Relevant personnel of fire response organization:

      The personnel in the fire emergency response plan should be equipped with various skills. Suitable training should be provided, and the environmental promotion chairperson should especially appoint at least one member from the plant to take part in the fire fighting training organized by the fire fighting unit and a qualified certification shall be held.
    - (2) Environmental audit personnel:

      It should be appointed to personnel who is qualified from receiving the internal audit training of the Company's environmental management system and who has also received training courses of environmental procedures and explanation of material requirements.
    - (3) Material environmental impact personnel:

It should be appointed to personnel who have a degree of above junior high school and have work experience in related filed for more than a year, and should have received the Company's training courses of relevant procedures of material environmental impact and explanation of material requirements.

#### 6. Relevant forms:

- 6. 1 External Training Application (Tracking) Form.
- 6. 2 Education and Training Sign-in Form for Employees.
- 6. 3. Education and Training Analysis Form.
- (2) FRG personnel training log (2022)

<u> ~</u>	INO	personner	training 10	g (2022)			
	Item umber	Unit	Name	Item	Relevant license	Training period	Amount
	1	Logistic Center	Lin Mei-Yi	Course of Bonded Warehouse for Dedicated Personnel	■ Yes □ No	2022/4/9—4/23 for 24 hours	4,500
	2	Logistic Center	Tsai Chiao-Ni	Course of Bonded Warehouse for Dedicated Personnel	■ Yes □ No	2022/4/9—4/23 for 24 hours	4,500
	3	Accounting Section	Shi Ming-De	Continuing education class of corporate governance officers	■ Yes □ No	2022/4/15—5/31 for 12 hours	8,000
	4	Construction Department	Wei Tsai- Ling	Training class of safety and health supervisors	■ Yes □ No	2022/5/23—5/25 for 21 hours	5,000
	5	Audit Office	Wen Shu-Lan	First Aid Training Course	■ Yes □ No	2022/06/23 for 3 hours	500
	6	Marketing Division	Huang Shi- Qin	First Aid Training Course	■ Yes □ No	2022/06/23 for 3 hours	500
	7	Production Section	Yu Feng-Lian	First Aid Training Course	■ Yes □ No	2022/06/23 for 3 hours	500
	8	Audit Office	Wen Shu-Lan	Internal Audit Course	■ Yes □ No	2022/7/18—7/19 for 12 hours	6,600
	9	Audit Office	Peng Fang- Qin	Internal Audit Course	■ Yes □ No	2022/7/18—7/19 for 12 hours	6,600
	10	Technical Division	Hsu Yuan-Ru	General knowledge class of toxic substance professional personnel for response	■ Yes □ No	2022/07/31 for 10 hours	3,900
	11	Accounting Section	Shi Ming-De	Accounting supervisor advance training	■ Yes □ No	2022/8/25—8/26 for 12 hours	8,000
	12	Audit Office	Ou, Chia-Bao	Statutory audit course for officers and personnel	■ Yes □ No	2022/10/18 for 6 hours	3,500
	13	Audit Office	Ou, Chia-Bao	Internal Audit Course	■ Yes □ No	2022/11/15 for 6 hours	3,500
	14	Production Section	Chiu Chian- Min	Fire Protection Manager Retraining Course	■ Yes □ No	2022/11/14—11/14 for 6 hours	1,600
	15	Technical Division	Hsu Yuan-Ru	Grade B class of toxic substance professional	■ Yes □ No	2022/11/19—12/11 for 38 hours	9,500
	16	Production Section	Chiu Chian- Min	Re-training class for supervisors	■ Yes □ No	2022/12/29 6 hours	1,200
	17	Logistic Center	Huang Sheng- Feng	Course of Bonded Warehouse for Dedicated Personnel	■ Yes □ No	2022.12/03.12/10.12/17 for 24 hours	5,000
	18	Engineering unit	Liu Song-Fu	Re-training class of Grade B boiler	■ Yes □ No	2022/12/23 for 3 hours	600
	19	Production Section	Huang Chung-Hung	Retaining class for Hazardous Operation Supervisor	■ Yes □ No	2022/12/28 for 6 hours	1,200
	20	Production Section	Hsu Dong- Chu	Retaining class for Hazardous Operation Supervisor	■ Yes □ No	2022/12/28 for 6 hours	1,200
	21	Production Section	Yeh Chia- Yuan	Retaining class for Hazardous Operation Supervisor	■ Yes □ No	2022/12/28 for 6 hours	1,200

#### (IV)Code of Conduct or Ethics for Employees

Code of Conduct for Employees of Formosan Rubber Group Inc.

Established in August 2008

- I. I abide by the three precepts of Formosan Rubber Group Inc.: no corruption, no gambling, and filial piety.
- II. I respect personal sacred privacy and I do not discuss issues including politics, regions and races in the work place; unless approved by the manager, I do not discuss issues in relation to salary.
- III. I abide by the employees' industrial safety rules of Formosan Rubber Group Inc.:
  - 1. Operators working on site must wear safety shoes and work clothes.
  - 2. Work clothes must be tugged into the trousers to prevent them from being caught in the machine.
  - 3. Prior to operating the machine and equipment, the emergency braking device must be checked whether it is operating normally.
  - 4. A qualified certificate must be provided to operate on the stationary crane; prior to use, the rope must be checked whether it is complete and when the crane is in use, people walking underneath the load is strictly prohibited.
  - 5. A qualified certificate must be provided to drive a forklift, and be aware of personnel's safety when driving.
  - 6. Fire extinguishers in the work place should be checked whether they have expired and or if the pressure is enough.
  - 7. Dust masks must be worn when working in dusty places.
  - 8. Activated carbon masks must be worn when working in organic solvent places, and air circulation must be maintained.
  - 9. Heat-resistant gloves and arm bands must be worn in high-temperature places to prevent buns.
  - 10. Protective covers must be installed for transmission belts and chains of machinery and equipment.
  - 11. When using electrical equipment, plugs, socket must be carefully checked whether they are fixed, and whether the wire is broken to prevent leakage, short circuit, and electric shock.
  - 12. Protective gloves and goggles must be worn when using electric welding machines.
  - 13.Goggles must be worn when using grinders.
  - 14. When using a mobile ladder, it must be fixed to prevent falling
  - 15. Follow the smoking rules (smoking at the required time and location)
  - 16. Compliance of other safety rules later formulated by all managers

#### (V)Workplace and employees' safety protection measures:

- 1. Workplace and safety and health enforcement status of Formosan Rubber Group Inc.
  - (1) As required by the Ministry of Labor, an industrial safety and labor safety and health management committee has been set up. Chairperson: the director of the plant Hsiao Zheng-Zhong and all units have a responsible member.
  - (2) A safety and health month events are organized each year in March and September. Various workplace, safety and health checks and education and training will be implemented strictly and participation is compulsory for all members.
  - (3) In July every year, the audit units of ISO-9001 and ISO-14001 come to the Company to check various workplace, safety and health operations and the enforcement of education and training.
  - (4) Employees are insured with occupational accidents and group insurances; if an accident of safety and health occurs, he/she is entitled the insurance protection.
- 2. Safety and Health Work Rues of Formosan Rubber Group Inc.
  - (1) 10 Industrial Safety and Health Rules of Formosan Rubber Group Inc.
    - I. Safety first, health first.
    - II. Follow laws and regulations in terms of safety and health.
    - III. Enhance safety and health equipment.
    - IV. Improve safety and health organizations.
    - V. Strengthen safety and health education.
    - VI. Have safety and health habits.
    - VII. Build safety honor concepts.
    - VIII.Increase the awareness for prevention of disasters.
    - IX. Implement industrial automatic checks.
    - X. Work together to ensure safety.
    - (2)Responsibilities of Managers
      - 1. Managers (including commanding several workers, such as shift leader, team leader, and section chief) should e responsible for preventing accidents.
      - 2. Be an example in following safety and health rules.
      - 3. Guide and supervise the department to follow safety and health rules.

- 4. Maintain the sound environment and equipment of the management area; if poor safety and health situation is discovered, it must be corrected at any time.
- 5. Managers should remain in contact and cooperation with the safety and health management personnel to prevent accidents together.
- 6. When an accident occurs, the safety and health management department and the safety and health committee must be contacted immediately to seek a solution for improvement
- 7. All managers must be aware of the safe working methods of the work they are supervising, and supervise their subordinates to follow, and they should be an example to their subordinates.
- 8. All managers must be familiar with the safety fence deices and protection equipment of human safety of the work they are in charge of and the application of maintenance.
- 9. Assignment of work should be appropriate. If there are no more than 2 foremen being in charge, one of them should be appointed as the person in charge for commanding.
- 10. The purpose of plant management is to maintain a working environment that is neat, clean and comfortable.

#### (3) Personal conduct

- 1. Follow the rules in terms of safety and health.
- Work must be conducted according to the standard working method or manager instructions; they may not be changed without consent.
- 3. Machines may not be operated on without authorization by other personnel aside from the responsible personnel (unless authorized by the manager).
- 4. Lingering or wandering in the work area of others for no reason at any time is prohibited.
- 5. Ensure that materials being used at work that are placed on the scaffold, tower or other high places do not trip others or hurt others from falling.
- 6. If objects must be thrown from the high place, the ground should be fenced up and warning should be displayed to prohibit others from entering.
- 7. When moving equipment or scaffold, unfixed objects placed on top should be removed.
- 8. Do not run, shout, play, pull pranks or other behaviors that obstruct order in the plant.
- 9. Do not use compressed air to blow dust off a body and use the compressed tube to point at others.
- 10. Do not take shortcuts and enter production operation area when walking.
- 11. It is prohibited to sit on the conveyor belt or walk on the frame.
- 12. It is strictly prohibited for people to walk on the roof of asbestos tiles.
- 13. Do not walk underneath an overhead crane or hanging heavy objects during work.
- 14. If an area with oil leakage, air leakage, broken and damaged ladder, platform, railing or other unsafe places are discovered, please report to the manager or safety and health management personnel at any time.
- 15. Do not use tools with poor performance or malfunctioning machinery.
- 16. It is prohibited to place sharp knives into the pocket and throw objects in the workshop.
- 17. It is prohibited to smoke inside the workplace or when walking; cleanness must be maintained and fruit skin and garbage must not be discarded inside the plant.
- 18. Do not push the door too hard when entering and exiting to prevent hitting people at the other side
- 19. Take extra care when walking up and down stairs or anywhere that is slippery.
- 20. Injuries occur when moving objects, please take extra care.
- 21. Remember all entries and exits and emergency exit of the workplace by heart. Orders must be complied with and guidance must be followed when there is an emergency.
- 22. Each employee should be responsible for preventing accidents and encourage one another regarding following the safety rules.
- 23. If any unsafe situation is discovered, the manager or safety and health management committee must be reported to immediately to seek a solution for improvement.

(All enforcement rules are published in the chapters in the "Safety and Health Work Rues of Formosan Rubber Group Inc.")

#### VI. Information and communication security management:

FRG has no information and communication management system in existence yet; its implementation is in planning stage now

#### VII. Important contracts:

Type of contract	Party	Contract Duration	Contract content	Restricti ve terms
Sales contract	Japan Ajinomoto	Lanuary /h /UUS	Co-produced additives for electronic chemistry	None
Real Estate	CONTINENTAL DEVELOPMENT CORP. Heng Bang Construction Co., Ltd. Heng Ju Construction Co., Ltd.	May 16, 2012	The B7 land development in Xinyi Section	None
Development Contract	CONTINENTAL DEVELOPMENT CORP.	October 17, 2014	The land development in Huiguo Section of Taichung	None

# Six.An Overview of the Company's Financial Status

- I. Condensed balance sheets and statements of comprehensive income for the past 5 fiscal years
- II. Finance analysis for the past 5 fiscal years
- III. Audit committee review report of the most recent annual financial report
- IV. Financial report for the most recent fiscal year,
- V. A parent company only financial statement for the most recent fiscal year, certified by a CPA
- VI. If the company or its affiliates have experienced financial difficulties in the most recent fiscal year or during the current fiscal year up to the date of publication of the annual report, the annual report shall explain how said difficulties will affect the company's financial situation

#### Six.An Overview of the Company's Financial Status

#### I. Condensed balance sheets and comprehensive income statements for the past 5 fiscal years:

(I) The International Financial Reporting Standards have been adopted

1. Consolidated Condensed Balance Sheet

Unit: NTD thousand

						Omt. NTD t	
	Year	Fi	)	As of March 31, 2023			
Item		2018	2019	2020	2021	2022	Financial information (Note 1)
Current A	Assets	9,877,351	8,575,654	7,948,387	8,863,248	9,589,846	9,472,484
Property, Plant an	nd Equipment	942,204	891,585	848,439	809,079	793,418	786,909
Intangible	Assets	0	0	0	0	0	0
Other A		3,304,535	3,512,195	3,460,289	3,443,075	3,375,941	3,721,816
Total A	ssets	14,124,090	12,979,434	12,257,115	13,115,402	13,759,205	13,981,209
Current	Before Distribution	3,544,274	1,919,580	818,341	930,236	1,647,518	1,652,309
Liabilities	After Distribution	3,782,274	2,199,580	1,331,830	1,341,027	2,052,309	-
None Current	Liabilities	220,894	254,232	256,515	247,340	249,102	248,660
m / 11 ' 1'1'/'	Before Distribution	3,765,168	2,173,812	1,074,856	1,177,576	1,896,620	1,900,969
Total Liabilities	After Distribution	4,003,168	2,453,812	1,588,345	1,588,367	2,301,411	-
Equity Attributa Company Sha		10,359,932	10,806,639	11,182,259	11,937,826	11,862,585	12,080,240
Share	es	3,700,000	3,500,000	3,423,260	3,423,260	3,373,260	3,373,260
Capital re	eserve	492,836	466,463	456,341	456,341	449,745	449,745
Retained	Before Distribution	6,473,080	6,672,834	7,245,305	7,513,391	7,771,270	7,841,491
Earnings	After Distribution	6,235,080	6,392,834	6,731,816	7,102,600	7,366,479	-
Other E	quity	(44,611)	167,342	57,353	544,834	268,310	415,744
Treasury	Stock	(261,373)	0	0	0	0	0
Non-Controlling Interest		(1,010)	(1,017)	0	0	0	0
Total Equity	Before Distribution	10,358,922	10,805,622	11,182,259	11,937,826	11,862,585	12,080,240
Total Equity	After Distribution	10,120,922	10,525,622	10,668,770	11,527,035	11,457,794	-

Note 1: The financial data of year has been audited by CPA; data of Q1 2023 has been reviewed by CPA before publication date of the

Note 2: Calculate the amount of distribution based on the amount resolved by the board of directors or resolved in the next year's shareholders meeting.

#### 2. A Parent Company Only Condensed Balance Sheet

Unit: NTD thousand

	Year		Financial information for the past 5 years (Note 1)						
Item		2018	2019	2020	2021	2022			
Current		9,366,898	7,927,109	7,325,060	8,005,000	8,679,643			
Property, Plant a		942,204	891,585	848,439	808,863	793,239			
Intangible		0	0	0	0	0			
Other A		3,812,727	4,158,796	4,083,175	4,298,212	4,279,916			
Total A	Assets	14,121,829	12,977,490	12,256,674	13,112,075	13,752,798			
Current	Before Distribution	3,536,961	1,912,550	817,900	926,909	1,641,219			
Liabilities	After Distribution	3,774,961	2,192,550	1,331,389	1,337,700	2,046,010			
None Curren		224,936	258,301	256,515	247,340	248,994			
Total	Before Distribution	3,761,897	2,170,851	1,074,415	1,174,249	1,890,213			
Liabilities	After Distribution	3,999,897	2,450,851	1,587,904	1,585,040	2,295,004			
Equity Attri Parent Co Shareh	ompany	10,359,932	10,806,639	11,182,259	11,937,826	11,862,585			
Sha	res	3,700,000	3,500,000	3,423,260	3,423,260	3,373,260			
Capital 1	reserve	492,836	466,463	456,341	456,341	449,745			
Retained	Before Distribution	6,473,080	6,672,834	7,245,305	7,513,391	7,771,270			
Earnings	After Distribution	6,235,080	6,392,834	6,731,816	7,102,600	7,366,479			
Other I	Equity	(44,611)	167,342	57,353	544,834	268,310			
Treasury	y Stock	(261,373)	0	0	0	0			
Non-Control	ling Interest	0	0	0	0	0			
	Before Distribution	10,359,932	10,806,639	11,182,259	11,937,826	11,862,585			
Total Equity	After Distribution	10,121,932	10,526,639	10,668,770	11,527,035	11,457,794			

Note 1: The annual financial information above has been audited by the CPA

Note 2: Calculate the amount of distribution based on the amount resolved by the board of directors or resolved in the next year's shareholders meeting.

#### 3. Comprehensive Income Statements

Unit: NTD thousand Earnings / (Loss) per share Unit: NTD

Year Item	Fina 2018	Financial information for the past 5 years (Note 1)  2018 2019 2020 2021 2022						
						(Note 1)		
Operating income	1,373,818	2,701,777	3,282,255	2,794,884	1,937,243	336,851		
Operating margin	330,480	661,688	1,062,287	883,664	625,209	107,010		
Net Operating Income	101,195	423,813	810,562	627,242	370,870	66,574		
Non-Operating Income and Expenses	159,232	128,874	119,572	196,109	459,427	(2,935)		
Pre-Tax Income	260,427	552,687	930,134	823,351	830,297	63,639		
Net Income for Continuing Operation	215,795	538,950	901,716	777,956	711,684	51,223		
Loss of Discontinued Operation	0	0	0	0	0	0		
Net Income (Loss)	215,795	538,950	901,716	777,956	711,684	51,223		
Other comprehensive	(33,634)	184,067	(116,478)	491,100	(270,318)	166,432		
income recognized for the period (Net amount after tax)								
Total Comprehensive Income	182,161	723,017	785,238	1,269,056	441,366	217,655		
Profit Attributable to the Equity Holders of the Parent Company	215,802	538,957	901,716	777,956	711,684	51,223		
Net Profit Attributable to Non Controlling Interests	(7)	(7)	0	0	0	0		
Comprehensive Income Attributable to the Equity Holders of the Parent Company	182,168	723,024	785,238	1,269,056	441,366	217,655		
Comprehensive Income Attributable to Non Controlling Interests	(7)	(7)	0	0	0	0		
Earnings Per Share	0.59	1.54	2.62	2.27	2.09	0.15		

Note 1: The financial data of year has been audited by CPA; data of Q1 2023 has been reviewed by CPA before publication date of the annual report.

#### 4. A Parent Company Only Comprehensive Income Statements

Unit: NTD thousand Earnings / (Loss) per share Unit: NTD

			I	Earnings / (Loss) po	er share Unit: NTL
Year	Fin	ancial informa	tion for the pas	t 5 years (Note	1)
Item	2018	2019	2020	2021	2022
Operating income	1,373,878	2,701,837	3,282,315	2,794,944	1,936,730
Operating margin	330,540	661,748	1,062,347	883,724	625,365
Net Operating Income	103,821	426,917	812,584	634,915	384,606
Non-Operating Income	156,948	123,093	117,501	188,396	444,071
and Expenses	-		ŕ	-	
Pre-Tax Income	260,769	550,010	930,085	823,311	828,677
Net Income for Continuing Operation	215,802	538,957	901,716	777,956	711,684
Loss of Discontinued Operation	0	0	0	0	0
Net Income (Loss)	215,802	538,957	901,716	777,956	711,684
Other comprehensive income recognized for the period (Net amount after tax)	(33,634)	184,067	(116,478)	491,100	(270,318)
Total Comprehensive Income	182,168	723,024	785,238	1,269,056	441,366
Profit Attributable to the Equity Holders of the Parent Company	215,802	538,957	901,716	777,956	711,684
Net Profit Attributable to Non Controlling Interests	0	0	0	0	0
Comprehensive Income Attributable to the Equity Holders of the Parent Company	182,168	723,024	785,238	1,269,056	441,366
Comprehensive Income Attributable to Non Controlling Interests	0	0	0	0	0
Earnings Per Share	0.59	1.54	2.62	2.27	2.09

Note 1: The annual financial information above has been audited by the CPA

#### (II)The names of appointed certified accountants and their audit opinions in the last 5 years

Year	Name of CPA	Audit Opinions
2018	Zhou Yin-Lai, Wu Hsin-Liang	An Unqualified Opinion
2019	Zhou Yin-Lai, Wu Hsin-Liang	An Unqualified Opinion
2020	Zhou Yin-Lai, Wu Hsin-Liang	An Unqualified Opinion
2021	Zhou Yin-lai, Lai Yong-ji	An Unqualified Opinion
2022	Zhou Yin-lai, Lai Yong-ji	An Unqualified Opinion

#### II. Finance analysis for the past 5 fiscal years

(I)The International Financial Reporting Standards have been adopted

1. Consolidated Financial Analysis

	Year	Fin	Financial Analysis for the Past 5 Years (Note 1)					
Analysis		2018	2019	2020	2021	2022	March 31, 2023 (Note 1)	
Financial	Debt to Assets Ratio	26.66	16.75	8.77	8.98	13.78	13.6	
Structure (%)	Long Term Funds to Property, Plant and Equipment Ratio	1,122.88	1,240.47	1,348.21	1,506.05	1,526.52	1,566.75	
	Current Ratio	278.68	446.75	971.28	952.80	582.08	573.29	
Liquidity %	Quick Ratio	114.73	207.18	578.74	697.59	389.52	382.31	
	Times Interest Earned	12.91	29.16	114.06	205.76	95.47	11.15	
	Average Collection Turnover (times)	7.05	17.43	17.87	14.54	12.88	8.31	
	Average Number of Days	51.77	20.94	20.42	25.10	28.33	43.93	
	Inventory Turnover (times)	0.19	0.40	0.58	0.70	0.48	0.30	
Operating	Average Payment Turnover (times)	6.14	14.75	22.21	17.33	10.30	7.29	
Performance	Average Sales Days	1,921.05	912.50	629.31	521.43	760.41	1,216.67	
	Property, Plant and Equipment Turnover (times)	1.50	2.95	3.77	3.37	2.42	1.71	
	Total Assets Turnover (times)	0.09	0.20	0.26	0.22	0.14	0.10	
	Return on Total Assets (%)	1.61	4.09	7.20	6.16	5.35	1.62	
	Return on Equity (%)	2.04	5.09	8.20	6.73	5.98	1.71	
Profitability	Pre-Tax to Ratio of the Paid-In Capital (%)	7.04	15.79	27.17	24.05	24.61	7.55	
	Net Margin (%)	15.71	19.95	27.47	27.84	36.74	15.21	
	Earnings Per Share (NT\$)	0.59	1.54	2.62	2.27	2.09	0.15	
	Cash Flow Ratio (%)	11.98	92.89	253.39	185.49	(1.30)	2.63	
Cash Flow	Cash Flow Adequacy Ratio (%)	87.83	63.93	296.82	371.31	221.93	237.42	
	Cash Flow Reinvestment Ratio (%)	1.53	12.38	14.32	9.09	(3.24)	0.32	
Lavianaca	Operating Leverage	2.82	1.86	1.43	1.56	1.67	1.91	
Leverage	Financial Leverage	1.28	1.05	1.01	1.01	1.02	1.10	

Note 1: The financial data of year has been audited by CPA; data of Q1 2023 has been reviewed by CPA before publication date of the annual report.

Please explain the reason for ratio changes for financial information in the past 2 years. (Analysis may be exempted if the increase or decrease change does not reach 20%)

1. Ratio of debt to asset: mainly due to the increased short-term borrowing during period to pay for the final payment of Kaohsiung Ambassador Hotel development project.

2. Increase in current ratio, quick ratio and interest earned ratio: mainly due to the increased short-term borrowings during period to pay for the final payment of Kaohsiung Ambassador Hotel development project; the interest earned ratio during the period mainly because the increased short-term borrowings resulted in increased interest expenditure from the previous period.

<sup>3.</sup> Average collection turnover, average number of days, inventory turnover, average payment turnover, average sales days, property, plant and equipment turnover Ratio and total assets turnover: Mainly due to the sales of construction projects decreased during the period, resulting in an decrease in operating income and related operating costs for the period.

<sup>4.</sup> Net profit margin: mainly due to the decrease of sold construction projects during the period, resulting in decreased net sale amount from the previous period.

5. Cash flow ratio, cash flow adequacy ratio and cash flow reinvestment ratio: the net cash inflow from operating activities during the period mainly because the later installment payments of Kaohsiung Ambassador Hotel development project were made.

#### 2. Parent Company Only Financial Analysis

	Year	Fi	nancial Anal	ysis for the P	ast 5 Years (Note	e 1)
_		2018	2019	2020	2021	2022
Analysis						
Allalysis	Debt to Assets Ratio	26.64	16.73	8.77	8.96	13.74
Financial						
	Long Term Funds to Property, Plant and	1,123.42	1,241.04	1,348.21	1,506.46	1,526.85
Structure (%)	Equipment Ratio					
	Current Ratio	264.83	414.48	895.59	863.62	528.85
Liquidity %	Quick Ratio	100.54	174.03	502.85	615.37	335.56
	Times Interest Earned	12.92	28.35	114.05	205.75	95.29
	Average Collection	7.05	17.43	17.87	14.54	12.9
	Turnover (times)					
	Average Number of Days	51.77	20.94	20.42	25.10	28.29
	Inventory Turnover (times)	0.19	0.40	0.58	0.71	0.49
	Average Payment Turnover	6.14	14.75	22.21	17.33	10.30
Operating	(times)					
Performance	Trierage Sares Bajs	1,921.05	912.50	629.31	514.08	744.89
	Property, Plant and	1.50	2.95	3.77	3.37	2.42
	Equipment Turnover Ratio					
	(times)					
	Total Assets Turnover	0.09	0.20	0.26	0.22	0.14
	(times)					
	Return on Total Assets (%)	1.61	4.09	7.20	6.16	5.35
	Return on Equity (%)	2.04	5.09	8.20	6.73	5.98
Profitability	Pre-Tax to Ratio of the Paid-	7.05	15.71	27.17	24.05	24.57
,	In Capital (%)	15.71	10.05	27.47	27.02	26.75
	Net Margin (%)	15.71	19.95	27.47	27.83	36.75
	Earnings Per Share (NT\$)	0.59	1.54	2.62	2.27	2.09
	Cash Flow Ratio (%)	11.50	91.79	249.14	190.21	1.82
Cash Flow	Cash Flow Adequacy Ratio	86.09	61.05	290.71	368.23	222.19
Cash Flow	Cash Flow Reinvestment	1.38	12.11	13.98	9.35	(2.86)
	Ratio (%)	1.38	12.11	13.98	9.33	(2.86)
	Operating Leverage	2.75	1.85	1.43	1.54	1.62
Leverage	Financial Leverage	1.27	1.05	1.01	1.01	1.02
D1 1 :	the reason for ratio changes for fine					

Please explain the reason for ratio changes for financial information in the past 2 years. (Analysis may be exempted if the increase or decrease change does not reach 20%)

Note 1: The annual financial information above has been audited by the CPA

Note 2: The calculation method for the financial analysis is as follows

- 1. Capital Structure Analysis
  - (1) Debt to Assets Ratio = Total Liabilities / Total Assets.
  - $(2) \ Long-term \ Fund \ to \ Fixed \ Assets \ Ratio = (Shareholders' \ Equity + Long-term \ Liabilities) \ / \ Net \ Fixed \ Assets.$
- 2. Liquidity Analysis
  - (1) Current Ratio = Current Assets / Current Liabilities.
  - (2) Quick Ratio = (Current Assets Inventories Prepaid Expenses) / Current Liabilities.
  - (3) Times Interest Earned = Earnings before Interest and Taxes / Interest Expenses.
- 3. Operating Performance Analysis
  - (1) Average Collection Turnover (including accounts receivable and notes receivable resulted from business operation) = Net Sales / Average Trade Receivables (including accounts receivable and notes receivable resulted from business operation).
  - (2) Days Sales Outstanding = 365 / Average Collection Turnover.
  - (3) Average Inventory Turnover = Cost of Sales / Average Inventory.
  - (4) Average Payment Turnover (including accounts payables and notes payables resulted from business operation) = Cost of Sales / Average Trade Payables (including accounts payables and notes payables resulted from business operation).
  - (5) Average Sales Days = 365 / Average Inventory Turnover.
  - (6) Property, Plant and Equipment Turnover = Net Sales / Average Net Property, Plant and Equipment.
  - (7) Total Assets Turnover = Net Sales / Average Total Assets.
- 4. Profitability Analysis
  - (1) Return on Total Assets = (Net Income + Interest Expenses \* (1 Effective Tax Rate)) / Average Total Assets.

<sup>1.</sup> Ratio of debt to asset: mainly due to the increased short-term borrowing during period to pay for the final payment of Kaohsiung Ambassador Hotel development project.

<sup>2.</sup> Increase in current ratio, quick ratio and interest earned ratio: mainly due to the increased short-term borrowings during period to pay for the final payment of Kaohsiung Ambassador Hotel development project; the interest earned ratio during the period mainly because the increased short-term borrowings resulted in increased interest expenditure from the previous period.

<sup>3.</sup> Average collection turnover, average number of days, inventory turnover, average payment turnover, average sales days, property, plant and equipment turnover Ratio and total assets turnover: Mainly due to the sales of construction projects decreased during the period, resulting in an decrease in operating income and related operating costs for the period.

<sup>4.</sup> Net profit margin: mainly due to the decrease of sold construction projects during the period, resulting in decreased net sale amount from the previous period.

<sup>5.</sup> Cash flow ratio, cash flow adequacy ratio and cash flow reinvestment ratio: the net cash inflow from operating activities during the period mainly because the later installment payments of Kaohsiung Ambassador Hotel development project were made.

- (2) Return on Equity = Net Income / Average Total Equity.
- (3) Net Margin = Net Income / Net Sales.
- (4) Earnings Per Share = (Net Income Preferred Stock Dividend) / Weighted Average Number of Shares Outstanding. (Note 4)
- 5. Cash Flow
  - (1) Cash Flow Ratio = Net Cash Provided by Operating Activities / Current Liabilities.
  - (2) Cash Flow Adequacy Ratio = Five-year Sum of Cash from Operations / Five-year Sum of Capital Expenditures, Inventory Additions, and Cash Dividend.
  - (3) Cash Flow Reinvestment Ratio = (Cash Provided by Operating Activities Cash Dividends) / (Property, Plant and Equipment + Long-term Investments + Other Assets + Working Capital). (Note 5)
- 6. Leverage:
  - (1) Operating Leverage = (Net Sales Variable Cost) / Income from Operations (Note 6)
  - (2) Financial Leverage = Operating Profit / (Operating Profit Interest Expenses)
- Note 3: The calculation of the earnings per share of the preceding paragraph shall pay special attention to the following:
  - 1. Based on the weighted average number of ordinary shares, rather than the number of shares issued at the end of the year.
  - 2. Where there is a cash replenishment or treasury stock trading, the weighted average number of shares shall be calculated during the peri od of circulation.
  - 3. Where there is a surplus to capital increase or capital surplus to capital increase, the calculation of the earnings per share for the previous year and half year should be adjusted by the proportion of capital increase, rather than the period the capital increase is issued.
  - 4. If the preferred shares are non convertible accumulative shares, its annual dividend (whether or not it is issued) shall be deductible from the net income or increased to net loss after taX. If the preferred shares are non cumulative, then in the case of having a net profit after tax, the preferred dividend should be deducted from the net profit after tax; in the case of net loss after tax, no adjustments are required.
- Note 4: The following should be taken more consideration into when analyzing cash flows:
  - 1. Net cash flow from operating activities refers to the net cash inflow from operating activities in the cash flow statement
  - 2. Capital expenditure refers to the annual cash outflow of capital flows.
  - 3. The increase in inventories shall only be credited when the balance at the end of the period is greater than them balance at the beginning of the period. If the inventory is reduced at the end of the year, then the inventory amount should be accounted at zero.
  - 4. Cash dividends include cash dividends for common stock and special shares.
  - 5. Fixed assets means the total amount of Property , plant and equipment before deducting accumulated depreciation.
- Note 5: The issuer shall distinguish between the operating costs and operating expenses being fixed or variables. When involved in the estimation or subjective judgments, one should pay attention to its rationality and consistency.
- Note 6: If the Company's shares are no par or not in the denomination of NT\$10, the calculation of the ratio of the paid in capital shall be calculated based on the equity ratio of the balance sheet attributable to the owners of the parent company.

#### III. Audit Committee's Review Report

The board of directors has prepared the business report, financial statements (including parent company only financial report and consolidated financial statements), and profit distribution proposals of year 2022; the financial statements have been audited by CPA Zhou Yin-Lai and Lai Yong-Ji of the Baker Tilly Clock & Co.; the latter issued audit report as well.

The business report, financial statements and the motion for earnings distribution stated above have been reviewed by the Audit Committee and no discrepancy has been found. We have presented you the reports based on the provisions stipulated in Article 14-4 in Securities and Exchange Act and Article 219 in the Company Act.

Please review

Regards,

Annual General Meeting of Shareholders of FRG, 2023

Formosan Rubber Group Inc.

Convener of Audit Committee: Xiao Sheng-Xian

March 15, 2023

## Formosan Rubber Group Inc. and Subsidiaries Consolidated Financial Statements and Independent Auditors' Report For the Years Ended December 31,2022 and 2021

Address: 8F, No. 82, Sec. 1, Hankou St., Zhongzheng District, Taipei City

Tel No.: (02) 2370-0988

The auditors' report and the accompanying consolidated financial statements are the English translation of the Chinese version prepared and used in the Republic of China. If there is any conflict between, or any difference in the interpretation of the English and Chinese language auditors' report and consolidated financial statements, the Chinese version shall prevail.

#### REPRESENTATION LETTER

The Companies required to be included in the combined financial statements of Formosan Rubber Group Inc. as of and for the year ended December 31, 2022, under the Criteria Governing the Preparation of Affiliation Reports, Consolidated Business Reports and Consolidated Financial Statements of Affiliated Enterprises are the same as those included in the consolidated financial statements prepared in conformity with the International Financial Reporting Standards No. 10, "Consolidated Financial Statements." In addition, the information required to be disclosed in the consolidated financial statements is included in the consolidated financial statements. Consequently, Formosan Rubber Group Inc. and Subsidiaries do not prepare a separate set of consolidated financial statements of affiliates.

Very truly yours,

Formosan Rubber Group Inc.

By

\_\_\_\_\_

HSU, ZHEN-TSAI Chairperson

March 15, 2023

#### INDEPENDENT AUDITORS' REPORT

NO.00111110ECA

The Board of Directors and Shareholders Formosan Rubber Group Inc.

#### **Opinion**

We have audited the accompanying consolidated financial statements of Formosan Rubber Group Inc. and its subsidiaries, which comprise the consolidated balance sheets as of December 31, 2022 and 2021, and the consolidated statements of comprehensive income, changes in equity and cash flows for the years then ended, and the notes to the consolidated financial statements, including a summary of significant accounting policies.

In our opinion, the accompanying consolidated financial statements present fairly, in all material respects, the consolidated financial position of Formosan Rubber Group Inc. and its subsidiaries as of December 31, 2022 and 2021, and its consolidated financial performance and its consolidated cash flows for the years then ended in accordance with the Regulations Governing the Preparation of Financial Reports by Securities Issuers and the International Financial Reporting Standards (IFRS), International Accounting Standards (IAS), IFRIC Interpretations (IFRIC), and SIC Interpretations (SIC) endorsed and issued into effect by the Financial Supervisory Commission of the Republic of China.

#### **Basis for Opinion**

We conducted our audits in accordance with the Regulations Governing Auditing and Attestation of Financial Statements by Certified Public Accountants and the Standards on Auditing of the Republic of China. Our responsibilities under those standards are further described in the Auditors' Responsibilities for the Audit of the Consolidated Financial Statements section of our report. We are independent of Formosan Rubber Group Inc. and its subsidiaries in accordance with The Norm of Professional Ethics for Certified Public Accountant of the Republic of China and we have fulfilled our other ethical responsibilities in accordance with these requirements. We believe that the audit evidence we have obtained is sufficient and appropriate to provide a basis for our opinion.

#### **Key Audit Matters**

Key audit matters are those matters that, in our professional judgment, were of most significance in our audit of the consolidated financial statements for the year ended December 31, 2022. These matters were addressed in the context of our audit of the consolidated financial statements as a whole, and in forming our opinion thereon, and we do not provide a separate opinion on these matters.

Key audit matters for Formosan Rubber Group Inc. and its subsidiaries' consolidated financial statements for the year ended December 31, 2022 are stated as follows:

Valuation of Net Realizable Value of Real Estate For Sale

Summary of key issues for auditing

As of December 31, 2022, the value of real estate for sale on the consolidated balance sheet was NT\$ 2,909,351 thousand primarily reflective of the cost with completed properties and land held for sale. These items accounted for approximately

21% of the consolidated total assets. Please refer to Notes 4, 5 and 11 of the consolidated financial statements for detailed information. Formosan Rubber Group Inc. uses the lower of the cost or net realizable value for the valuation of real estate for sale. As the valuation of real estate for sale is subject to the effects of the cycle in the real estate market and the changes of the government policy and the determination of net realizable values for real estate for sale requires major judgment and estimates, it was listed as one of the audit priorities this year.

#### Audit procedures

The audit procedures were carried out by CPAs as follows:

- 1. Acquisition of the data concerning the company's assessment of lower of the costs and net realizable value;
- 2. Random inspection of the ownership documents for the properties held for sale, in order to validate the integrity of the assessment;
- 3. Random inspection of the data concerning the estimated selling price and the sale records of the most recent period, so as to determine the basis and reasonability of the management's estimate of net realizable value.

#### Impairment of Property Investments

Summary of key issues for auditing

As of December 31, 2022, the value of property investments on the consolidated balance sheet was NT\$ 2,663,226 thousand accounting for approximately 19% of the consolidated total assets. Please refer to Notes 4, 5 and 16 of the consolidated financial statements for detailed information. Management complies with IAS 36 "Impairment of Assets" by evaluating whether there are any signs indicating the investment properties may be impaired on each balance sheet date. Given the numerous assumptions involved, and the high uncertainty of accounting estimates, it was listed as one of the audit priorities this year.

#### Audit procedures

The audit procedures were carried out by CPAs as follows:

- 1. Acquisition of the data concerning the company's assessment of asset impairments according to cash generating units;
- 2. Assessment of the reasonability of the management's identification of impairment signs, assumptions and estimates used, such as the division of cash generating units, forecasting of cash flows, the appropriateness of the discount rate.

#### **Other Matter**

We have also audited the parent company only financial statements of Formosan Rubber Group Inc. as of and for the years ended December 31, 2022 and 2021 on which we have issued an unmodified opinion.

### Responsibilities of Management and Those Charged with Governance for the Consolidated Financial Statements

Management is responsible for the preparation and fair presentation of the consolidated financial statements in accordance with the Regulations Governing the Preparation of Financial Reports by Securities Issuers and the IFRS, IAS, IFRIC, and SIC endorsed and issued into effect by the Financial Supervisory Commission of the Republic of China, and for such internal control as management determines is necessary to enable the preparation of consolidated financial statements that are free from material misstatement, whether due to fraud or error.

In preparing the consolidated financial statements, management is responsible for assessing Formosan Rubber Group Inc. and its subsidiaries' ability to continue as a going concern, disclosing, as applicable, matters related to going concern and using the going concern basis of accounting unless management either intends to liquidate Formosan Rubber Group Inc. and its subsidiaries or to cease operations, or has no realistic alternative but to do so.

Those charged with governance (including members of the Audit Committee) are responsible for overseeing Formosan Rubber Group Inc. and its subsidiaries' financial reporting process.

#### Auditors' Responsibilities for the Audit of the Consolidated Financial Statements

Our objectives are to obtain reasonable assurance about whether the consolidated financial statements as a whole are free from material misstatement, whether due to fraud or error, and to issue an auditors report that includes our opinion. Reasonable assurance is a high level of assurance, but is not a guarantee that an audit conducted in accordance with the Standards on Auditing of the Republic of China will always detect a material misstatement when it exists. Misstatements can arise from fraud or error and are considered material if, individually or in the aggregate, they could reasonably be expected to influence the economic decisions of users taken on the basis of these consolidated financial statements.

As part of an audit in accordance with the Standards on Auditing of the Republic of China, we exercise professional judgment and maintain professional skepticism throughout the audit. We also:

- 1. Identify and assess the risks of material misstatement of the consolidated financial statements, whether due to fraud or error, design and perform audit procedures responsive to those risks, and obtain audit evidence that is sufficient and appropriate to provide a basis for our opinion. The risk of not detecting a material misstatement resulting from fraud is higher than for one resulting from error, as fraud may involve collusion, forgery, intentional omissions, misrepresentations, or the override of internal control.
- 2. Obtain an understanding of internal control relevant to the audit in order to design audit procedures that are appropriate in the circumstances, but not for the purpose of expressing an opinion on the effectiveness of Formosan Rubber Group Inc. and its subsidiaries' internal control.
- 3. Evaluate the appropriateness of accounting policies used and the reasonableness of accounting estimates and related disclosures made by management.
- 4. Conclude on the appropriateness of management's use of the going concern basis of accounting and, based on the audit evidence obtained, whether a material uncertainty exists related to events or conditions that may cast significant doubt on Formosan Rubber Group Inc. and its subsidiaries' ability to continue as a going concern. If we conclude that a material uncertainty exists, we are required to draw attention in our auditors' report to the related disclosures in the consolidated financial statements or, if such disclosures are inadequate, to modify our opinion. Our conclusions are based on the audit evidence obtained up to the date of our auditors' report. However, future events or conditions may cause Formosan Rubber Group Inc. and its subsidiaries to cease to continue as a going concern.
- 5. Evaluate the overall presentation, structure and content of the consolidated financial

- statements, including the disclosures, and whether the consolidated financial statements represent the underlying transactions and events in a manner that achieves fair presentation.
- 6. Obtain sufficient appropriate audit evidence regarding the financial information of the entities or business activities within Formosan Rubber Group Inc. and its subsidiaries to express an opinion on the consolidated financial statements. We are responsible for the direction, supervision and performance of the group audit. We remain solely responsible for our audit opinion.

We communicate with those charged with governance regarding, among other matters, the planned scope and timing of the audit and significant audit findings, including any significant deficiencies in internal control that we identify during our audit.

We also provide those charged with governance with a statement that we have complied with relevant ethical requirements regarding independence, and to communicate with them all relationships and other matters that may reasonably be thought to bear on our independence, and where applicable, related safeguards.

From the matters communicated with those charged with governance, we determine those matters that were of most significance in the audit of the consolidated financial statements for the year ended December 31, 2022 and are therefore the key audit matters. We describe these matters in our auditors' report unless law or regulation precludes public disclosure about the matter or when, in extremely rare circumstances, we determine that a matter should not be communicated in our report because the adverse consequences of doing so would reasonably be expected to outweigh the public interest benefits of such communication.

BAKER TILLY CLOCK & CO.

March 15, 2023

#### Notes to Readers

The accompanying consolidated financial statements are intended only to present the consolidated financial position,

financial performance and its cash flows in accordance with the accounting principles and practices generally accepted in the Republic of China and not those of any other jurisdictions. The standards, procedures and practices to audit (or review) such consolidated financial statements are those generally applied in the Republic of China. The auditors' report and the accompanying consolidated financial statements are the English translation of the Chinese version prepared and used in the Republic of China. If there is any conflict between, or any difference in the interpretation of the English and Chinese language auditors' report and consolidated financial statements, the Chinese version shall prevail.

#### **Consolidated Balance Sheet**

Dec. 31, 2022 and 2021

Unit: In Thousands of NTD

Assets	NI.4.	Dec. 31, 20	22	Dec. 31, 202	1
Accounting item	Note	Amount	%	Amount	%
Current assets		\$ 9,589,846	70	\$ 8,863,248	68
Cash and cash equivalents	6	1,819,185	13	2,012,367	16
Financial assets at fair value through profit or loss-current	7	16,963	_	18,953	_
Financial assets at fair value through other comprehensive income - current	8	4,385,379	32	4,283,699	33
Notes receivable, net	9	74,739	1	29,886	_
Accounts receivable, net	9	80,946	1	115,163	1
Other receivables		39,176	_	766	_
Inventories	10	210,674	2	211,305	2
Real estate for sale and prepayment for land purchases	11	2,909,351	21	2,116,533	16
Prepayments		52,346	_	46,143	_
Other financial assets-current	12	_	_	27,620	_
Other current assets-other		1,087	_	813	_
Non-current assets		4,169,359	30	4,252,154	32
Financial assets at fair value through other comprehensive income - non-current	8	482,225	4	530,053	4
Investments accounted for using equity method	13	103,371	1	102,575	1
Property, plant and equipment	14	793,418	6	809,079	6
Right-of-use assets	15	32,569	_	36,087	_
Investment property, net	16	2,663,226	19	2,656,889	20
Deferred tax assets	27	32,869	_	53,591	1
Refundable deposits		40,376	_	39,626	_
Other financial assets - non-current	12	20,000	_	20,000	_
Other non-current assets, others		1,305		4,254	
Total assets		\$ 13,759,205	100	\$ 13,115,402	100

#### Consolidated Balance Sheet (Continued)

Dec. 31, 2022 and 2021

Unit: In Thousands of NTD

Liabilities & equity	N.4.	Dec. 31, 2022 Dec. 3			Dec. 31, 202	1	
Accounting item	Note		Amount	%		Amount	%
Current liabilities		\$	1,647,518	12	\$	930,236	7
Short-term borrowings	17		1,240,000	9		415,000	3
Short-term notes and bills payable	18		39,894	_		159,884	1
Contract liabilities	11、21		_	_		50,221	1
Notes payable			92,132	1		93,284	1
Accounts payable			33,910	_		35,325	_
Other payables			140,995	1		135,863	1
Current tax liabilities			76,359	1		16,301	_
Lease liabilities-current	15		5,775	_		5,069	_
Other current liabilities			18,453			19,289	_
Non-current liabilities			249,102	2		247,340	2
Deferred tax liabilities	27		170,413	2		168,438	2
Non-current lease liabilities	15		27,473	_		31,605	_
Net defined benefit liability	19		2,575	_		2,774	_
Guarantee deposits received			48,641	1		44,523	_
Total liabilities			1,896,620	14		1,177,576	9
Equity attributable to owners of parent	20		11,862,585	86		11,937,826	91
Share capital			3,373,260	25		3,423,260	27
Capital surplus			449,745	3		456,341	3
Retained earnings			7,771,270	56		7,513,391	57
Legal reserve			1,745,695	13		1,666,856	13
Special reserve			296,475	2		297,955	2
Unappropriated retained earnings			5,729,100	41		5,548,580	42
Other equity interest			268,310	2		544,834	4
Exchange differences on translation of foreign financial statements			(1,037)	_		(36,371)	_
Unrealized gains (losses) on financial assets measured at fair value through other comprehensive income			269,347	2		581,205	4
Total equity			11,862,585	86		11,937,826	91
Total liabilities & equity		\$	13,759,205	100	\$	13,115,402	100

#### Consolidated Comprehensive Income Statement

From Jan. 1 to Dec. 31, 2022 and 2021

Unit: In Thousands of NTD

		Unit: in Thousands o					
Accounting item	Note		2022	0/		2021	07
		Φ.	Amount	<u>%</u>	Ф	Amount	%
Operating revenue	21	\$	1,937,243	100	\$	2,794,884	100
Operating costs	22		(1,312,034)	(68)		(1,911,220)	(68)
Gross profit			625,209	32		883,664	32
Operating expenses			(254,339)	(13)		(256,422)	(9)
Selling expenses			(65,313)	(3)		(100,737)	(4)
General and administrative expenses			(179,392)	(9)		(145,218)	(5)
Research and development expenses			(9,634)	(1)		(10,467)	
Operating profit			370,870	19		627,242	23
Non-operating income and expenses			459,427	24		196,109	7
Interest income			25,417	1		9,005	_
Other income	23		303,549	16		219,304	8
Other gains and losses	24		133,023	7		(35,581)	(1)
Finance costs	25		(8,789)	_		(4,021)	_
Expected credit impairment (loss) gain			751	_		323	_
Shares of (loss) profit of associate			5,476	_		7,079	_
Income before income tax			830,297	43		823,351	30
Income tax (expense) profit	27		(118,613)	(6)		(45,395)	(2)
Net income			711,684	37		777,956	28
Other comprehensive income			(270,318)	(14)		491,100	18
Items that will not be reclassified subsequently to profit or loss			(304,657)	(16)		500,181	18
Remeasurements of defined benefit plans	19		60			148	
Unrealized gains (losses) on valuation of	19		00	_		140	_
investments in equity instruments measured							
at fair value through other comprehensive			(309,924)	(16)		504,640	18
income							
Shares of other comprehensive (loss) income							
of associates			(4,680)	_		(6,470)	_
Income tax benefit related to items that will							
not be reclassified subsequently	27		9,887	_		1,863	_
Items that may be reclassified subsequently to							
profit or loss			34,339	2		(9,081)	_
Exchange differences arising on translation of							
foreign operations			44,168	2		(12,141)	_
Unrealized loss on valuation of investments in							
debt instruments measured at fair value			(1,192)	_		883	_
through other comprehensive income			(1,172)			005	
Income tax related to items that may be			(O. 58 =)				
reclassified subsequently	27		(8,637)	_		2,177	_
Total comprehensive income for the year		\$	441,366	23	\$	1,269,056	46
Net income attributable to:		Ψ	111,500		Ψ	1,207,000	
Shareholders of the parent		\$	711,684	37	\$	777,956	28
Non-controlling interests		Ψ	711,004	_	Ψ	777,750	_
Total comprehensive income attributable to:							
Shareholders of the parent		\$	441,366	23	\$	1,269,056	46
Non-controlling interests		Ψ		<u> </u>	Ψ	1,209,030	<del>-</del>
Earnings per share (NT dollars)	28					-	
Basic earnings per share	20	Φ	2.09		Φ	2.27	
Diluted earnings per share		\$ \$	2.09		\$ \$	2.27	
Direct carnings per share		Φ	2.09		Φ	۷.۷۱	

## Formosan Rubber Group Inc. and Its Subsidiaries Consolidated Statement of Changes in Equity

From Jan. 1 to Dec. 31, 2022 and 2021

Unit: In Thousands of NTD

	Equity attributable to owners of the parent								
				Retained earnings		Other equi	ity interest		
Item	Share capital	Capital surplus	Legal reserve	Special reserve	Unappropriated retained earnings	Exchange differences on translation of foreign financial statements	Unrealized gains (losses) on financial assets measured at fair value through other comprehensive income	Treasury stocks	Total equity
Balance of Jan. 1, 2021	\$ 3,423,260	\$ 456,341	\$ 1,580,683	\$ 304,771	\$ 5,359,851	\$ (26,658)	\$ 84,011	\$ -	\$ 11,182,259
Legal reserve appropriated	_	_	86,173	_	(86,173)	_	_	_	_
Cash dividend	_	_	_	_	(513,489)	_	_	_	(513,489)
Reversal of special reserve	_	_	_	(6,816)	6,816	_	_	_	_
Net income in 2021	_	_	_	_	777,956	_	_	_	777,956
Other comprehensive income for	_	_	_	_	118	(9,713)	500,695	_	491,100
2021, net of income tax									
Total comprehensive income (loss) in 2021	_	_	_	_	778,074	(9,713)	500,695	_	1,269,056
Disposal of financial assets at fair	-	_	_	-	3,501	_	(3,501)	_	_
value through other comprehensive									
income - equity instruments									
Balance of Dec. 31, 2021	3,423,260	456,341	1,666,856	297,955	5,548,580	(36,371)	581,205	_	11,937,826
Legal reserve appropriated	1	_	78,839	-	(78,839)	_	_	_	_
Cash dividend	_	_	_	_	(410,791)	_	_	_	(410,791)
Reversal of special reserve		_	_	(1,480)	1,480	_	_	_	_
Net income in 2022	_	_	_	_	711,684	_	_	_	711,684
Other comprehensive income for 2022, net of income tax	_	_	_	_	48	35,334	(305,700)	_	(270,318)
Total comprehensive income (loss) in 2022	_	_	_	_	711,732	35,334	(305,700)	_	441,366
Purchase of treasury share		_	_	_	_	_	_	(105,816)	(105,816)
Retirement of treasury share	(50,000)	(6,596)	_	_	(49,220)	_	_	105,816	(103,010)
Disposal of financial assets at fair	(50,000)	(0,570)	_	_	6,158	_	(6,158)	105,010	_
value through other comprehensive					0,130		(0,130)		
income - equity instruments									
Balance of Dec. 31, 2022	\$ 3,373,260	\$ 449,745	\$ 1,745,695	\$ 296,475	\$ 5,729,100	\$ (1,037)	\$ 269,347	\$ -	\$ 11,862,585

#### Consolidated Statement of Cash Flows

From Jan. 1 to Dec. 31, 2022 and 2021

Unit: In Thousands of NTD

	2022	2021
Item	Amount	Amount
Cash flows from operating activities:		
Income before income tax	\$ 830,297	\$ 823,351
Adjustments for:		
Depreciation expense	104,363	107,786
Expected credit impairment loss (gain)	(751)	(47)
Net loss (gain) on financial assets and (liabilities) at fair value through loss (profit)	1,990	(4,046)
Interest expense	8,789	4,021
Interest income	(25,417)	(9,005)
Dividend income	(297,907)	(206,140)
Share of loss (profit) of associates	(5,476)	(7,079)
Loss (gain) on disposal of property, plant and equipment	(57)	_
Impairment loss on non-financial assets	18,845	1,215
Unrealized foreign exchange loss (gain)	(1,454)	1,040
Changes in operating assets and liabilities		
Notes receivable	(45,306)	10,855
Accounts receivable	35,254	83,254
Other receivables	(2,057)	4,856
Inventories	631	8,141
Real estate for sale and prepayment for land purchases	(865,710)	815,083
Prepayments	(6,203)	15,090
Other current assets	(279)	390
Contract liabilities	(50,221)	(146,938)
Notes payable	(1,152)	35,703
Accounts payable	(1,415)	953
Other payables	5,132	(770)
Receipts in advance	_	2,272
Other current liabilities	(836)	(85)
Net defined benefit liability	(139)	(149)
Cash generated from (used in) operations	(299,079)	1,539,751

## Formosan Rubber Group Inc. and Its Subsidiaries Consolidated Statement of Cash Flows (Continued)

From Jan. 1 to Dec. 31, 2022 and 2021

Unit: In Thousands of NTD

_	2022	2021
Item	Amount	Amount
Interest received	23,152	11,465
Dividends received	297,907	206,140
Interest paid	(8,789)	(4,021)
Income tax paid	(34,602)	(27,851)
Net cash generated by (used in) operating activities	(21,411)	1,725,484
Cash flows from investing activities:		
Cash paid for acquisition of financial assets at fair value through other comprehensive income	(482,646)	(975,223)
Proceeds from financial assets at fair value through other comprehensive income	83,212	86,685
Return of capital from financial assets at fair value through other comprehensive income	2,000	9,000
Cash paid for financial assets at fair value through profit or loss	_	(5,586)
Proceeds from acquisition of financial assets at fair value through profit or loss	_	62,773
Acquisition of property, plant and equipment	(27,218)	(7,797)
Disposal of property, plant and equipment	57	_
(Increase) in refundable deposits	(750)	(37,335)
Decrease in other financial assets	27,620	88,033
(Increase) decrease in other non-current assets	2,949	(2,186)
Net cash (used in) investing activities	(394,776)	(781,636)
Cash flows from financing activities:		
(Decrease) in short-term borrowings	825,000	65,000
Increase (Decrease) in short-term notes and bills payable	(119,990)	149,892
Increase in guarantee deposits received	4,118	1,060
Payments of lease liabilities	(5,391)	(5,014)
Cash dividends paid	(410,791)	(513,489)
Payments to acquire treasury shares	(105,816)	_
Net cash generated by (used in) financing activities	187,130	(302,551)
Effect of exchange rate changes on cash and cash equivalents	35,875	(20)
Net Increase (Decrease) in cash and cash equivalents	(193,182)	641,277
Cash and cash equivalents at beginning of year	2,012,367	1,371,090
Cash and cash equivalents at end of year	\$ 1,819,185	\$ 2,012,367

#### Notes to Consolidated Financial Statements

From Jan. 1 to Dec. 31, 2022 and 2021

(Expressed in thousands of New Taiwan dollars, except as otherwise indicated)

#### 1. Company profile

Formosan Rubber Group Inc. (hereafter referred to as the "FRG") was founded in 1963 under the Company Act of the Republic of China. The company produces and markets rubber sheets, plastic sheets, plastic foam sheets and PVC resin sheets, as well as the relevant materials. In order to diversity its operations, FRG started in September 1995 the property development business and the leasing, sale and management operations for its own properties and land. FRG became a listed company on the Taiwan Stock Exchange in March 1992.

The consolidated financial statements consist of FRG and its subsidiaries (collectively the "Company").

#### 2. Date and procedure approving financial statements

The consolidated financial statements were approved and published by the board of directors on March 15, 2023.

#### 3. Application of new standards, amendments and interpretations

(1) Effect of the adoption of new issuances of or amendments to International

Financial Reporting Standards ("IFRS") as endorsed by the Financial Supervisory

Commission ("FSC")

Initial application of the amendments to the International Financial Reporting Standards, International Accounting Standards, IFRIC Interpretations, and SIC Interpretations endorsed and issued into effect by the Financial Supervisory Commission, there is no significant impact on the Company's financial status and operating results.

(2) Effect of new issuances of or amendments to IFRSs as endorsed by the FSC but not yet adopted by the Company

The IFRSs of new standards, interpretations and amendments endorsed by FSC effective from 2023 are as follows:

New, Revised or Amended Standards, and Interpretations	Effective Date Issued by IASB
Amendments to IAS 1 "Disclosure of Accounting Policies"	January 1, 2023
Amendments to IAS 8 "Definition of Accounting Estimates"	January 1, 2023
Amendments to IAS 12 "Deferred Tax related to Assets and	January 1, 2023
Liabilities arising from a Single Transaction"	-

The Company is evaluating the impact of its initial adoption of the abovementioned standards and interpretations on its consolidated financial position and consolidated financial performance. The related impact will be disclosed when the Company completes the evaluation.

#### (3) The IFRSs issued by IASB but not yet endorsed by FSC

As of the date the following IFRSs that have been issued by the IASB, but not yet endorsed by the FSC:

New, Revised or Amended Standards, and Interpretations	Effective Date Issued by IASB
Amendments to IFRS 10 and IAS 28 "Sale or Contribution of Assets between An Investor and Its Associate or Joint Venture"	To be determined by IASB
Amendments to IFRS 16 "Leases Liability in a Sale and leaseback"	January 1, 2024
IFRS 17 "Insurance Contracts"	January 1, 2023
Amendments to IFRS 17	January 1, 2023
Amendments to IFRS 17 "Initial Application of IFRS 9 and IFRS 17 - Comparative Information"	January 1, 2023
Amendments to IAS 1 "Classification of Liabilities as Current or Non-current"	January 1, 2024
Amendments to IAS 1 "Non-current Liabilities with Covenants"	January 1, 2024

The Company is evaluating the impact of its initial adoption of the abovementioned standards and interpretations on its consolidated financial position and consolidated financial performance. The related impact will be disclosed when the Company completes the evaluation.

#### 4. Summary of significant accounting policies

#### (1) Compliance statement

This is the Company's first set of consolidated financial statements prepared according to the Regulations Governing the Preparation of Financial Reports by Securities Issuers, and the International Financial Reporting Standards (IFRS), International Accounting Standards (IAS) and IFRIC as well as interpretation announcements approved by the FSC.

#### (2) Preparation bases

Other than the financial assets measured at the fair value and the pension liability recognized with the net value (assets less the present value of the liabilities due to defined benefits), the consolidated financial statements are based on historical costs, usually the fair value paid for the acquisition of assets.

#### (3) Consolidated bases

The consolidated financial statements include the financials of FRG and the entities (subsidies) it controls.

The consolidated comprehensive income statement has incorporated the operating incomes or losses of the acquired or disposed subsidiaries as of the dates of acquisition or disposal. Other comprehensive incomes of the subsidiaries are contributions to the FRG's owner's equity and non-controlling interests. In other words, the non-controlling interests are the loss balance.

The financial reporting of subsidiaries has been appropriately adjusted so that their accounting policies are consistent with the Company.

All the major transactions, balances, gains and losses between the Company and consolidated entities have been completely eliminated upon consolidation.

In case of any change in the ownership' equity of subsidies without causing the Company to use the control over the subsidies, such changes are treated as equity transactions. In order to reflect the corresponding change to the Company's shareholders' equity and non-controlling interests, the book values shall be adjusted. The delta between the adjustment in non-controlling interests and the fair value paid or received shall be recognized as part of the Company's owners' equity.

Upon the loss of the control over a subsidiary, the gain or loss from the disposal is the delta between the following: (1) the sum of the fair values charged for the assets and the fair value for the residual investment into the former subsidiary as of the date of control loss; (2) the sum of the book values for the assets (including goodwill), liabilities and non-controlling interests of the former subsidiary as of the date of control loss. All the values recognized for the subsidiary concerned in other comprehensive incomes and the accounting treatment for the disposal of the relevant assets or liabilities must comply with the same basis.

The residual investment in the former subsidiary is based on the fair value on the date of control loss.

A. The detailed information of subsidiaries included in the consolidated financial statements, as follows:

Investing company	Subsidiary	Percentage of shares held by this Company	
Investing company		Dec. 31, 2022	Dec. 31, 2021
FRG	Ban Chien Development Co., Ltd. (Taiwan)	100%	100%
FRG	FRG US Corp. (San Francisco)	100%	100%

- a. Ban Chien Development Co., Ltd. is engaged in the development of residential and commercial buildings for renting and selling. The construction of such buildings is outsourced.
- b. In order to jointly invest in the development project of 950 Market Street in San Francisco, USA with Continental Construction Group, the establishment of FRG US Corp. was approved by the board of directors in 2017, As of December 31, 2022, with an investment limit of USD 32,000 thousand. Its main businesses are real estate investment, development and rental and sales of premises.

As of December 31, 2022 and 2021, FRG has remitted Investment funds are NT\$560,933 thousand (USD18,252 thousand) and NT\$461,349 thousand (USD15,052 thousand).

- c. The financial statements of the consolidated subsidiaries are based on their audited financial statements during the same period.
- B. Subsidiaries not included in the consolidated financial statements:

The major business site of the Company's subsidiary Kingshale Industrial Limited is in Hong Kong and the Company has held 99.99% of the subsidiary's voting shares and ownership. The subsidiary is an intermediary company entrusted by the Company to transfer its investment in mainland China. For the current period, Kingshale Industrial Limited did not have any material transactions with the Company, and it did not have any material assets and liabilities left at the end of the period either. Hence, it was not included in the consolidated financial statement as an entity.

C. Subsidiaries that have non-controlling interests that are material to the Company: none

#### (4) Foreign Currency

The individual financial statements for the consolidated entities are prepared and presented in the functional currency for these entities (i.e. the currency used in the economy they operate in). The functional currency and the presentation currency of FRG's consolidated financial statements is NT Dollars. All the financial performances and statuses are converted into the NT dollars for the preparation of the consolidated statements.

Any transactions not in the functional currency shall be converted and recognized according to the exchange rate on the transaction dates in the preparation of the individual financial statements for the consolidated entities. The monetary items in foreign currencies shall be recalculated according to the spot exchange rate on the end-of-the-period date. Any difference resultant from exchange rates shall be recognized as profits or losses during the period. The non-monetary items in foreign currencies measured with the fair value shall be recalculated according to the exchange rate on the date of fair value determination. Any different resultant from exchange rates shall be recognized as profits or losses during the period. However, any difference as a result of changes in the fair value shall be recognized as other comprehensive incomes or losses. The non-monetary items in foreign currencies measured by historical costs shall not be recalculated.

For the purpose of presenting consolidated financial statements, the functional currencies of the group entities are translated into the presentation currency, the New Taiwan dollar, as follows: Assets and liabilities are translated at the exchange rates prevailing at the end of the reporting period; and income and expense items are translated at the average exchange rates for the period. The resulting currency translation differences are recognized in other comprehensive income.

On the disposal of a foreign operation, all of the exchange differences accumulated in equity in respect of that operation attributable to the owners of the Corporation are reclassified to profit or loss.

In relation to a partial disposal of a subsidiary that does not result in the Corporation losing control over the subsidiary, the proportionate share of accumulated exchange differences is re-attributed to non-controlling interests of the subsidiary and is not recognized in profit or loss. For all other partial disposals, the proportionate share of the accumulated exchange differences recognized in other comprehensive income is reclassified to profit or loss.

#### (5) Standards to classify current and non-current assets and liabilities

The basis for current and non-current assets and liabilities for the real estate development business is based on the operating cycle. All the other items following the principles below:

Current assets are the assets held for trading purposes or expected to be realized or exhausted within one year. Any assets not classified as current are non-current assets. Current liabilities are the liabilities held for trading purposes or expected to be repaid within one year. Any liabilities not classified as current are non-current liabilities.

#### (6) Cash equivalents

Cash equivalents can be converted into a fixed amount of cash at any time. They are short-term, highly liquid investments with minimum changes in value.

Bank overdrafts, a credit facility that can be immediately repaid, are part of the Company's cash management. They are reported under cash and cash equivalents in the statement of cash flows, and as an item in short term loans in current liabilities on the balance sheet.

#### (7) Inventory and real estate for sale and real estate under construction

Inventories include raw materials, supplies, finished goods and work-in-process. Inventories are measured at the lower of cost or net realizable value. Comparisons between cost and net realizable value are made on an item-by-item basis, except for inventories of the same type. Net realizable value is the estimated selling price under normal circumstances, less estimated costs to complete and estimated costs to sell. The cost of inventories is calculated using the weighted-average method.

If a house is exchanged for land under a subdivision contract and is classified as land for sale, no gain or loss is recognized on the exchange and revenue is not recognized until the land is sold to the buyer.

#### (8) Investments accounted for under equity method

Investments in associates are reported according to the equity method.

Associates are the companies over which FRG has significant influence. Associates are not entitles of subsidiaries.

The investment in associates shall be recognized as costs under the equity method. After the asset acquisition, the book value shall change in line with the Company's share of profits and losses, other comprehensive income and profit distributions. Meanwhile, the recognized equity value of the associates also changes in line with any increase or decrease in the Company's shares.

If the Company does not subscribe to the new shares of associates on a pro-rata basis according to existing holdings, and any increase or decrease is incurred to the percentage of the Company's holdings and hence net equity value of the investment, the adjustment shall be reflected with the change in capital surplus and according to the equity method. If the Company has not subscribed or acquired to new shares on a pro-rata basis and seen a reduction in its stake in the associates, the amounts recognized in other comprehensive income and the reclassification as a result of the values for the associates concerned should have the same basis for accounting treatment as if the assets or the liabilities of the associates were directly disposed. Any debit should be made from the capital surplus. However, if the capital surplus is insufficient for debits incurred by investments under the equity method, the debit may be drawn from retained earnings.

The residual investment of the previous associates should be measured with the fair value on the date of loss of significant influence. The delta between the sum of the fair value of the residual investment and the disposal amounts and the book value of the investment on the date of loss of significant control shall be recognized in the income statement during the period. Meanwhile, the values recognized in relation to the associates concerned in other comprehensive income shall have the same accounting basis as if the assets or the liabilities of the associates were directly disposed.

Only the profits and losses resultant from upstream, downstream and lateral transactions with associates not relevant to the Company's stake in the associates

can be recognized in the consolidated financial statements.

#### (9) Property, plant and equipment

The property, plant and equipment are listed in accordance with cost less depreciation and accumulated impairment. Cost shall include the incremental cost able to be directly attributed to acquisition or asset implementation.

Straight-line method is applied to depreciation, by indicating the amount of an asset within the durable service life offset its cost and less its residual value. All the major components of the non-current assets shall be depreciated on a standalone basis. Depreciation is accrued in accordance with the following durable service years: building, 3-55 years; machinery equipment, 3-26 years; transportation and other equipments, 3-10 years.

Estimated durable service life, residual value and depreciation method shall be reviewed at the end of the reporting period; prospective application shall be made for any impact on estimation change.

The profit or loss incurred during disposition or obsolescence of property, plant and equipment shall be recognized in the income statement with the differential amount between the disposition price and asset book account.

#### (10) <u>Investment property</u>

Only if investment properties is attempted for earning rental or capital appreciation or both may it be classified as the investment properties. The investment properties shall be measured according to its original cost, including related transaction cost, and related interest capitalization shall be made during the construction period. Cost model shall be applied to follow-up measurement, to be measured by cost less the amounts of accumulated depreciation and accumulated impairment.

In case straight-line method is applied to depreciation and building depreciation accrued by 23-50 years.

Estimated durable service life, residual value and depreciation method shall be reviewed at the end of the reporting period; prospective application shall be made for any impact on estimation change.

The profit or loss incurred during disposition or obsolescence of property, plant and equipment shall be recognized in the income statement with the differential amount between the disposition price and asset book account.

#### (11) Lease

#### A. The Company as lessor

Leases are classified as finance leases whenever the terms of a lease transfer substantially all the risks and rewards of ownership to the lessee. All other leases are classified as operating leases.

Lease payments (less any lease incentives payable) from operating leases are recognized as income on a straight-line basis over the terms of the relevant leases. Initial direct costs incurred in obtaining operating leases are added to the carrying amounts of the underlying assets and recognized as expenses on a straight-line basis over the lease terms.

When a lease includes both land and building elements, the Company assesses the classification of each element separately as a finance or an operating lease based on the assessment as to whether substantially all the risks and rewards incidental to ownership of each element have been transferred to the Company. The lease payments are allocated between the land and the building elements in proportion to the relative fair values of the leasehold interests in the land element and building element of the lease at the inception of a contract. If the allocation of the lease payments can be made reliably, each element is accounted for separately in accordance with its lease classification. When the lease payments cannot be allocated reliably between the land and building elements, the entire lease is generally classified as a finance lease unless it is clear that both elements are operating leases; in which case, the entire lease is classified as an operating lease.

#### B. The Company as lessee

The Company recognizes right-of-use assets and lease liabilities for all leases

at the commencement date of a lease, except for short-term leases and lowvalue asset leases accounted for applying a recognition exemption where lease payments are recognized as expenses on a straight-line basis over the lease terms.

Right-of-use assets are initially measured at cost, which comprises the initial measurement of lease liabilities adjusted for lease payments made at or before the commencement date. Right-of-use assets are subsequently measured at cost less accumulated depreciation and impairment losses and adjusted for any remeasurement of the lease liabilities. Right-of-use assets are presented on a separate line in the consolidated balance sheets.

Right-of-use assets are depreciated using the straight-line method from the commencement dates to the earlier of the end of the useful lives of the right-of-use assets or the end of the lease terms.

Lease liabilities are initially measured at the present value of the lease payments, which comprise fixed payments and variable lease payments which depend on an index or a rate. The lease payments are discounted using the interest rate implicit in a lease, if that rate can be readily determined. If that rate cannot be readily determined, the Company uses the lessee's incremental borrowing rate.

Subsequently, lease liabilities are measured at amortized cost using the effective interest method, with interest expense recognized over the lease terms. When there is a change in future lease payments resulting from a change in an index or a rate used to determine those payments, the Company remeasures the lease liabilities with a corresponding adjustment to the right-of-use assets. However, if the carrying amount of the right-of-use assets is reduced to zero, any remaining amount of the remeasurement is recognized in profit or loss. Lease liabilities are presented on a separate line in the consolidated balance sheets.

#### (12) Impairment of non-financial assets

The Company shall review the book amounts of tangible assets and intangible

financial assets at the end of the reporting period to decide whether there is any impairment with such assets. In case it shows any impairment situation, the estimated recoverable amount of assets shall decide the recognized loss amount. In case there is no way of estimating the recoverable amount of an individual asset, the Company shall estimate the recoverable amount of the cash-generating unit of the said asset. In case it can be amortized according to a reasonable and conforming basis, shared assets shall also be amortized to an individual cash product sector. Otherwise it shall be amortized to the minimal cash-generating unit group according to a reasonable and conforming basis.

The recoverable amount shall be fair value less sales cost and its use value whichever is higher.

In case the recoverable amount of an asset or cash-generating unit is anticipated to be lower than the book amount, the book amount of the said asset or cash-generating unit shall be adjusted and decreased to its recoverable amount; any impairment loss shall be immediately recognized to the current profit and loss. When any impairment loss reverses in a subsequent period, the book amount of asset or cash-generating unit shall be adjusted and increased to the estimated recoverable amount after revision, provided the book amount after increase shall be limited to the reasonable book amount under the situation when the said asset or cash-generating unit did not recognize an impairment loss in the past years (except for goodwill). The reversed impairment loss shall be immediately

#### (13) Employee benefits cost

recognized to the current profit and loss.

The short-term employee benefits obligation is measured with the basis without discount, and shall be recognized as expenses when providing the related service. Concerning the anticipated payable amount concerning short-term cash bonus or a bonus sharing plan, if it is a current legal or prescribed obligation to be borne by a company due to the past service provided by employees, and the said obligation can be estimated in a reliable manner, such amount shall be listed as liability.

When an expense belongs to defined contribution plans, during the service period provided by employees, it is required to recognize the pension amount

contributable as the current expense.

The cost of defined benefits (including service costs, net interests and remeasurements) shall be calculated according to the projected unit credit method. Service costs and net interests of the defined benefits liabilities shall be recognized as employee benefits expenses when incurred, or when the defined benefit plans is modified, shortened or repaid. The re-measurement shall be recognized as other comprehensive income and the retained earnings. There is not reclassification into profits and losses during subsequent periods.

Net defined benefit liabilities refer to the shortfall appropriation of the defined benefit retirement plan, whereas net defined benefit assets shall not exceed the plan's refunded amount or may reduce the present value of the future appropriation amount.

#### (14) Financial Instrument

Financial assets and financial liabilities shall be recognized when the Company becomes a party of the said financial instrument clause.

Upon the original recognition of financial assets and financial liabilities, they shall be measured according to fair values. Upon the original recognition, concerning the acquired or distributed transaction cost directly attributable to financial assets and financial liabilities (except for the financial assets and financial liabilities classified as measurement according to fair value of profit and loss), it shall be increased or decreased from the fair values of the said financial assets or financial liabilities. The transaction costs of financial assets and financial liabilities directly attributable to the ones measured according to fair values through profit and loss shall be immediately recognized as profit and loss.

#### (15) Financial assets

The convention trading of financial assets is recognized and removed by trading day accounting.

#### A. Type of measurement

Financial assets are classified into the following categories: financial assets

at FVTPL, financial assets at amortized cost, investment in debt instruments measured at FVTOCI, and investments in equity instruments at FVTOCI.

#### a. Financial asset at FVTPL

Financial assets measured at fair value through profit or loss are financial assets mandatorily measured at fair value through profit or loss and financial assets at fair value through profit or loss, designated as upon initial recognition. Financial assets mandatorily measured at fair value through profit or loss include investments in equity instruments that are not designated by the Company to be measured at fair value through other comprehensive income and investments in debt instruments that fail to meet the criteria as to be measured at amortized cost or at fair value through other comprehensive income.

Financial assets measured at fair value through profit or loss are measured at fair value. The dividends and interests generated are recognized in other income and interest income, respectively, and any gain or loss arising from remeasurement is recognized in other gains and losses.

#### b. Measured at amortized cost

When a company after merger simultaneously meets the following two conditions in its investment in financial assets, the financial assets are classified as the ones carried at cost after amortization:

- A) The financial assets are held under a specific operation mode, in which the purpose of the mode is to hold the financial assets in order to collect contract cash flows.
- B) The cash flow generated on a specific date due to contract clauses is completely for the payment of the principal and the interest accrued from the outstanding principal amount.

Subsequent to initial recognition, financial assets measured at amortized cost are measured at amortized cost, which equals to carrying amount determined by the effective interest method less any impairment loss.

Foreign exchange gains and losses are recognized in profit or loss.

Except for the two conditions below, the interest income is calculated by multiplying the effective interest rate by the total book value of the financial assets:

- A) The interest income of the purchased or originated credit-impaired financial assets is calculated by multiplying the credit-adjusted effective interest rate by the cost of amortized financial assets.
- B) The interest income of the financial assets which are not purchased or originated credit-impairment but subsequently become credit-impaired financial assets is calculated by multiplying the effective interest rate by the cost of amortized financial assets.

#### c. Investment in debt instruments measured at FVTOCI

Debt instruments that meet the following two conditions are classified as financial assets at fair value through other comprehensive income:

- A) The debt instruments are held within a business model whose objective is to collect the contractual cash flows and to sell the financial assets; and
- B) The contractual terms give rise on specified dates to cash flows that are solely payments of principal and interest on the principal amount outstanding.

Investments in debt instruments at fair value through other comprehensive income are measured at fair value. Changes in the carrying amount of investments in debt instruments at fair value through other comprehensive income, such as interest revenue calculated using the effective interest method, gain (loss) on foreign exchange and impairment loss or gain on reversal, are recognized in profit or loss. Other changes in the carrying amount of such instruments are recognized in other comprehensive income and will be reclassified to profit or loss when such instruments are disposed of.

## d. Investments in equity instruments at FVTOCI

On initial recognition, the Company may make an irrevocable election to designate investments in equity instruments as at FVTOCI. Designation at

FVTOCI is not permitted if the equity investment is held for trading or if it is contingent considerate on recognized by an acquirer in a business combination.

Investments in equity instruments at FVTOCI are subsequently measured at fair value with gains and losses arising from changes in fair value recognized in other comprehensive income and accumulated in other equity. The cumulative gain or loss will not be reclassified to profit or loss on disposal of the equity investments, instead, they will be transferred to retained earnings.

Dividends on these investments in equity instruments at FVTOCI are recognized in profit or loss when the Company's right to receive the dividends is established, unless the dividends clearly represent a recovery of part of the cost of the investment.

#### B. Impairment of financial assets

At the end of each reporting period, a loss allowance for expected credit loss is recognized for financial assets at amortized cost (including accounts receivable) investments in debt instruments at fair value through other comprehensive income, lease payments receivable due, and contract assets based on their expected credit losses on each balance sheet date.

The loss allowance for accounts receivable and lease payments receivable due is measured at an amount equal to lifetime expected credit losses. For financial assets at amortized cost, when the credit risk on the financial instrument has not increased significantly since initial recognition, a loss allowance is recognized at an amount equal to expected credit loss resulting from possible default events of a financial instrument within 12 months after the reporting date. If, on the other hand, there has been a significant increase in credit risk since initial recognition, a loss allowance is recognized at an amount equal to expected credit loss resulting from all possible default events over the expected life of a financial instrument.

The expected credit loss is calculated according to the average weighted credit loss in which the risk rated ratio of default occurrence is used in calculation. The 12-month expected credit loss represents the credit loss expected to occur

to the financial instruments within 12 months after their reporting day due to possible default. The expected credit loss in the duration period refers to the credit loss expected to occur to the financial instruments in the expected duration period due to possible default.

The Company recognizes an impairment loss in profit or loss for all financial instruments with a corresponding adjustment to their carrying amount through a loss allowance account, except for investments in debt instruments that are measured at fair value through other comprehensive income, for which the loss allowance is recognized in other comprehensive income and does not reduce the carrying amount of the financial assets.

#### (16) Income recognition

After identifying the performance obligations of contracts with the customers, the Company allocates the transaction price to the performance obligations and recognizes revenue when performance obligations are met.

#### (17) Borrowing costs

The cost of borrowing for the funds directly used to acquire, construct or produce the assets (which will reach the status ready for use or available for sale after a long period of time) can be treated as part of the asset costs, until the completion of almost all the necessary activities to get the assets ready for use or available for sale.

Other than the above, all the borrowing costs shall be recognized in the income statement during the current period.

#### (18) Income tax

Income tax expenses include income taxes during the period and deferred income taxes, and should be recognized as income taxes in the profit and loss income, except for the income taxes during the period and deferred income taxes recognized as other comprehensive incomes or directly as an equity item.

#### A. Current tax

The current income tax is based on the taxed income of the said year. Since partial income and expense is taxable item or deductible of other years, or not

attributing to taxable or deductible item in accordance with related tax laws, it causes the taxable income to differ from the reported net profit in the consolidated income statement. The related liabilities of the current income tax are calculated by the legislated or substantially legislated tax rate at the end of the reporting period. It is estimated by the income tax of the previous year, serving as the adjustment of the current income tax.

According to the provisions of Income Tax Law, The unallocated earnings of the Company adding profit-seeking enterprise income tax shall be recognized as the current expense in the allocated earning year resolved in the shareholders' meeting

#### B. Deferred tax

Deferred income tax is recognized by the temporary differential calculation generated from the taxation basis of book amounts of the recorded assets and liabilities and income through taxation calculation. Deferred income tax liabilities in general are recognized by the temporary differences of all future taxes payable. Deferred income tax assets are recognized by all likely future taxes less the deductible temporary difference in use.

Deferred income tax assets and deferred income tax liabilities may only be mutually offset when concurrently conforming to the following conditions: (1) a company has legal execution right to mutually offset the current income tax assets and income tax liabilities; and (2) deferred income tax assets and deferred income tax liabilities are levied by the same taxation authority towards the same tax payment major entity, or levied towards different tax payment corporate entities, yet each major entity attempts to, at each future period of the deferred income tax liabilities or assets pay-off or recovery of the major amount, pay off the current income tax liabilities and assets on netamount basis, or concurrently realize assets and pay off liabilities.

The temporary differences in tax payables related to invested subsidiary company and associates are all recognized as deferred income tax liabilities, provided if the Company can control the time point of temporary difference reverse, and the said temporary differences may very likely not be reversed in

the foreseeable future are excluded. The deferred income tax assets generated from the related deductible temporary differences to this kind of investment and equity can only be recognized in the gains very likely with sufficient taxable income used to realize the temporary differences, and be within the scope of reverse within the anticipated future.

The book amounts of deferred income tax assets shall be reviewed at the end of the reporting period, and adjust and decrease the book amounts for all or partial assets without sufficiently taxable income to serve it to recover. Concerning the ones originally not recognized deferred income tax assets, they shall also be reviewed at the end of the reporting period, and adjust and increase the book amounts for all or partial assets very likely to generate taxable income to serve it to recover.

The deferred income tax assets and liabilities are measured by expected liabilities pay-off or assets in realizing the current tax rate, while the said tax rate shall be based on the legislated or already substantially legislated tax rate at the end of the reporting period. The measurement of deferred income tax liabilities and assets shall reflect the tax consequences of a company generated in expected recovery or pay-off of the book amounts of its assets and liabilities at the end of the reporting period.

#### (19) Treasury stocks

The recovered issued stock shall be recognized as treasury stocks I accordance with the paid cost upon buy-back. In case the disposition price in disposing treasury stocks is higher than the book value, its difference shall be listed as capital surplus – treasury stocks trade; in case the disposition price in disposing treasury stocks is lower than the book value, its difference shall be offset the capital surplus generated from the trade of the treasury stocks of the same category of treasury stocks; in case of any deficit, it shall be debited to keep the surplus. Weighted average shall be applied to the book value of treasury stocks and be separately calculated in accordance with the recovery reasons.

Upon cancellation of treasury stocks, it shall be debited to keep the capital surplus – stock issue premium and share capital; in case its book value is higher than the total sum of par value and stock issue premium, its difference shall offset

the capital surplus generated from the trade of the treasury stocks of the same category of treasury stocks; in case of any deficit, it shall be debited to offset retained earnings; in case the book value of treasury stocks is lower than the total amount of par value and stock issue premium, it shall be credited as the capital surplus generated from the trade of the treasury stocks of the same category of treasury stocks.

# 5. <u>Citical Accounting Judgements</u>, <u>And Key Sources Of Estimation And</u> Uncertainty

The Company upon applying the accounting policy stated in Note 4 provides related judgments, estimations and assumptions for the information acquired from other resources which are based on historical experience and other factors deemed crucial. The actual result may differ from what is estimated.

The Company shall be continuously reviewing estimations and basic assumptions. In case the revision of estimations would influence the current period, then the current recognition shall be revised in accounting estimations. In case the revision of accounting estimations would concurrently influence the current period and future period, then the estimations revision shall be recognized in both the current period and future period.

The following shows the information related to major assumptions made in the future, and other major sources of uncertainty at the end of the financial reporting period; the said assumptions and estimations have risks of causing book amounts of assets and liabilities to incur major adjustments in the following fiscal year.

#### (1) Evaluation of inventory and real estate for sale

Since inventory and real estate for sale shall be priced by cost and net cash realizable value whichever is lower, therefore the Company shall use judgments and estimations to determine the net cash realizable value at the end of the financial reporting period.

Since industry rapidly changes, the inventory and real estate for sale of the Company at the end of the financial reporting period due to the amounts of normal wear and tear, obsolescence, or without market selling price, offsets its

cost to decrease to its net cash realizable value. The evaluation of this inventory and real estate for sale mainly based on the product demand in the future specific period as estimation basis; therefore, it may generate major changes.

(2) Impairment evaluation of tangible assets and intangible assets (except for goodwill)

During the asset impairment evaluation process, the Company shall rely on subjective judgments and, with basis on asset use mode and rubber, real estate industry characteristics, determine independent cash flow asset durable years and future likely generated revenues and expenses of specific asset groups; any change in estimations from changes in economic status or corporate policies may likely cause major impairment in the future.

## 6. Cash and cash equivalents

	Dec. 31, 2022		Dec. 31, 2021		
Cash and petty cash	\$	519	\$	562	
Cash in bank		410,010		983,195	
Cash equivalent					
Commercial paper		195,906		855,810	
Time deposits with maturity		1,212,750		172,800	
Total	\$	1,819,185	\$	2,012,367	
7. Financial assets at fair value through pro	fit or l	oss-current			
	Dec. 31, 2022		Dec. 31, 2021		
Current financial assets at fair value through profit or loss, designated as upon initial recognition					
Fund	\$	16,963	\$	18,953	
8. Financial assets at fair value through oth	er com	prehensive inco	ome		
	Dec. 31, 2022		D	ec. 31, 2021	
Equity instruments					
Stock of domestic listed (OTC) companies	\$	4,051,108	\$	3,657,751	

Stock of foreign listed (OTC) companies	2,329	2,329
Stock of emerging companies	_	7,860
Stock not classified to listed (OTC) and emerging companies	88,526	162,454
Stock of foreign companies	471,241	413,307
Debt instruments		
Financial bond	14,712	13,257
Plus (Less): adjustment of financial assets for transaction	239,688	556,794
Total	\$ 4,867,604	\$ 4,813,752
Current	\$ 4,385,379	\$ 4,283,699
Non-current	\$ 482,225	\$ 530,053

- (1) The Company signed a loan business trust contract with MasterLink Securities Corporation on June 5, 2015, delivering the trust of partial listed (OTC) companies stocks to MasterLink Securities Corporation for management, use, while the beneficiary of the trust revenue was the Company. The trust and credit line loan contract with MasterLink Securities Corporation was terminated on July 16, 2022.
- (2) The Company signed a securities lending agreement with SinoPac Securities Corporation on April 10, 2020. Dividends and bonuses, being generated during the loan period should be repaid to the company. According to the agreement, when there is no loan transaction for more than three consecutive years, the agreement would be terminated. As of December 31, 2022, there was no stock lending.
- (3) Credit risk management for investments in debt instruments

Investments in debt instruments were classified as at FVTOCI:

	De	ec. 31, 2022	Dec. 31, 2021		
Gross carrying amount	\$	14,712	\$	13,257	

Less: Allowance for impairment loss		(41)	(209)
Amortized cost		14,671	13,048
Adjustment to fair value		(728)	255
Total	\$	13,943	\$ 13,303

The Company only invests in debt instruments that have low credit risk for the purpose of impairment assessment. The Company continuously tracks information to monitor changes in the credit risk of the debt instruments that it invests in, and also reviews other information such as material information about the debtor to assess whether there is a significant increase in credit risk since the investment was recognized.

The Company considers the historical default rates of each credit rating supplied by external rating agencies to estimate 12-month or lifetime expected credit losses.

The book amounts of investments in each credit level debt instrument and the applicable expected credit loss rates are as follows:

Dec. 31, 2022

Credit Rating	Expected credit loss rate	compreh measured	ough other ensive income at fair value of k amount
Performing	0.30%	\$	14,712
	Dec. 31, 2021		
Credit Rating	Expected credit loss rate	compreh measured	ough other ensive income at fair value of k amount
Performing	1.55%	\$	13,257

The allowance for impairment loss of investments in debt instruments at FVTOCI is as follows:

	For the	Year Ended	For the Year Ende		
	December 31, 2022		December 31, 2022 December 31, 202		
Balance, beginning of year	\$	209	\$	532	

New purchase in this period		_		209	
Derecognise in this period		_		(532)	
Changes in risk parameters		(168)		_	
Balance, end of year	\$	41	\$	209	
9. Notes and accounts receivable ,net					
	Dec	e. 31, 2022	Dec. 31, 2021		
Notes receivable	\$	75,494	\$	30,188	
Allowance for doubtful accounts		(755)		(302)	
Net amount	\$	74,739	\$	29,886	
	Dec. 31, 2022		Dec. 31, 2021		
Accounts receivable	\$	84,584	\$	117,949	
Allowance for doubtful accounts		(1,750)		(2,786)	
Allowance for sales returns and discounts		(1,888)		_	
Net amount	\$	80,946	\$	115,163	

(1) The crediting period of the Company to a customer in principle shall be 30 days after the invoice date, while partial customers are credit time 30 days to 90 days. In addition to the actual credit impairment of individual customers, the Company makes reference to historical experience, considers the financial situation of individual customers and the industry, competitive advantage and prospects, and differentiates customers into different risk groups and incorporates forward-looking information. The expected loss rate of the Company recognizes the allowance loss.

(2) Aging analysis of accounts receivable of the Company is stated as follows:

		Dec. 31, 2022						
	Carrying amount of accounts receivable		Expected credit loss rate	Loss allowance for lifetime expected credit losses				
Non past due	\$	157,134	1~2%	\$	2,352			
Past due less than 90 days		2,091	2~5%		87			

Past due 91-180 days		787	10~20%			_
Past due 181-365 days		_	50%			_
More than 366 days past due		66	100%			66
	\$	160,078			\$	2,505
			Dec. 31, 202	1		
	of	ing amount accounts ceivable	Expected cred loss rate	dit	lifetii	llowance for ne expected dit losses
Non past due	\$	138,004	1~2%		\$	2,444
Past due less than 90 days		6,667	2~5%			142
Past due 91-180 days		3,202	10~20%			238
Past due 181-365 days		_	50%			_
More than 366 days past due		264	100%			264
	\$	148,137			\$	3,088
(3) Movements of the loss allows	ance of	fnotes and	accounts recei	ivab	le wer	e as follow
			2022		20	)21
Balance, beginning of year		\$	3,088	\$		2,812
Expected credit impairment (gain)	loss		(583)			276
Amount written off			_			_
Balance, end of year		\$	2,505	\$		3,088
10. <u>Inventories</u>						
		Dec.	31, 2022	]	Dec. 3	1, 2021
Raw materials		\$	78,208	\$		79,837
Work-in-process			19,426			21,079
Finished goods			113,040			110,389
Total		\$	210,674	\$		211,305
The cost of sales related to inver	itory is	as follows	<b>3:</b>			
			2022		20	)21
Cost of inventories sold		\$	773,309	\$		715,210
Provision for (Reversal of) loss inventories	on		(15,088)			2,118
Unamortized fixed manufacturi	ng cost	ts	9,963			9,617

Total	\$ 768,184	\$ 726,945

Reversal of loss on inventories is due to the removal part of the inventory that has been listed for decline in price.

# 11. Real estate for sale and prepayment for land purchases / Contract liabilities

	Real estate for sale and prepayment for land purchases		Contract liabilities							
	Dec	. 31, 2022	Do	ec. 31, 2021	Dec. 3	31, 2022	Dec	. 31, 2021	Ja	n. 1, 2021
Bridge Upto Zenith Project at Banqiao	\$	34,016	\$	51,276	\$	-	\$	_	\$	_
Modesty Home Project at Banqiao		14,923		14,923		_		_		_
Legend River Project at Xindian		92,728		92,728		-		-		-
Treasure Garden Project in Taichung City		236,653		236,653		-		-		-
55 TIMELESS Project in Taipei City		350,489		571,120		_		34,552		162,233
La Bella Vita Project in Taichung City		740,180		933,065		_		15,669		34,926
Serif Project in San Francisco		_		72,891		_		_		_
Ambassador Hotel Project in Kaohsiung City-Real estate under construction		1,440,362		_		_		_		_
Ambassador Hotel Project in Kaohsiung City- Prepayment for land purchases		_		143,877		_		_		_
	\$	2,909,351	\$	2,116,533	\$	_	\$	50,221	\$	197,159

Please see note 31 for the status of transactions with related parties.

# 12. Other financial assets

	Dec. 31, 2022		Dec	2. 31, 2021
Pledged time deposits	\$	20,000	\$	20,000
Time deposits with maturity over three months		_		27,620
Total	\$	20,000	\$	47,620
Current	\$	_	\$	27,620

Non-current	\$	20,000	\$	20,000
Interest rate range %	0.595~1.45		0	2~0.825

The pledged time deposit serves as guaranty for logistics business and it is shown in Note 32.

# 13. Investments accounted for using equity method

The investment of associates is listed as follows:

		Book	valu	ie	The percentage of ownership interest and voting right directly held by the Company		
Name of Investee	De	Dec. 31, 2022 Dec. 31, 2021		Dec. 31, 2022	Dec. 31, 2021		
Unlisted (OTC) companies							
Formosan Construction Corp. (Taiwan)	\$	63,226	\$	61,540	26.20	26.20	
Fenghe Development Co., Ltd. (Taiwan)		31,741		32,570	39.90	39.90	
Rueifu Development Co., Ltd. (Taiwan)		8,404		8,465	48.26	48.26	
Total	\$	103,371	\$	102,575			

Information about associates that are not individually material was as follows

	2022		2021
The Company's share of:			
Net profit (loss) from continuing operations for the year	\$ 5,476	\$	7,079
Other comprehensive income	(4,680)		(6,470)
Total comprehensive profit (loss)	\$ 796	\$	609

The investment gains and losses and other comprehensive income for the associates under the equity method have been recognized according to their audited financials.

# 14. Property, plant and equipment

		For the Year Ended December 31, 2022										
Item	Balance, Beginning of Year		Additions		Disposals		Reclassification		Balance, End of Year			
Cost												
Land	\$	444,026	\$	_	\$	_	\$	_	\$	444,026		
Building		580,509		19,191		_		_		599,700		
Machinery equipment		795,359		3,460		_		_		798,819		
Transportation equipment		14,039		_		(2,190)		_		11,849		
Other equipment		154,227		4,195		_		_		158,422		
Unfinished construction and equipment to be inspected		_		372		_		_		372		

Total	1,988,160	 27,218	(2,190)		 2,013,188
Accumulated depreciation &					
Building	373,474	13,535	_	_	387,009
Machinery equipment	677,453	18,545	_	_	695,998
Transportation equipment	13,437	159	(2,190)	_	11,406
Other equipment	114,717	10,640	_	_	125,357
Total	1,179,081	\$ 42,879	\$ (2,190)	\$ _	1,219,770
Net	\$ 809,079			<u>.</u>	\$ 793,418

	For the Year Ended December 31, 2021									
Item	Balance, Beginning of Year		Additions		Disposals		Reclassification		Balance, End of Year	
Cost										
Land	\$	444,026	\$	_	\$	_	\$	_	\$	444,026
Building		579,218		1,291		_		_		580,509
Machinery equipment		790,373		4,986		_		_		795,359
Transportation equipment		13,859		180		_		_		14,039
Other equipment		152,886		1,341		_		_		154,227
Total		1,980,362		7,798		_				1,988,160
Accumulated depreciation &	im	pairment								
Building		359,975		13,499		_		_		373,474
Machinery equipment		658,828		18,625		_		_		677,453
Transportation equipment		13,352		85		_		_		13,437
Other equipment		99,768		14,949		_		_		114,717
Total		1,131,923	\$	47,158	\$	_	\$	_		1,179,081
Net	\$	848,439			-				\$	809,079

- (1) The book values of land are adjusted with basis on the government published land value of 1975, 1979, 1980 and 1981 as well as current government-declared land value of 1992 and 2000; plant buildings and various equipments are reevaluated in accordance with the commodity price indices in 1973 and 1980. Besides, the original revaluation increments are adjusted in relation to the tax rates of land value increment in compliance with land tax laws in January 2005.
- (2) The situation of pledge & guarantee in detail is shown in Note 32.

#### 15. Lease

#### (1) Right-of-use assets

reight of use usse	713	For the Year Ended December 31, 2022									
	В	Balance, Beginning of Year		Additions		Disposals		Balance, nd of Year			
Cost											
Building	\$	51,552	\$	_	\$	_	\$	51,552			
Transportation equipment		_		1,965		_		1,965			
Total		51,552		1,965		_		53,517			
Accumulated depreciation & impairment											

Building	15,465	5,155	_	20,620
Transportation equipment	_	328	_	328
Total	 15,465	\$ 5,483	\$ _	20,948
Net	\$ 36,087		 	\$ 32,569

For the Year Ended December 31, 2021 Balance, Balance, Beginning Additions Disposals End of Year of Year Cost \$ Building \$ 51,552 51,552 Transportation equipment Total 51,552 51,552 Accumulated depreciation & impairment Building 10,310 5,155 15,465 Transportation equipment Total 10,310 \$ 5,155 \$ 15,465 Net \$ 41,242 \$ 36,087

# (2) Lease liabilities

# For the Year Ended December 31, 2022

	re minimum e payments	Interest	min	ent value of imum lease payments
Less 1 year	\$ 6,108	\$ 333	\$	5,775
Over 1 years	28,201	728		27,473
Total	\$ 34,309	\$ 1,061	\$	33,248

Range of discount rate for lease liabilities were as 1.09%.

# For the Year Ended December 31, 2021

	re minimum e payments	Interest	mini	ent value of mum lease ayments
Less 1 year	\$ 5,439	\$ 370	\$	5,069
Over 1 years	32,638	1,033		31,605
Total	\$ 38,077	\$ 1,403	\$	36,674

Range of discount rate for lease liabilities were as 1.09%.

## (3) Other lease information

2022	2021

Expenses relating to short-term leases	\$ _	\$ _
Total cash (outflow) for all lease agreements	\$ (5,391)	\$ (5,014)

(4) Please see note 31 for the status of transactions with related parties.

# 16. Investment property, net

	For the Year Ended December 31, 2022										
Item	Balance, Beginning of Year	eginning Additions Disposals Impairment		Disposals Impairment		Effect of exchange rate changes		Е	Balance, and of Year		
Cost				-							
Land	\$ 1,098,862	\$	25,111	\$	_	\$	_	\$	2,755	\$	1,126,728
Building	2,653,319		47,780		_		_		5,241		2,706,340
Total	3,752,181		72,891		_		_		7,996		3,833,068
Accumulated d	epreciation & in	npair	ment_								
Land	228,852		_		_		8,206		_		237,058
Building	866,440		56,001		_		10,639		(296)		932,784
Total	1,095,292	\$	56,001	\$	_	\$	18,845	\$	(296)		1,169,842
Net	\$ 2,656,889									\$	2,663,226
Fair value	\$ 4,451,589									\$	4,306,918
		-									

		For the Year Ended December 31, 2021										
Item	į	Balance, Beginning of Year	1	Additions	D	oisposals	Im	pairment	Recl	assification	Ε	Balance, End of Year
Cost												
Land	\$	1,098,862	\$	_	\$	_	\$	_	\$	_	\$	1,098,862
Building		2,653,319				_		_		_		2,653,319
Total		3,752,181		_		_		_				3,752,181
Accumulated de	pre	eciation & in	npai	rment								
Land		227,637		_		_		1,215		_		228,852
Building		810,967		55,473		_						866,440
Total		1,038,604	\$	55,473	\$	_	\$	1,215	\$	_		1,095,292
Net	\$	2,713,577									\$	2,656,889

# (1) Details of land:

Fair value

\$ 4,133,740

_	Dec.	31, 2022	Dec.	31, 2021
	Ping Cost		Ping	Cost
Oiashui Section, Longtan	14,447	\$ 42,643	14,447	\$ 42,643
Dahu Section, Miaoli	230,253	473,971	230,253	473,971
Nankan Section, Taoyuan	14,696	265,779	14,696	265,779
Xinban Section, Banqiao	140	311,775	140	311,775
Zhuangjing Section, Xindian	53	4,694	53	4,694

\$ 4,451,589

Serif Project in San Francisco	_	27,866	_	_
Total		\$1,126,728		\$1,098,862

(2) The Company leases the real estate held for investment, with the lease period as January 1, 2008 to December 31, 2028. Provisions for the lessee to adjust the rent based on market rents when exercising the renewal rights. The lessee does not have a preferential purchase right for the real property at the end of the lease term.

The maturity analysis of lease payments receivable under operating leases of investment properties as of was as follows:

	Dec. 31, 2022		De	c. 31, 2021
Year 1	\$	140,099	\$	139,685
Year 2		90,903		113,119
Year 3		24,372		77,166
Year 4		11,166		21,804
Year 5		11,166		11,166
Over 5 years		1,695		12,861
Total	\$	279,401	\$	375,801
Year 5 Over 5 years	\$	11,166 1,695	\$	11,166 12,861

- (3) As of December 31, 2022 and December 31, 2021, the book value of the investment properties let out stood at NT\$2,363,379 thousand and NT\$2,354,345 thousand, respectively. The rent incomes during 2022 and 2021 totaled NT\$213,571 thousand and NT\$191,080 thousand, respectively.
- (4) The fair value of investment properties is based on the transaction prices of adjacent assets, the economic environment and changes in the current land values published by the Taiwanese government. The assessment is based on market comparators and discounted cash flows. It is Level 3 fair value according to IFRS.
- (5) As of December 31, 2022 and 2021, the land at Dahu Section of Miaoli accumulated losses of reduction were NT\$231,549 thousand and NT\$228,852

thousand respectively.

(6) Details of the farm land lots registered in others' names due to legal restrictions:

	Dec. 31, 2022		Dec. 31, 2021		
Oiashui Section, Longtan	\$	35,100	\$	35,100	
Dahu Section, Miaoli		94,241		94,241	
Nankan Section, Taoyuan		17,631		17,631	
Total	\$	146,972	\$	146,972	

For the security measures of the aforementioned pieces of farm land, the Company has already periodically checked relevant land transcripts and dispatched its personnel to conduct investigation at any time in order to keep abreast of the use of the land. Part of the land has been pledged to the Company. Please see note 31 (2) D for the status of transactions with related parties.

(7) The situation of already providing to serve as loan guarantees from financial industries in detail is shown in Note 32.

#### 17. Short-term borrowings

	D	ec. 31, 2022	De	ec. 31, 2021
Bank unsecured borrowings	\$	740,000	\$	415,000
Bank guaranteed loan		500,000		
Total	\$	1,240,000	\$	415,000
Interest rate range %	1.48~2.19		0.52~0.99	
18. Short-term notes and bills payable				
	D	ec. 31, 2022	De	ec. 31, 2021
Commercial paper payable	\$	40,000	\$	160,000
Less: Unamortized discount		(106)		(116)
Net amount	\$	39,894	\$	159,884
Interest rate range %		1.5~2.39	(	0.5~0.79

The situation of pledge & guarantee in detail is shown in Note 32.

## 19. Employee pensions

(1) Defined contribution plans

The employee retirement plan established by the Company in accordance with "Labor Pension Act" belongs to a defined contribution plans. Concerning the above, the Company would contribute 6% of the monthly salaries of employees to the exclusive individual accounts of Labor Insurance Bureau. In accordance with the above related regulations, the pension costs recognized as expenses in the consolidated comprehensive income statement in 2022 and January 1 to December 31, 2021 are respectively NT\$6,231 thousand and NT\$6,225 thousand.

## (2) Defined benefit plans

A. The employee retirement plan established by the Company in accordance with "Labor Standard Act" is a defined benefit plans. In accordance with the regulations of the said plan, the employee pensions are calculated by service years and the average wage of six months prior to retirement. For the above, the Company would contribute 2% of the total employee salaries as employee pension fund, to the Supervisory Committee of Workers' Pension Preparation Fund to be deposited into an exclusive account of Bank of Taiwan. Before the end of year, if it is estimated the balance in the exclusive account is insufficient to pay the estimated labors conforming to retirement conditions in the following year, the Company would contribute the differential amount at once before the end of March in the following year.

The retired pension cost amount in consolidated comprehensive income statement listed to expense related to defined benefit plan is as follows:

2	.022		2021
\$	_	\$	_
	19		10
\$	19	\$	10
	\$	\$ - 19	\$ - \$ 19

Re-measurements

Plan assets returns (excl. amount that covered in net interest income)	218	39
Actuarial profit (loss)-Change of the demographic assumption	(3)	(31)
Actuarial profit (loss)-Change of the financial assumption	358	223
Actuarial profit (loss)- Adjustment with experience	(513)	(83)
Listed to other comprehensive income	\$ 60	\$ 148

The details of the various costs and expenses recognized in profit or loss are as follows:

	 2022	2021
Operating costs	\$ 19	\$ 10
Operating expenses	_	_
Total	\$ 19	\$ 10

The amount listed in the consolidated balance sheet for the obligation occurring from the defined benefit plan is as follows

	Dec. 31, 2022		Dec. 31, 2021		
Defined benefit obligation present value	\$	5,387	\$	5,632	
Plan asset fair value		(2,812)		(2,858)	
Net defined benefit liability (assets)	\$	2,575	\$	2,774	

The changed of defined benefit obligation present value of this Company is as follows:

	 2022	2021		
Beginning defined benefit obligation	\$ 5,632	\$	5,866	
Service cost current period	_		_	
Interest expense	39		21	

Benefits paid from plan assets	(442)		(146)
Re-measurements			
Actuarial (profit) loss- Change of the demographic assumption	3		31
Actuarial (profit) loss- Change of the financial assumption	(358)		(223)
Actuarial (profit) loss- Adjustment with experience	513		83
Ending defined benefit obligation	\$ 5,387	\$	5,632

The changed of plan asset fair value of this Company is as follows:

	2022			2021
Beginning plan asset fair value	\$	2,858	\$	2,796
Interest income		19		10
Re-measurements				
Plan assets returns (excl. amount that covered in net interest income)		218		39
Contribution by employer		159		159
Benefits paid from plan assets		(442)		(146)
Redemption or curtailments payment		_		_
Ending plan asset fair value	\$	2,812	\$	2,858

The assets of defined benefits held by our company are deposited in financial institutions and invested in equity securities in Taiwan and overseas within the percentages and absolute amounts stipulated by the Bank of Taiwan for the discretionary investment of the funds for specific years. The operation of the funds is under the oversight by the Labor Pension fund Supervisory Committee. The minimum yields on the funds p.a. shall not fall below the two-year time deposit rates offered by local banks. Any insufficiency shall

be made up by the national treasury following the approval from competent authorities.

Classification of Fair Values for Planned Assets

	2022	2021	
Cash and cash equivalents	\$ 2,812	\$	2,858

B. The main assumptions of the Company's actuarial valuation are as follows:

	Dec. 31, 2022	Dec. 31, 2021
Discount rate	1.30%	0.70%
Expected increase in future salaries	2.00%	2.00%

The Company is exposed to the following risks due to the pension system stipulated by the Labor Standards Act:

a. The impact of the book value of the retirement pensions is as follows for any delta of each 0.25 basis points between the discount rate (or the expected increase in future salaries) and management estimates in 2022 and 2021.

	Effect on present value of defined benefit obligation					
Dec. 31, 2022	ass	ctuarial sumption ased 0.25%	ass	ctuarial umption sed 0.25%		
Discount rate	\$	\$ (141)		146		
Expected increase in future salaries	\$	144	\$	(140)		
	Effect on present value of defined benefit obligation					
Dec. 31, 2021	Actuarial assumption increased 0.25%		ass	etuarial umption sed 0.25%		
Discount rate	\$ (155)		\$	161		

Since actuarial assumptions may be mutually related, the possibility of change in an only one assumption is not high. Therefore, the above sensitivity analysis may be unable to reflect the actual change situation of the current value of defined benefits. Besides, in the above sensitivity analysis, the actuary of current value of defined benefits obligations at the end of the reporting period applies projected unit credit method, measured by the same basis of defined benefits liabilities listed in the consolidated balance sheet.

b. The Company expects to contribute the amount of NT\$140 thousand to the defined benefit plans within one year after December 31, 2022; the weighted average duration of defined benefits obligations is 10 years.

## 20. Equity

## (1) Share capital - common stock

	Dec	c. 31, 2022	Dec. 31, 2021		
Authorized capital	\$	6,800,000	\$	6,800,000	
Issued capital	\$	3,373,260	\$	3,423,260	

The face value of the issued ordinary shares is NT\$10 per share. Each share has one vote and the right to dividends.

Treasury stocks of NT\$50,000 thousand was cancelled from January 1 to December 31, 2022.

#### (2) Capital surplus

	Dec. 31, 2022		Dec. 31, 2021	
Premium on capital	\$	716	\$	727
Conversion premium of corporate bonds		444,133		450,718
Gains of disposal of assets		1,238		1,238
Equity net value change of associates by equity method		3,658		3,658

Total \$ 449,745 \$ 456,341

In accordance with regulations in laws, the capital surplus shall not be used except for covering company losses, but concerning the overage obtained from issued stock over par value (including issuance of common stock above par value, the premium on capital stock of stock issued for merge, corporate bond conversion premium and treasury stocks transaction, etc.) and capital surplus generated from income of receiving gifts. In the absence of accumulated losses, the Company may issue cash dividends or bonus shares to existing shareholders on a pro rata basis. Per the requirements of the Securities and Exchange Act, the appropriation of capital surplus to share capital is limited to 10% of the paid-in capital.

## (3) Retained earnings

- A. In accordance with the FRG's Articles of Incorporation, any earnings during the year should be used to pay all the due taxes and make up the prior losses before distributions as follows:
  - a. Provide 10% legal reserve, but it is not applicable to the case where the legal reserve already attains the total capital amount.
  - b. If necessary, in accordance with regulations of laws, allowance or reversal of special reserve shall be provided.
  - c. The earnings during the year available for distributions, along with the undistributed earnings from previous years, shall be distributed according to the proposal from the board. The distribution to shareholders shall be no less than 5% of the distributable accumulated earnings and shall be approved by the shareholders' meetings.

The enterprise life cycle of FRG belongs to "maturity period". However, in order to pursue business sustainable development, respond to the future market demands and consider the future capital expenditure budget of the Company as well as maintenance stable dividend allocation, in which cash dividend shall be no lower than 10% of the total amount of shareholders' dividend. But in case of fund requirements concerning any major investment

plan, major operation change matters and productivity expansion or other major capital expenditures, etc., the board may propose it to be changed to distribution in stock dividend form in whole, and actions may be taken after a report to and consent from the shareholders' meeting.

According to the Articles of Incorporation revised by the shareholders' meeting on June 8, 2022, the Board of Directors is authorized to pass a resolution for the Company to distribute all or part of dividends or statutory surplus reserves and capital reserves in cash with the attendance of two thirds of the directors and the consent of more than half of the directors in attendance, which shall be reported to the shareholders' meeting.

#### B. Legal reserve

Per the regulations set forth by the Company Act, the Company shall appropriate 10% of after-tax earnings as the legal reserve, until the amount of legal reserve is equivalent to that of paid-in capital, or use the earnings to reverse prior losses. In the absence of losses, the portion of reserves exceeding 25% of the paid-in capital can be used to issue cash dividends or bonus shares.

#### C. Special reserve

	Dec. 31, 2022		Dec. 31, 2021	
The number of appropriation arising from the first adoption of IFRSs	\$	296,475	\$	297,955
Decrease in other equity items		_		_
Total	\$	296,475	\$	297,955

Official Letter "Securities Issue" No. 1010012865 and No. 1010047490 released by the Financial Supervisory Commission and the IFRS standards provide answers to the questions regarding the appropriation, utilization and reversal of special reserve. If there is any reversal of the reduction of shareholders' equity, the reserved portion may be used for earnings

distributions.

D. FRG's earnings distributions for 2021 and 2020 were approved by the annual general meetings on March 18, 2022 and August 5, 2021, respectively, as proposed by the board.

	2021	<u> </u>	2020		
	Amount	Dividend per share (TWD)	Amount	Dividend per share (TWD)	
Legal reserve	\$ 78,839		\$ 86,173		
Cash dividend	410,791	\$ 1.2	513,489	\$ 1.5	
Total	\$ 489,630		\$ 599,662		

E. The status for the board of the Company proposed to approve the 2022 earnings allocation proposal on March 15, 2023 is as follows:

	2022					
		Amount		Dividend per share (TWD)		
Legal reserve	\$	67,015				
Cash dividend		404,791	\$	1.2		
Total	\$	471,806				
		·				

The Company's earnings distribution for 2022 is still pending for the approval from the annual general meeting in 2023.

# (4) Other equity interest

			Unr	ealized gains		
	]	Exchange	(le	osses) from		
	differences on		fin	financial assets		
	tra	nslation of	mea	asured at fair		Total
	foreign financial		value through other			
	S	tatements	con	mprehensive		
				income		
Balance on Jan. 1, 2022	\$	(36,371)	\$	581,205	\$	544,834

Exchange differences on translation of foreign financial statements		35,334		_		35,334
Unrealized gains (losses) from financial assets measured at fair value through other comprehensive income		_		(301,020)		(301,020)
Share of loss (profit) of associates accounted for using equity method		_		(4,680)		(4,680)
Disposal of financial assets at fair value through other comprehensive income - equity instrument		_		(6,158)		(6,158)
Balance on Dec. 31, 2022	\$	(1,037)	\$	269,347	\$	268,310
	differ trans foreign	change rences on lation of n financial ements	fii me valu	realized gains losses) from nancial assets easured at fair e through other emprehensive income		Total
Balance on Jan. 1, 2021	\$	(26,658)	\$	84,011	\$	57,353
Exchange differences on translation of foreign financial statements		(9,713)		_		(9,713)
Unrealized gains (losses) from financial assets measured at fair value through other comprehensive income		_		311,821		311,821
Share of loss (profit) of associates accounted for using equity method		_		188,874		188,874
Disposal of financial assets at fair value through other comprehensive income - equity instrument		_		(3,501)		(3,501)
Balance on Dec. 31, 2021	\$	(36,371)	\$	581,205	\$	544,834
(5) Treasury stocks				_	_	_
		Number of shares (thousand shares)			Amount	
Balance on Jan. 1, 2022					)	_
Acquired in this period				5,000		105,816

Cancellation in this period	(5,000)	(105,816)
Balance of Dec. 31, 2022	_	_

- A. FRG in accordance with the regulations of Article 28-2 of Securities Exchange Act, in order to maintain company credit and shareholders' equity, purchased back treasury stocks through resolutions of the board.
- B. The quantity percentage of a company in purchase back outstanding shares in accordance with the regulations of Securities Exchange Act shall not exceed 10% of the total number of shares issued by a company, and the total amount of purchase shares shall not exceed the retained earnings adding the premium of issued shares and the amount of realized capital surplus.
- C. The treasury stocks held by FRG in accordance with the regulations of Securities Exchange Act shall not be pledged, nor shall it enjoy such rights as dividend allocation and voting right, etc.

## 21. Operating revenue

	2022	2021		
Net sales revenue	\$ 986,339	\$	912,233	
Construction revenue	668,816		1,637,012	
Rental and logistics revenue	282,088		245,639	
Total	\$ 1,937,243	\$	2,794,884	

The amount of revenue recognized at the beginning from the contractual liabilities for the period from January 1 to December 31, 2022 and 2021 are respectively NT\$50,221 thousand and NT\$197,159 thousand.

## 22. Operating costs

	2022	2021		
Cost of sales	\$ 768,184	\$ 726,945		
Cost of construction sales	438,332	1,078,791		
Cost of rental and logistics	105,518	105,484		

Total	\$ 1,312,034	\$ 1,911,220
23. Other income		
	2022	2021
Dividend income	\$ 297,907	\$ 206,140
Gain on disposal of investments	_	839
Other	5,642	12,325
Total	\$ 303,549	\$ 219,304
24. Other gains and losses		
	2022	2021
Loss (gain) on disposal of property, plant and equipment	\$ 57	\$ _
Foreign currency exchange gain (loss)	154,578	(37,825)
Net (gain) loss on financial assets and liabilities at fair value through profit or loss	(1,990)	4,046
Miscellaneous expense	(777)	(587)
Impairment loss	(18,845)	(1,215)
Total	\$ 133,023	\$ (35,581)
25. <u>Finance costs</u>		
	2022	 2021
Interest of bank loan	\$ 8,406	\$ 3,595
Interest of lease liabilities	 383	 426
Total	\$ 8,789	\$ 4,021

# 26. Extra information on the items with the expense characteristics

The employee benefits, depreciation, depletion and amortization expenses incurred in this period are summarized below:

	2022			2021			
Operating	Operating	Total	Operating	Operating	Total		

	costs	expense		expense		expense				costs		costs		costs		xpense	
Salary expense	\$ 96,250	\$	52,170	\$ 148,420	\$	93,760	\$	77,673	\$ 171,569								
Labor and health insurance expenses	7,196		5,013	12,209		7,115		4,862	11,977								
Pension expense	4,086		2,165	6,251		4,079		2,156	6,235								
Other Personnel expense	2,112		1,147	3,259		2,732		1,484	4,216								
Personnel expense	\$ 109,644	\$	60,495	\$ 170,139	\$	107,686	\$	86,175	\$ 193,997								
Depreciation expense	\$ 88,450	\$	15,913	\$ 104,363	\$	91,991	\$	15,795	\$ 107,786								

The compensations to employees and the remunerations to directors determined by the board on March 15, 2023 for the year 2022 and on March 18, 2021 for the year 2021 are as follows:

			2022	2	2021			
		A	mount	Estimated proportion	A	mount	Estimated proportion	
Compensations employees	to	\$	8,456	1%	\$	8,402	1%	
Remunerations to di	irectors		8,456	1%		8,402	1%	

FRG shall allocate from annual profits no less than 1% for compensations to employees and no more than 2% for remunerations to directors. However, annual profits should be prioritized for the reversal of cumulated losses if any.

The abovementioned compensations to employees may be paid with cash or shares. The employees include the employees of subsidiaries which meet the criteria set by the board. However, the remunerations to directors shall be paid in cash only.

Any changes to the published consolidated financial statements shall be treated as changes to accounting estimates and adjusted during the following year. There was no difference between the distributed amount of compensations to employees and remunerations to directors for 2020 and 2021, the recognized amount on the consolidated financial statements for 2020 and 2021.

Please refer to the details published on TSE Market Observation Post System for the information regarding the decisions by the board and annual general meetings on compensations to employees and remunerations to directors.

# 27. Income tax

# (1) Income tax recognized in profit & loss

The income tax expense listed as profit & loss is composed of as follows:

	2022		2021	
Income tax current period:				
Occurred in current year	\$	(68,327)	\$	(2,864)
Additionally imposed undistributed earnings		(16,414)		(15,254)
Paid for land value increment tax		(9,925)		(25,323)
		(94,666)		(43,441)
Deferred income tax:				
Occurred in current year		(23,947)		(1,954)
Income tax expense listed as profit & loss	\$	(118,613)	\$	(45,395)

The accounting benefit and income tax expense of current period are adjusted as follows:

	2022	2021		
Income tax calculated according to the regulated tax rate of before-tax net income	\$ 172,393	\$	171,250	
The effect of tax in reconciliation items of income tax:				
When determining taxable income, adjustments should be made to increase (decrease)	(14,573)		(20,402)	
Exemption of domestic securities transaction income	_		562	
Tax-exempt income	(94,165)		(149,805)	
Other	4,672		1,259	
Income tax expense (gain) current period	\$ 68,327	\$	2,864	

# (2) Income tax expense recognized in other comprehensive income

	2022	2021	
Remeasurement of defined benefit plans	\$ (12)	\$	(30)

Unrealized loss on valuation of investments in equity instruments measured at fair value through other comprehensive income	9,899	1,893
Exchange differences on translation of foreign financial statements	(8,834)	2,428
Unrealized loss on valuation of investments in debt instruments measured at fair value through other comprehensive income	197	(251)
Income tax related to other comprehensive income	\$ 1,250	\$ 4,040

# (3) Deferred tax assets and liabilities

The analysis on deferred income tax assets and liabilities in balance sheet is as follows:

	2022							
		Balance, ginning of year		ognized in ofit (loss)	comp	ognized in other orehensive ncome		Balance, nd of year
Net defined benefit liability	\$	554	\$	(27)	\$	(12)	\$	515
Unrealized loss on valuation of investments in equity instruments measured at fair value through other comprehensive income		1,489		_		9,899		11,388
Exchange differences on translation of foreign financial statements		9,093		_		(8,834)		259
Unrealized loss on valuation of investments in debt instruments measured at fair value through other comprehensive income		_		_		146		146
Unrealized exchange loss		208		4,649		_		4,857
Other		34,978		(19,274)		_		15,704
Tax loss carry forwards		6,593		(6,593)		_		_
Investment credits		676		(676)		_		_
Deferred income tax assets	\$	53,591	\$	(21,921)	\$	1,199	\$	32,869
Net defined benefit asset		(1,389)		1,389		_		_
Unrealized loss on valuation of investments in debt instruments measured at fair value through other comprehensive income		(51)		_		51		_
Unrealized exchange gain		(278)		(221)		_		(499)
Other		(363)		(3,194)		_		(3,557)
Land value increment tax		(166,357)		_		_		(166,357)
Deferred income tax (liabilities)	\$	(168,438)	\$	(2,026)	\$	51	\$	(170,413)
	2021							
		Balance, ginning of year		ognized in ofit (loss)	comp	ognized in other orehensive ncome		Balance, nd of year
Net defined benefit liability Unrealized loss on valuation of investments in equity instruments	\$	584 —	\$		\$	(30) 1,489	\$	554 1,489

measured at fair value through other comprehensive income				
Exchange differences on translation of foreign financial statements	6,665	_	2,428	9,093
Unrealized loss on valuation of investments in debt instruments measured at fair value through other comprehensive income	200	_	(200)	_
Unrealized exchange loss	1,821	(1,613)	_	208
Other	30,145	4,833	_	33,978
Tax loss carry forwards	15,966	(9,373)	_	6,593
Investment credits	994	 (318)		676
Deferred income tax assets	\$ 56,375	\$ (6,471)	\$ 3,687	\$ 53,591
Net defined benefit asset	(1,359)	(30)	_	(1,389)
Unrealized loss on valuation of investments in equity instruments measured at fair value through profit or loss	(404)	_	404	_
Unrealized loss on valuation of investments in debt instruments measured at fair value through other comprehensive income	_	_	(51)	(51)
Unrealized exchange gain	_	(278)	_	(278)
Other	(5,188)	4,825	_	(363)
Land value increment tax	(166,357)	_	_	(166,357)
Deferred income tax (liabilities)	\$ (173,308)	\$ 4,517	\$ 353	\$ (168,438)

(4) The year of the company's income tax settlement application cases approved by the competent authority are as follows:

FRG has been approved to 2020.

Ban Chien company has been approved to 2021.

# 28. <u>EPS</u>

# (1) Basic earnings per share

	2022		2021		
Net income for the period attributable to owners of the Corporation	\$ 711,684		\$	777,956	
Weighted average number of ordinary shares (in thousand shares)		340,126		342,326	
Basic EPS (NT dollars)	\$	2.09	\$	2.27	
(2) Diluted earnings per share					
	2022		2021		

Net income for the period attributable to owners of the Corporation	\$ 711,684	\$ 777,956
Weighted average number of ordinary shares (in thousand shares)	340,126	342,326
Potentially ordinary stock- Employee bonus (in thousand shares)	485	459
Number of shares of diluted EPS (in thousand shares)	340,611	342,785
Diluted EPS (NT dollars)	\$ 2.09	\$ 2.27

If the Company can choose to distribute stocks or cash as the bonus for the employees, when calculating the earnings per share, the distribution of shares to the employees should be taken into consideration. In addition, the potential common shares which will dilute the earnings should be added into the weighted average number to calculate the diluted earnings per share. The distributed number of shares is estimated by the closing price of the common shares at the end of the reporting period (the effect of exclude right and exclude dividends is considered). The dilutive effect of the potential shares distributed to the employees will be taken into consideration when calculating the diluted EPS before the resolution concerning the number of shares to be delivered as bonus for employees is made in the shareholder meeting the following year.

#### 29. Capital Management

The enterprise life cycle of the Company belongs to "maturity period". However, in order to pursue business sustainable development, respond to the future market demands and consider the future capital expenditure budget of the Company as well as maintenance stable dividend allocation, on the whole, the Company applies a prudent risk management policy.

#### 30. Financial instruments

(1) The types of financial instruments

Dec. 31, 2022 Dec. 31, 2021
-----------------------------

Financial assets		
Financial assets at fair value through profit or loss	\$ 16,963	\$ 18,953
Financial assets at fair value through other comprehensive income	4,867,604	4,813,752
Amortized cost		
Cash and cash equivalents	1,819,185	2,012,367
Trade receivables	194,861	145,815
Other financial assets	20,000	47,620
Refundable deposits	40,376	39,626
Total	\$ 6,958,989	\$ 7,078,133
Financial liabilities		
Amortized cost		
Short-term loans	\$ 1,240,000	\$ 415,000
Short-term bills payable	39,894	159,884
Trade payables	267,037	264,472
Guarantee deposits received	48,641	44,523
Total	\$ 1,595,572	\$ 883,879

#### (2) Fair values of financial instruments

#### A. Financial instruments not measured with the fair value

The financial assets and financial liabilities not measured by fair values of this company include cash and equivalent cash, accounts receivable, other financial assets, short-term loan, short-term bonds payable and accounts payable. The maturity dates of this kind of financial products are rather short that their book values should belong to a reasonable foundation of estimating fair values. The above financial products shall not include refundable deposits and deposit received either, because their repayment dates are uncertain; therefore, their fair values are evaluated by the book values in balance sheets.

## B. Fair value measurement of recognitions in balance sheet

The following table provides related analysis of financial instruments measured by fair values after original recognition, and the observable levels of fair values are divided into the first to the third level.

- a. The first-level fair value measurement refers to an open offer of the same asset or liability from an active market (without being adjusted).
- b. The second-level fair value measurement refers to a derived fair value of an observable input value belong to the said asset or liability either directly (i.e., price) or indirectly (i.e., to be derived from price) in addition to a first-level open offer.
- c. The third-level fair value measurement refers to a derived fair value of an input value of asset or liability not based on observable market data (nonobservable input value) as the evaluation technique.
- C. Concerning the financial instruments measured by fair values, the basic classification analysis of the Company in accordance with the nature, characteristics and risk as well as fair value level of asset and liability shall be as follows:
  - a. The financial asset and liability measured by fair value on repeatable foundation:

		Dec. 3	1, 2022		
	Level 1	Level 2	Level 3	Total	
Financial assets at fair value through profit or loss					
Fund	\$ 16,963	\$ -	\$ -	\$ 16,963	
Financial assets at fair value through other comprehensive income					
Stock of Listed (OTC) companies	\$ 4,371,436	\$ -	\$ -	\$ 4,371,436	
Stock of emerging companies	_	_	_		
Stock not classified to listed (OTC) and emerging companies	_	_	67,342	67,342	
Financial bond	13,943	_	_	13,943	
Stock of foreign companies	_	_	414,883	414,883	
Total	\$ 4,385,380	\$ -	\$ 482,225	\$ 4,867,604	
	Dec. 31, 2021				
	Level 1	Level 2	Level 3	Total	

Financial assets at fair
value through profit
or loss

Fund	\$ 18,953	\$ 	\$ 	\$ 18,953
Financial assets at fair value through other comprehensive income				
Stock of Listed (OTC) companies	\$ 4,270,187	\$ _	\$ _	\$ 4,270,187
Stock of emerging companies	_	14,893	_	14,893
Stock not classified to listed (OTC) and emerging companies	-	_	109,212	109,212
Financial bond	13,512	_	_	13,512
Stock of foreign companies	_	_	405,948	405,948
Total	\$ 4,283,699	\$ 14,893	\$ 515,160	\$ 4,813,752

- b. The financial asset and liability measured by fair value on non-repeatable foundation: none
- D. The first-level fair value measurement item applies a market offer as the fair value input value, with breakdown as follows:

Item	Market quoted
Stock of Listed (OTC) companies	Close price
Fund and Financial bond	The net assets

- E. The second-level fair value measurement item applies the observable input values of recent transaction price and offer data of GreTai Securities Market, to serve as the foundation of evaluating fair values.
- F. The emerging stocks of Brightek Optoelectronics Co., Ltd., measured at Level 2 fair value, became TWSE-listed in January 2022, and were reclassified as a financial asset measured at Level 1 fair value.
- G. Adjustment of financial assets with the third-level fair value measurement:

	2022	2021		
Beginning balance	\$ 515,160	\$	515,883	
Purchases	_		_	

Capital return due to disinvestment	(2,000)	(9,000)
Listed to other comprehensive income of this year	3,153	8,277
Disposal for the current period	(34,088)	_
Ending balance	\$ 482,225	\$ 515,160

H. Level 3 fair value measurement is based on net asset values. The Company takes great caution in the selection of valuation models and valuation parameters for the key, non-observable values. Therefore, the measurement of fair values should be reasonable. The use of different valuation models or valuation parameters may result in different numbers. For example, If the evaluation parameter's share price net multiplier increases, the market liquidity discount decreases, and the weighted average capital cost discount rate decreases, the fair value of the investment will be increased.

#### (3) Objective of financial risk management

The financial risk management of the Company is to manage currency exchange rate risk, interest rate risk, credit risk and liquidity risk related to operation activities. In order to reduce related financial risks, the Company has devoted to identification, evaluation and avoiding uncertainty of market, to reduce any potential unfavorable impact of market changes on the corporate financial performance.

The important financial activities of the Company are specified by the board and in accordance with related specifications and double checked through an internal control system. During the execution period of financial planning, the Company shall scrupulously observe the related financial operation procedures concerning comprehensive financial risk management and division of authority and responsibility.

#### (4) Market risk

The Company mainly exposes to such market risks as changes in foreign currency exchange rate and changes in interest rate, etc.

#### A. Foreign currency exchange rate risk

The foreign currency exchange rate risk of the Company mainly comes from Cash and cash equivalents, accounts receivable, other payables priced by foreign currency exchange, Financial assets at fair value through profit or loss as fund, Financial assets at fair value through other comprehensive income as overseas company stock and financial bond, and foreign currency time deposit with maturity period above three months.

The information concerning foreign currency financial assets and liabilities under material impacts of foreign currency exchange rate fluctuation shall be as follows:

		Dec. 31, 2022		Dec. 31, 2021			
	foreign currency	Exchange rate	Amount	foreign currency	Exchange rate	Amount	
Financial assets							
Monetary items							
USD	45,298	30.65	1,388,394	38,545	27.62	1,064,615	
HKD	16	3.911	63	14,338	3.521	50,485	
JPY	235,628	0.2305	54,312	423,910	0.2385	101,103	
RMB	1,452	4.384	6,365	51,408	4.32	222,083	
Non-monetary items							
USD	328	30.65	10,052	2,685	27.62	74,169	
Financial liabilities							
Monetary items							
USD	138	30.75	4,236	123	27.72	3,410	
HKD	2	3.971	8	1	3.581	4	
JPY	39	0.2346	9	147	0.2426	36	
RMB	2	4.434	7	32	4.37	142	

The sensitivity analysis concerning foreign currency exchange rate risk is calculated mainly for the monetary items of foreign currency at the end of the financial reporting period. When the appreciation/depreciation of NT Dollar vs. foreign currency reaches 1%, the pre-tax profit and loss of the Company

from January 1 to December 31, 2022 and 2021 would separately increase/decrease by NT\$14,449 thousand and NT\$14,347 thousand, respectively.

Due to a large variety and volumes of foreign currency transactions, the Company discloses the exchange gains/losses for the summary of monetary items. The recognized foreign currency gain/loss (realized and unrealized) was NT\$154,577 thousand for 2022 and NT\$37,825 thousand for 2021.

#### B. Interest rate risk

The interest rate risk refers to the risk in fair values of non-derivative financial instruments cause by changes of market interest rate. The interest rate risk of the Company mainly comes from short-term loans and short-term bonds payable.

Concerning the sensitivity analysis of interest rate risk, it is calculated on basis of the fixed interest rate loan at the end of the financial reporting period, and it is assumed to be held for one year. In case the interest rate rises/drops 1%, the pre-tax profit and loss of the Company from January 1 to December 31, 2022 and 2021 would separately increase/ decrease by NT\$12,799 thousand and NT\$5,749 thousand, respectively.

#### C. Other price risks

The price risk of equity instruments of the Company mainly comes from the investment classified as Financial assets at fair value through other comprehensive income; and all major equity instrument investments may only be conducted after the approval of the board of the Company.

Concerning the sensitivity analysis of equity instrument price risks, it is calculated on basis of the changes in fair values at the end of the financial reporting period. In case the price equity instruments rises/drops 1%, the profit and loss of the Company from January 1 to December 31, 2022 and 2021 would separately increase/decrease by NT\$48,537 thousand and NT\$48,002

thousand, respectively.

#### (5) Credit risk management

The credit risk management refers to the opposing party of trade violates contract obligations and causes risks of financial loss to the Company. The credit risk of the Company comes mainly from the accounts receivable generated from operation activities, and bank deposits generated from investment activities and other financial instruments. Operation related credit risks and financial credit risks are under separate management.

#### A. Operation related credit risks

In order to maintain the quality of accounts receivable, the Company already establishes the procedures of operation related credit risks. The risk evaluation of an individual customer considers such numerous factors with potential impacts on customer payment abilities as the financial status of the said customer, internal credit ratings of the Company, historical trade record and current economic status, etc. The Company would also in due time uses certain credit enhancement tools, such as sales revenue received in advance and credit insurance, etc., to reduce credit risks of specific customers.

Up to December 31, 2022 and December 31, 2021, the accounts receivable balances of the top 10 major customers account for the accounts receivable balances of the Company respectively as 54% and 61%; the risk concentration risks of the rest accounts receivable are relatively not major.

#### B. Financial credit risk

The credit risks of bank deposit and other financial instruments are measured and supervised by the Finance Department of the Company. Since the trade parties of the Company are all domestic banks with commendable credit, there is no suspicion of major contract performance; therefore, there is no major credit risk.

#### (6) Liquidity risk management

The object of liquidity risk management of the Company is to maintain cash and equivalent cash required for operation, securities with high liquidity, and sufficient bank financing quota, etc., to ensure the Company to possess sufficient

financial flexibility, operation fund sufficient to cope up with the financial liabilities with agreed repayment periods.

# A. The liquidity of non-derivative financial assets and liabilities

				Dec	. 31, 2022				
	Less than 1 year	2~	~3 years	4~	~5 years	Ove	er 5 years		Total
Non-derivative financial liabilities									
Short-term borrowing	\$ 1,240,000	\$	_	\$	_	\$	_	\$	1,240,000
Short-term notes and bills payable	39,894		_		_		_		39,894
Trade payables	267,037		_		_		_		267,037
Lease liabilities	6,108		11,882		10,879		5,440		34,309
Guarantee deposits received	20,094		26,592		1,680		274		48,640
Total	\$ 1,573,133	\$	38,474	\$	12,559	\$	5,714	\$	1,629,880
	Dec. 31, 2021								
	Less than 1 year	2~	~3 years	4~	~5 years	Ove	er 5 years		Total
Non-derivative financial liabilities									
Short-term borrowing	\$ 415,000	\$	_	\$	_	\$	_	\$	415,000
Short-term notes and bills payable	159,884		_		_		_		159,884
Trade payables	264,472		_		_		_		264,472
Lease liabilities	5,439		10,879		10,879		10,880		38,077
Guarantee deposits received	16,760		19,469		8,020		274		44,523
Total	\$ 861,555	\$	30,348	\$	18,899	\$	11,154	\$	921,956
B. Loan commitm	nents								
B. Louir commun			Γ	ec.	31, 2022		Dec.	31,	2021
Unsecured bar	nk overdraf	t lim	-						
-Amount			\$		_	-	\$		_
-Amount	unused				90,000	)		9	90,000

	\$	90,000	\$	90,000
	D	ec. 31, 2022	D	ec. 31, 2021
Unsecured bank loan limit				
-Amount used	\$	780,000	\$	575,000
-Amount unused		2,165,000		2,370,000
	\$	2,945,000	\$	2,945,000
Secured bank loan limit				
-Amount used	\$	500,000	\$	_
-Amount unused		810,000		170,000
	\$	1,310,000	\$	170,000

# 31. Related party transaction

# (1) Name and relation ship with related parties

(Taiwan)  Eurogear Corporation  Chen Hsi Investment CO, LTD  Hung He Development CO, LTD  Ascend Gear International Inc.  Fenghe International Co., Ltd.  Engtown Construction Corp.  FRG Charity Foundation  HSU, ZHEN-TSAI  HSU, ZHEN-JI  Hsu Wei-Zhi  Eurogear Corporation  The president is the spouse of the ger manager of the Company  The president is the spouse (1st degre kinship) of the Company's president  The president is the spouse of Company's president  The president is the spouse (2nd de of kinship) of the Company's president  The president is the representative of Company's legal person director  Its president is the same as president the Company  The general manager of the Company  Representative of Company  Representative of the Compan  Representative of the Compan  Representative of the Compan  Company  The general manager of the Compan  Representative of the Compan  Representative of the Compan  Company  The general manager of the Compan  Representative of the Compan  Representative of the Compan  Company  The president is the spouse of the Compan  The president is the spouse of Company's president is the spouse of Company's president  The president is the spouse of Company is president  The president is the spouse of Company is president  The president is the spouse of Company is president  The president is the spouse of Company is president  The president is the spouse of Company is president  The president is the spouse of Company is president  The president is the spouse of Company is president  The president is the spouse of Company is president  The president is the spouse of Company is president  The president is the spouse of Company is president  The president is the spouse of Company is president  The president is the spouse of Company is president  The president is the spouse of Company is president  The president is the spouse of Company is president  The president is the spouse of Company is president  The president is the spouse of Company is president  The president is the spouse of Com	Name of related parties	-	Relationship w	vith the Company		
Chen Hsi Investment CO, LTD  Hung He Development CO, LTD  Ascend Gear International Inc.  Fenghe International Co., Ltd.  Engtown Construction Corp.  FRG Charity Foundation  HSU, ZHEN-TSAI HSU, ZHEN-JI Hsu Wei-Zhi  Chen Hsi Investment CO, LTD  The president is the spouse (1st degre kinship) of the Company's president  The president is the spouse of Company's president  The president is the spouse (2nd de of kinship) of the Company's president  The president is the spouse of Company's president  The president is the spouse (2nd de of kinship) of the Company's president  The president is the spouse of Company of the Company of the Company's president  The president is the spouse of Company of the Com			Investee company accounted for using the equity method			
Hung He Development CO, LTD  Ascend Gear International Inc.  Fenghe International Co., Ltd.  Engtown Construction Corp.  FRG Charity Foundation  HSU, ZHEN-TSAI  HSU, ZHEN-JI  A. Operating revenue -Rental  2022  2021	Eurogear Corporation					
Ascend Gear International Inc.  Fenghe International Co., Ltd.  Engtown Construction Corp.  FRG Charity Foundation  HSU, ZHEN-TSAI  HSU, ZHEN-JI  Hsu Wei-Zhi  Major transaction with related parties  A. Operating revenue -Rental  kinship) of the Company's president  The president is the spouse (2nd de of kinship) of the Company's president  The president is the representative of Company's legal person director  Its president is the same as president the Company  The general manager of the Compan  Representative of the Compan  Company's president  The president is the spouse (2nd de of kinship) of the Company's president is the representative of Company of the Company  The general manager of the Compan or corporate director.	Chen Hsi Investment CO, LTD				eral	
Fenghe International Co., Ltd.  Fenghe International Co., Ltd.  Engtown Construction Corp.  FRG Charity Foundation  HSU, ZHEN-TSAI  HSU, ZHEN-JI  Hsu Wei-Zhi  Major transaction with related parties  A. Operating revenue -Rental  Company's president  The president is the spouse (2nd de of kinship) of the Company's president  The president is the representative of Company's legal person director  The president is the same as president the Company  The general manager of the Company  Representative of the Company  A. Operating revenue -Rental  2022  2021	Hung He Development CO, LTD				e of	
Engtown Construction Corp.  Engtown Construction Corp.  FRG Charity Foundation  HSU, ZHEN-TSAI  HSU, ZHEN-JI  Hsu Wei-Zhi  Major transaction with related parties  A. Operating revenue -Rental  of kinship) of the Company's president of Company's legal person director  Its president is the same as president the Company  President of Company  The general manager of the Compan corporate director.  A. Operating revenue -Rental	Ascend Gear International Inc.				the	
Englown Construction Corp.  Company's legal person director  Its president is the same as presider the Company  HSU, ZHEN-TSAI  HSU, ZHEN-JI  Hsu Wei-Zhi  Major transaction with related parties  A. Operating revenue -Rental  Company's legal person director  Its president is the same as presider the Company  President of Company  The general manager of the Compan corporate director.  A. Operating revenue -Rental  2022  2021	Fenghe International Co., Ltd.	T	The president is the spouse (2nd degree of kinship) of the Company's president			
HSU, ZHEN-TSAI  HSU, ZHEN-JI  Hsu Wei-Zhi  Major transaction with related parties  A. Operating revenue -Rental  the Company  President of Company  The general manager of the Compan corporate director.	Engtown Construction Corp.		The president is the representative of the Company's legal person director			
HSU, ZHEN-JI  Hsu Wei-Zhi  Representative of the Compar corporate director.  Major transaction with related parties  A. Operating revenue -Rental  2022 2021	FRG Charity Foundation					
Hsu Wei-Zhi  Representative of the Compa corporate director.  Major transaction with related parties  A. Operating revenue -Rental  2022 2021	HSU, ZHEN-TSAI	P	President of Compa	any		
Major transaction with related parties  A. Operating revenue -Rental  2022 2021	HSU, ZHEN-JI	T	The general manage	ger of the Company	7	
A. Operating revenue -Rental  2022 2021	Hsu Wei-Zhi					
2022 2021	Major transaction with related par	rties				
· · · · · · · · · · · · · · · · · · ·	A. Operating revenue -Rental					
Other \$ 1,125 \$ 1,12			2022	2021		
	Other	\$	1,125	\$ 1,125	;	

	Dec.	Dec. 31, 2022		Dec. 31, 2021	
Guarantee deposits received	\$	274	\$	274	

The related enterprise leases the office to the Company, and the lease content is determined by the agreement between the two parties, and the rent is collected monthly.

#### B. Lease agreement

Lease agreement signed by the Company with Formosan Construction Corp. (Taiwan), Eurogear Corporation, Chen Hsi Investment CO, LTD., Ltd. and Hung He Development CO, LTD in December 2018., with the lease period as of December, 2018 to December, 2028. The lease agreement is based on the Consumer Price Index (CPI) in the sixth, and it adjusts the rent according to the accumulated average CPI increase in the previous year. The Company does not have a preferential purchase right for the real property at the end of the lease term. The rent is the monthly payment.

lease liabilities	De	c. 31, 2022	Dec	2. 31, 2021
Formosan Construction Corp. (Taiwan)	\$	6,275	\$	7,281
Eurogear Corporation		6,017		6,982
Chen Hsi Investment CO, LTD		12,777		14,826
Hung He Development CO, LTD		6,536		7,585
Total	\$	31,605	\$	36,674
Refundable deposits	Dec.	<del></del>		2. 31, 2021
Technique of perior		·		
		2022		2021
Interest expense	\$	383	\$	426
Depreciation expense	\$	5,483	\$	5,155

#### C. Labor remuneration and expenses

	2022			2021		
Other	\$	6,010	\$	_		

D. As of December 31, 2022 and 2021, the farmland of investment property held in the name of the major management of FRG amount to NT\$109,204 thousand. Its ownership certificate is under custody of FRG, and its pledge is set to FRG for security purpose.

#### E. Sale of real estate

- (a) In 2021, the Company sales the real estate and parking space of the 55 TIMELESS Project in Taipei City to Ascend Gear International Inc., which is jointly developed and constructed with Continental Development Corporation. The total contract price (including tax) is NT\$310,500 thousand. Base on the capital contribution ratio, the transaction price of the Company is NT\$62,100 thousand and the disposition benefit is NT\$12,794 thousand.
- (b) The subsidiary Da Guan Entertainment Co., Ltd., which had been dissolved and liquidated in January 2022, sold the land in Puli Township, Nantou County to Fenghe International Co., Ltd. with the total sales price of NT\$ 6,350 thousand and the gain on disposal in the amount of NT\$ 5,118 thousand.
- F. The Company commissioned Engtown Construction Corp. in 2022 to work on the new construction project in Longtan Intelligent Park Area A on the self-owned land. The total contract amount is NT\$ 770,000 thousand (tax inclusive). The project is expected to be completed within 2 years from the date of commencement of work.

#### G. <u>Donation expense</u>

	 2022	2021			
FRG Charity Foundation	\$ 7,500	\$	10,000		

#### (3) Reward to major management

The remuneration information to board directors and other major management members shall be as follows:

	2022			2021
Short-term benefits	\$	63,192	\$	56,001
Retirement benefit		547		503
Total	\$	63,739	\$	56,504

#### 32. Pledged assets

The following assets are already provided to serve for guarantee of financial industry loans, material purchase and international logistics business, with the book amounts as follows:

	Do	ec. 31, 2022	De	c. 31, 2021
Other financial assets	\$	20,000	\$	20,000
Land under construction		1,440,362		_
Property, plant and equipment		287,640		287,640
Investment property - house and land		182,383		186,501
Total	\$	1,930,385	\$	494,141

#### 33. Material contingent liabilities and unrecognized contract promise

- (1) The total price of the construction contract signed by the Company on December 31, 2022 for the new construction project was NT\$770,000 thousand, for which the payment has not been made.
- (2) The notes payable used as security issued by the Company on December 31, 2022 and December 31, 2021 due to the guarantee of the credit extension contract were both in the amount of NT\$3,205,000, thousand.
- (3) The farmland in the Luzhu district of Taoyuan purchased by the Company in the previous year (with a book value of NT\$17,631 thousand on December 31, 2022) was registered in the name of the former employee who had the status of yeoman. In order to protect the rights and interests of the Company, the Company has

completed the enforcement procedures of provisional injunction or provisional attachment on the land under the said employee's name, for both of which the foreclosure registration has also been completed. A lawsuit was also filed with the Taoyuan District Court, requesting the return of the land with nominee registration. In July 2022, the Taoyuan District Court ruled against the Company. The Company has filed an appeal in August 2022, which is currently on trial in court.

- 34. Important disaster loss: None
- 35. Important subsequent events

FRG US Corp., a subsidiary of the Company, increased its investment in Trimosa Holdings LLC in the amount of USD\$12.55 million in February 2023.

#### 36. Additional disclosed items

- (1) Information regarding the material transaction items
  - A. The status of lending capital to others:

### The status of lending capital to others

No. (Note 1)	Financing company	Counterparty	Financial statement account	Related party	Maximum balance for the Period	Ending balance (Note 2)	Amount actually drawn	Interest rate	Nature for financing	Transaction amounts	Reason for financing	Allowance for bad debt	Colla	nteral Value	Financing limits for each borrowing company (Note 3)	total
	The Company	FRG US Corp.	Other receivables	Yes	\$ 96,480 (US\$ 3,000)	\$ - (US\$ -)	\$ - (US\$ -)	0.35%	Short-term financing	-	Replenish working capital (Purchase of real estate)	_	_	_	\$4,745,034	\$4,745,034

Note 1: The explanation for the number column is as follows:

- (1) Put "0" for the company.
- (2) Put the serial No. starting from 1 for the investees by company category.
- Note 2: The ending balance was approved by the Board of Directors.
- Note 3: According to the Operation procedures of lending capital to others, the Company's lending capital total amount should be no more than 40% of this Company's net value, and its lending capital amount to an individual enterprise should be no more than 40% of the Company's net value.

Note 4: US\$1=NT\$30.65

#### B. The status of endorsement and guarantee for others:

No.	Company name of the endorsement / guarantee provider	Company	ment/	Endorsement/ guarantee quota for a individual enterprise (note 3)	Max. balance of the endorsement/ guarantee this period	Ending balance of the endorsement/ guarantee	Actual drawing amount	The endorsement / guarantee amount guaranteed by properties	Percentage of accumulated endorsement / guarantee amount in net value of the latest financial statements	Max. limit of the endorsement / guarantee (note 3)	Endorsement / guarantee from parent company to subsidiary	/ guarantee	Endorsement / guarantee
0	lThe	950 Property LLC	Note 2	\$ 1,779,388	\$ 427,490 (USD 13,251.4)	\$ 407,481 (USD 13,251.4)	\$ 384,217 (USD 12,494.9)	_	3.44%	\$ 3,558,776	_	_	_
0	The Company	950 Property LLC and 950 Retail Property LLC	Note 2	1,779,388	358,657 (USD 11,117.7)	341,869 (USD 11,117.7)	331,999 (USD 10,796.7)	-	2.88%	3,558,776	-	-	_

Note 1: The explanation for the number column is as follows:

- (1) Put "0" for the company.
- (2) Put the serial No. starting from 1 for the investees by company category.
- Note 2: The relationships between endorsement/ guarantee provider and recipient: A company that is endorsed by each of the contributing shareholders in accordance with their shareholding ratio because of the joint investment relationship.
- Note 3: According to the Operating procedures of endorsement and guarantee for others, the Company's endorsement/ guarantee total amount should be no more than 30% of this company's net value, and its endorsement/ guarantee amount to an individual enterprise should be no more than 15% of the Company's net value.

Note 4: US\$1=NT\$30.75

# C. The status of securities held at the end of the period

				The end of the period					
Name of this Company	Type and name of securities	Relation with securities issuer	Item listed on book	Share / unit numbers	Book value	Ratio of share holding %	Fair value	Remarks	
	<u>Fund</u>								
FRG	Allianz Global Investors Preferred Securities and Income Fund		Financial assets at fair value through profit or loss - current	997,009	\$ 8,654		\$ 8,654		
	NN(L) US Credit X Cap USD		"	202	8,309		8,309		
	Stock								
	Taiwan Cement Corporation		Financial assets at fair value through other comprehensive income - current	1,363,911	45,896		45,896		
	Formosa Plastics Corporation		"	583,000	50,604	(	50,604		
	Nan Ya Plastics Corporation		"	3,847,900	273,201	(	273,201	Note	
	Formosa Chemicals & Fibre Corporation		"	4,599,170	324,241	(	324,241	Note	
	Far Eastern New Century Corporation		n,	4,101,761	130,846	,	130,846		
	China Steel Corporation		"	1,640,000	48,872		48,872		

Taiwan Semiconducter Manufacturing Co., Ltd.	"	293,000	131,411		131,411	
ASUSTeK Computer Inc.	"	760,000	204,060	4	204,060	
Quanta Computer Inc.	"	2,047,000	147,998		147,998	
		3,552,000	316,128		316,128	
Huaku Development Co., Ltd.	n	5,66 <b>2</b> ,000	510,120		210,120	
E. SUN Financial Holding Co., Ltd.	n	138,821	3,339		3,339	
Shin Kong Financial Holding Co., Ltd.	"	2,000,000	17,540		17,540	
Shin Kong Financial Holding Co.,	"	666,000	23,909		23,909	
LtdPreferred Shares B	"					

Note: The situation of being provided to financial loan business trust in detail is shown as in Note 8.

				The end of the period					
Name of this Company	Type and name of securities	Relation with securities issuer	Item listed on book	Share / unit numbers	Book value	Ratio of share holding %	Fair value	Remarks	
FRG	SinoPac Financial Holdings Company Limited		Financial assets at fair value through other comprehensive income - current	36,329,397	\$ 608,517		\$ 608,517		
	Far Eastern Group		n,	5,656,447	121,614		121,614	Note	

WPG Holdings	"	1,916,600	92,188	92,188		
Continental Holdings Corp. (CHC)	"	4,669,000	130,732	130,732	Note	
Continental Holdings Corp. (CHC)	"	78,000	13,884	13,884		
Jinan Acetate Chemical Co., Ltd.	"					
Far Eas Tone Telecommunications Co., Ltd.	"	2,210,000	145,639	145,639	Note	
Pegatron Corporation	n	1,894,000	120,269	120,269		
Brightek Optoelectronic Co., Ltd.	"	267,241	7,082	7,082		
		3,552,000	201,754	201,754		
Farglory Land Development Co., Ltd.	"					
Chong Hong Construction Co., Ltd.	"	2,593,000	191,104	191,104		
Grand Fortune Securities Co., Ltd.	n	1,023,951	10,291	10,291		

		1,678,000	134,743		134,743	Note
Formosa Petrochemical Corp.	n,					
Shine More Technology Materials Corporation., Ltd.	"	579,125	3,475		3,475	
Phison Electronics Co.	"	14,000	4,410	•	4,410	
Citigroup Inc.	"	1,000	1,386		1,386	
Ford Motor Company	"	1,000	356		356	
Formosan Chemical Industrial Co.	Financial assets at fair value through other comprehensive income – non-current	22,516	16,652	2	16,652	
Formosan Glass & Chemical Industrial Co.	"	7,283	826	:	826	
Tai Yang Co., Ltd.	"	111,395	7,444		7,444	
Eslite Corporation	n	895,300	8,540		8,540	

Note: The situation of being provided to financial loan business trust in detail is shown as in Note 8.

					The end of the	period		
Name of this Company	Type and name of securities	Relation with securities issuer	Item listed on book	Share / unit numbers	Book value	Ratio of share holding %	Fair value	Remarks

FRG	Yu Chi Venture Investment Co., Ltd.	Financial assets at fair value through other comprehensive income – non-current	1,150,000	\$ 17,480		\$ 17,480	
	Tashee Golf & Country Club - preferred stock	n	1	16,400	_	16,400	
	Corporate Bond						
	Dialine International Airport Limited	Financial assets at fair value through other comprehensive income - current	480,000	13,943	_	13,943	
	Stock						
Ban Chien Development Co., Ltd.	SinoPac Financial Holdings Company Limited	Financial assets at fair value through other comprehensive income - current	42,482,945	711,589		711,589	
	Chong Hong Construction Co., Ltd.	"	904,000	66,625	(	66,625	
	Taiwan Cement Corporation	"	791,954	26,649	(	26,649	
	Farglory Land Development Co., Ltd.	"	380,000	21,584	(	21,584	
	Yuanta Financial Holding Co., Ltd.	"	214,240	4,649	_	4,649	
	Wistron Corporation	<i>"</i>	345,000	10,143	_	10,143	
	Yuanta Taiwan Dividend Plus ETF	"	740,000	18,796	_	18,796	
	Qisda Corporation		210,000	5,912	_	5,912	
	Stock						

		Financial assets at fair value	_	414,883	414,883	
FRG US Corp.	TRIMOSA HOLDINGS LLC	through other comprehensive income - non-current				

- D. The same securities in which the accumulated amount of buying or selling reached NT\$300 million or was more than 20% of the paidup capital: None
- E. The amount acquiring real estate which reached NT\$300 million or was over 20% of the paid-up capital

Real estate acquired by	P. col	Data of	Transaction	Transaction	Status of				mation on prio ounterparty is			Basis or reference	Purpose of acquisition	Other
	Real estate	Date of the event		amount (in	payment	counterparty	Relationship	Owner	Relationship with the issuer	Date of transfer	Amount	used in setting the price	and utilization	commitments
FRG	Land	Nov. 15, 2021	NTD		the terms	The Ambassador Hotel Co., Ltd.	None	ı	_	I	\$ —	Evaluation report	Real estate development	None

- F. The amount disposing property which reached NT\$300 million or was over 20% of the paid-up capital: None
- G. The amount of purchases or sales from or to related parties which reached NT\$100 million or was over 20% of the paid-up capital: None
- H. The amount of related party receivables which reached NT\$100 million or was more than 20% of the paid-up capital: None
- I. Information regarding transactions of derivative financial products: None

# (2) Related information to re-investment businesses

				Original investment amount		Holding a	t the end of the	e period	Investee's	Investment	
Investing company	ompany Investee Area	Area	Business items	End of period for current period	End for last year	Share	Ratio (%)	Book value	profit (loss) of current period	profit (loss) recognized current period	
	Ban Chien Development Co., Ltd.	Taiwan	Consign a contractor to build residential and commercial building for lease and sale		\$ 560,000	56,000,000	100.00	\$ 901,586	\$ 31,696	\$ 31,696	Subsidiary
	FRG US Corp.		Real estate investment, development and rental and sales of premises.	,	461,349	9,126,000	100.00	481,638	(19,437)	(19,437)	Subsidiary
	KINGSHALE INDUSTRIAL LIMITED	Hong Kong	Investment	34	34	9,999	99.99	_	_	_	Subsidiary
	Formosan Construction Corp. (Taiwan)		Consign a contractor to build commercial building and public housing for lease and sale		75,979	7,597,927	26.20	63,226	23,198	6,342	
	Fenghe Development Co., Ltd.		Consign a contractor to build residential and commercial building for lease and sale		59,850	3,990,000	39.90	31,741	(2,078)	(829)	
	Rueifu Development Co., Ltd.	Taiwan	International trade, investment consultancy, office building for lease and building/land brokerage.		483	48,260	48.26	8,404	(77)	(37)	

<sup>(3)</sup> Information of the investment in China: None

(4) Information on major shareholders

Shareholding  Name of major shareholder	Number of shares	Percentage of ownership
Ruifu Construction Co., Ltd.	34,070,754	10.10%
Chen Hsi Investment CO, LTD	16,872,989	5.00%
Ascend Gear International Inc.	17,487,047	5.18%

- Note: A. The major shareholders information was calculated by Taiwan Depository & Clearing Corporation in accordance with the common shares (including treasury shares) and preferred shares in dematerialised form which were registered and held by the shareholders above 5% on the last operating date of each quarter. The share capital which was recorded on the financial statements might be different from the number of shares held in dematerialised form because of the different calculation basis.
  - B. As per information above, if the shareholder delivers the shares to the trust, shares will be disclosed based on the trustee's account. Additionally, according to the Securities and Exchange Act, internal stakeholder whom holds more than 10% of the Company's share, which includes shares held by the stakeholder and parts delivered to the trust that have decision making rights, should be declared. For information regarding internal stakeholder declaration, please refer to the Market Observation Post System website of the Taiwan Stock Exchange Corporation.

#### 38. Department information

#### (1) Operating department

- A. The operation departments required to be reported include Rubber, Construction and Warehousing Departments; Rubber Department engages in manufacture & sale of such products as rubber sheets, plastic sheets, plastic foam sheets and PVC resin sheets, etc.; Construction Department engages in constructing residential & commercial buildings for lease & sale; Warehousing Department engages in management of logistics storage.
- B. The department profit and loss refer to the profit earned by each department, excluding director/supervisor remuneration and investment profit & loss recognized by equity method. These measurement amounts shall be provided to the major operation decision makers, to be sued to distribute resources to departments and evaluate their performance. Besides, there is no major discrepancy between the accounting policies used by Operation Department and the summary description of important accounting policies described in Note 4.

#### (2) Departments income and operating result

2022 Adjustment Rubber Construction Warehousing Other Total and write-off Revenue from external 989,116 668,816 264,496 14,815 \$ \$ 1,937,243 customers inter-\$ \$ \$ \$ \$ (60) \$ 60 Revenue from departments Profit (loss) 169,728 \$ 203,870 \$ 163,460 13,204 \$ 550,262 departments Unclassified profit (loss) (179,392)Non-operating income and 459,427 expenses 830,297 Profit before income tax \$ (118,613) Income tax (expense) profit 2021

	Rubber Construction		W	arehousing	Other		Adjustment and write-off			Total	
Revenue from external customers	\$	913,617	\$ 1,637,012	\$	226,884	\$	17,371	\$	_	\$ :	2,794,884
Revenue from inter- departments	\$	_	\$ _	\$	60	\$	_	\$	(60)	\$	_
Profit (loss) of departments	\$	110,508	\$ 558,221	\$	100,338	\$	3,393	\$	_	\$	772,460
Unclassified profit (loss)											(145,218)
Non-operating income and expenses											196,109
Profit before income tax										\$	823,351
Income tax (expense) profit										\$	(45,395)

## (3) Regional information:

	Revenue from ex	cternal customers	Non-current assets				
Region	2022	2021	2022	2021			
Asia	\$ 1,710,739	\$ 2,565,159	\$ 3,593,889	\$ 3,608,884			
Europe	146,252	155,361	_	_			
United States- Canada	71,581	68,012	_	_			
Other region	8,671	6,352	_	_			
Total	\$ 1,937,243	\$ 2,794,884	\$ 3,593,889	\$ 3,608,884			

The above non-current assets shall not include financial products and deferred income tax assets

## (4) Products information

Products		2022	2021		
Rubber	\$	986,339	\$	912,233	
Real property		668,816		1,637,012	
Other		282,088		245,639	
Total	\$	1,937,243	\$	2,794,884	

(5) Important customer information: The customers whose net incomes accounting for more

than 10% of the income in the Rubber Department of 2022 and 2021 are as follows:

Rubber Enterprise Dept.										
	2022		2021							
Customer	Amount	Proportion to operating income	Customer	Amount	Proportion to operating income					
Customer A	\$ 203,154	21%	Customer A	\$ 107,906	12%					
Customer B	92,496	9%	Customer B	94,119	10%					

V. A parent company only financial statement for the most recent fiscal year, certified by a

Formosan Rubber Group Inc.

Parent Company Only Financial Statements
and Independent Auditors' Report

For the Years Ended December 31,2022 and 2021

Address: 8F, No. 82, Sec. 1, Hankou St., Zhongzheng District, Taipei City

Tel No.: (02) 2370-0988

The auditors' report and the accompanying parent company only financial statements are the English translation of the Chinese version prepared and used in the Republic of China. If there is any conflict

between, or any difference in the interpretation of the English and Chinese language auditors' report and parent company only financial statements, the Chinese version shall prevail.

#### INDEPENDENT AUDITORS' REPORT

NO.00111110EA

The Board of Directors and Shareholders Formosan Rubber Group Inc.

#### **Opinion**

We have audited the accompanying parent company only financial statements of Formosan Rubber Group Inc., which comprise the parent company only balance sheets as of December 31, 2022 and 2021, and the parent company only statements of comprehensive income, changes in equity, and cash flows for the years then ended, and the notes to the parent company only financial statements, including a summary of significant accounting policies.

In our opinion, the accompanying parent company only financial statements present fairly, in all material respects, the accompanying parent company only financial position of Formosan Rubber Group Inc. as of December 31,2022 and 2021, and its parent company only financial performance and its parent company only cash flows for the years then ended in accordance with the Regulations Governing the Preparation of Financial Reports by Securities Issuers.

#### **Basis for Opinion**

We conducted our audits in accordance with the Regulations Governing Auditing and Attestation of Financial Statements by Certified Public Accountants and the Standards on Auditing of the Republic of China. Our responsibilities under those standards are further described in the Auditors' Responsibilities for the Audit of the Parent Company Only Financial Statements section of our report. We are independent of Formosan Rubber Group Inc. in accordance with The Norm of Professional Ethics for Certified Public Accountant of the Republic of China, and we have fulfilled our other ethical responsibilities in accordance with these requirements. We believe that the audit evidence we have obtained is sufficient and appropriate to provide a basis for our opinion.

#### **Key Audit Matters**

Key audit matters are those matters that, in our professional judgment, were of most significance in our audit of the parent company only financial statements for the year ended December 31,2022. These matters were addressed in the context of our audit of the parent company only financial statements as a whole, and in forming our opinion thereon, and we do not provide a separate opinion on these matters.

Key audit matters for Formosan Rubber Group Inc.' parent company only financial statements for the year ended December 31, 2022 are stated as follows:

#### Valuation of Net Realizable Value of Real Estate For Sale

Summary of key issues for auditing

As of December 31, 2022, the value of real estate for sale on the parent company only balance sheet was NT\$2,909,351 thousand primarily reflective of the completed properties and land held for sale. These items accounted for approximately 21% of the parent company only total assets. Please refer to Notes 4, 5 and 11 of the parent company only financial statements for detailed information. Formosan Rubber Group Inc. uses the lower of the cost or net realizable value for the valuation of real estate for sale. As the valuation of real estate for sale is subject to the effects of the cycle in the real estate market and the changes of the government policy and the determination of net realizable values for real estate for sale requires major judgment and estimates, it was listed as one of the audit priorities this year.

#### Audit procedures

The audit procedures were carried out by CPAs as follows:

- 1. Acquisition of the data concerning the company's assessment of lower of the costs and net realizable value;
- 2. Random inspection of the ownership documents for the properties held for sale, in order to validate the integrity of the assessment;
- 3. Random inspection of the data concerning the estimated selling price and the sale records of the most recent period, so as to determine the basis and reasonability of the management's estimate of net realizable value.

#### Impairment of Property Investments

Summary of key issues for auditing

As of December 31, 2022, the value of property investments on the parent company only balance sheet was NT\$2,598,861 thousand accounting for approximately 19% of the parent company only total assets. Please refer to Notes 4, 5 and 16 of the parent company only financial statements for detailed information. Management complies with IAS 36 "Impairment of Assets" by evaluating whether there are any signs indicating the investment properties may be impaired on each balance sheet date. Given the numerous assumptions involved, and the high uncertainty of accounting estimates, it was listed as one of the audit priorities this year.

#### Audit procedures

The audit procedures were carried out by CPAs as follows:

- 1. Acquisition of the data concerning the company's assessment of asset impairments according to cash generating units;
- 2. Assessment of the reasonability of the management's identification of impairment signs, assumptions and estimates used, such as the division of cash generating units, forecasting of cash flows, the appropriateness of the discount rate.

# Responsibilities of Management and Those Charged with Governance for the Parent Company Only Financial Statements

Management is responsible for the preparation and fair presentation of the parent company only financial statements in accordance with the Regulations Governing the Preparation of Financial Reports by Securities Issuers, and for such internal control as management determines is necessary to enable the preparation of parent company only financial statements that are free from material misstatement, whether due to fraud or error.

In preparing the parent company only financial statements, management is responsible for assessing Formosan Rubber Group Inc.' ability to continue as a going concern, disclosing as applicable, matters related to going concern and using the going concern basis of accounting unless management either intends to liquidate Formosan Rubber Group Inc. or to cease operations, or has no realistic alternative but to do so.

Those charged with governance (including members of the Audit Committee) are responsible for overseeing Formosan Rubber Group Inc.' financial reporting process.

# **Auditors' Responsibilities for the Audit of the Parent Company Only Financial Statements**

Our objectives are to obtain reasonable assurance about whether the parent company only financial statements as a whole are free from material misstatement, whether due to fraud or error, and to issue an auditors' report that includes our opinion. Reasonable assurance is a high level of assurance, but is not a guarantee that an audit conducted in accordance with the Standards on Auditing of the Republic of China will always detect a material misstatement when it exists. Misstatements can arise from fraud or error and are considered material if, individually or in the aggregate, they could reasonably be expected to influence the economic decisions of users taken on the basis of these parent company only financial statements.

As part of an audit in accordance with the Standards on Auditing of the Republic of China, we exercise professional judgment and maintain professional skepticism throughout the audit. We also:

- 1. Identify and assess the risks of material misstatement of the parent company only financial statements, whether due to fraud or error, design and perform audit procedures responsive to those risks, and obtain audit evidence that is sufficient and appropriate to provide a basis for our opinion. The risk of not detecting a material misstatement resulting from fraud is higher than for one resulting from error, as fraud may involve collusion, forgery, intentional omissions, misrepresentations, or the override of internal control.
- 2. Obtain an understanding of internal control relevant to the audit in order to design audit procedures that are appropriate in the circumstances, but not for the purpose of expressing an opinion on the effectiveness of Formosan Rubber Group Inc.' internal control.
- 3. Evaluate the appropriateness of accounting policies used and the reasonableness of accounting estimates and related disclosures made by management.
- 4. Conclude on the appropriateness of management's use of the going concern basis of accounting and, based on the audit evidence obtained, whether a material uncertainty exists related to events or conditions that may cast significant doubt on Formosan

Rubber Group Inc.' ability to continue as a going concern. If we conclude that a material uncertainty exists, we are required to draw attention in our auditors' report to the related disclosures in the parent company only financial statements or, if such disclosures are inadequate, to modify our opinion. Our conclusions are based on the audit evidence obtained up to the date of our auditors' report. However, future events or conditions may cause Formosan Rubber Group Inc. to cease to continue as a going concern.

- 5. Evaluate the overall presentation, structure and content of the parent company only financial statements, including the disclosures, and whether the parent company only financial statements represent the underlying transactions and events in a manner that achieves fair presentation.
- 6. Obtain sufficient appropriate audit evidence regarding the financial information of the entities or business activities within Formosan Rubber Group Inc. to express an opinion on the parent company only financial statements. We are responsible for the direction, supervision and performance of the group audit. We remain solely responsible for our audit opinion.

We communicate with those charged with governance regarding, among other matters, the planned scope and timing of the audit and significant audit findings, including any significant deficiencies in internal control that we identify during our audit.

We also provide those charged with governance with a statement that we have complied with relevant ethical requirements regarding independence, and to communicate with them all relationships and other matters that may reasonably be thought to bear on our independence, and where applicable, related safeguards.

From the matters communicated with those charged with governance, we determine those matters that were of most significance in the audit of the parent company only financial statements for the year ended December 31, 2022 and are therefore the key audit matters. We describe these matters in our auditors' report unless

law or regulation precludes public disclosure about the matter or when, in extremely rare circumstances, we determine that a matter should not be communicated in our report because the adverse consequences of doing so would reasonably be expected to outweigh the public interest benefits of such communication.

BAKER TILLY CLOCK & CO.

March 15, 2023

#### Notes to Readers

The accompanying parent company only financial statements are intended only to present the parent company only financial position, financial performance and its cash flows in accordance with the accounting principles and practices generally accepted in the Republic of China and not those of any other jurisdictions. The standards, procedures and practices to audit (or review) such parent company only financial statements are those generally applied in the Republic of China.

The auditors' report and the accompanying parent company only financial statements are the English translation of the Chinese version prepared and used in the Republic of China. If there is any conflict between, or any difference in the interpretation of the English and Chinese language auditors' report and parent company only financial statements, the Chinese version shall prevail.

# Formosan Rubber Group Inc.

## Parent Company Only Balance Sheet

Dec. 31, 2022 and 2021

Unit: In Thousands of NTD

Assets	NI.4.	Dec. 31, 202	.2	Dec. 31, 202	1
Accounting item	Note	Amount	%	Amount	%
Current assets		\$ 8,679,643	63	\$ 8,005,000	61
Cash and cash equivalents	6	1,775,404	13	1,987,541	15
Financial assets at fair value through profit or loss-current	7	16,963	_	18,953	_
Financial assets at fair value through other comprehensive income - current	8	3,519,432	26	3,440,319	26
Notes receivable, net	9	74,739	1	29,886	_
Accounts receivable, net	9	80,485	1	115,163	1
Other receivables		39,176	_	83,634	1
Inventories	10	210,674	1	211,305	2
Real estate for sale and prepayment for land purchases	11	2,909,351	21	2,043,642	16
Prepayments		52,332	_	46,129	_
Other financial assets-current	12	_	_	27,620	_
Other current assets-other		1,087	_	808	_
Non-current assets		5,073,155	37	5,107,075	39
Financial assets at fair value through other comprehensive income - non-current	8	67,342	1	124,105	1
Investments accounted for using equity method	13	1,486,595	11	1,363,660	11
Property, plant and equipment	14	793,239	6	808,863	6
Right-of-use assets	15	32,569	_	36,087	_
Investment property, net	16	2,598,861	19	2,656,889	20
Deferred tax assets	27	32,869	_	53,591	1
Refundable deposits		40,376	_	39,626	_
Other financial assets - non-current	12	20,000	_	20,000	_
Other non-current assets, others		1,304	_	4,254	
Total assets		\$ 13,752,798	100	\$ 13,112,075	100

(The attached notes constitute a part of the parent company only financial statements.)

# Formosan Rubber Group Inc.

## Parent Company Only Balance Sheet (Continued)

Dec. 31, 2022 and 2021

Unit: In Thousands of NTD

					1110. 1		
Liabilities & equity	Note	Dec. 31, 2022				Dec. 31, 202	1
Accounting item	11000		Amount	%		Amount	%
Current liabilities		\$	1,641,219	12	\$	926,909	7
Short-term borrowings	17		1,240,000	9		415,000	3
Short-term notes and bills payable	18		39,894	_		159,884	1
Contract liabilities	11、21		_	_		50,221	1
Notes payable			92,132	1		93,284	1
Accounts payable			33,910	_		35,325	_
Other payables			136,345	1		132,640	1
Current tax liabilities			74,783	1		16,262	_
Lease liabilities-current	15		5,775	_		5,069	_
Other current liabilities			18,380	_		19,224	_
Non-current liabilities			248,994	2		247,340	2
Deferred tax liabilities	27		170,413	1		168,438	1
Non-current lease liabilities	15		27,473	_		31,605	_
Net defined benefit liability	19		2,575	_		2,774	_
Guarantee deposits received			48,533	1		44,523	1
Total liabilities			1,890,213	14		1,174,249	9
Share capital	20		3,373,260	25		3,423,260	26
Capital surplus	20		449,745	3		456,341	4
Retained earnings	20		7,771,270	56		7,513,391	57
Legal reserve			1,745,695	13		1,666,856	13
Special reserve			296,475	2		297,955	2
Unappropriated retained earnings			5,729,100	41		5,548,580	42
Other equity interest	20		268,310	2		544,834	4
Exchange differences on translation of foreign financial statements			(1,037)	_		(36,371)	_
Unrealized gains (losses) on financial assets measured at fair value through other comprehensive income			269,347	2		581,205	4
Total equity			11,862,585	86		11,937,826	91
Total liabilities & equity		\$	13,752,798	100	\$	13,112,075	100

(The attached notes constitute a part of the parent company only financial statements.)

## Parent Company Only Comprehensive Income Statement

From Jan. 1 to Dec. 31, 2022 and 2021

Unit: In Thousands of NTD

		2022 2021					
Accounting item	Note		2022 Amount	0/		0/	
Operating rayonya	21	\$	1,936,730	% 100	\$	Amount 2,794,944	% 100
Operating revenue Operating costs	21	Ф	(1,311,365)	(68)	Þ	(1,911,220)	(68)
2 -	22		625,365	32		883,724	32
Gross profit							
Operating expenses			(240,759)	(12)		(248,809)	(9)
Selling expenses			(65,313)	(3)		(100,737)	(4)
General and administrative expenses			(165,812)	(9)		(137,605)	(5)
Research and development expenses			(9,634)			(10,467)	- 22
Operating profit			384,606	20		634,915	23
Non-operating income and expenses			444,071	23		188,396	7
Interest income	22		25,638	1		9,006	_
Other income	23		259,566	13		179,222	6
Other gains and losses	24		149,170	8		(35,577)	_
Finance costs	25		(8,789)	_		(4,021)	_
Expected credit impairment (loss) gain			751	_		323	_
Shares of profit (loss) of subsidiaries and associates			17,735	1		39,443	1
Income before income tax			828,677	43		823,311	30
Income tax (expense) profit	27		(116,993)	(6)		(45,355)	(2)
Net income	_,		711,684	37		777,956	28
Other comprehensive income			(270,318)	(14)		491,100	18
Items that will not be reclassified subsequently			ì			·	
to profit or loss			(304,657)	(16)		500,181	18
Remeasurements of defined benefit plans	19		60	_		148	_
Unrealized gains (losses) on valuation of							
investments in equity instruments measured			(276,052)	(14)		310,436	11
at fair value through other comprehensive			(270,032)	(11)		310,130	11
income							
Shares of other comprehensive (loss) income of subsidiaries and associates			(38,552)	(2)		187,734	7
Income tax benefit related to items that will							
not be reclassified subsequently	27		9,887	_		1,863	_
Items that may be reclassified subsequently to			34,339	2		(9,081)	
profit or loss			57,559			(2,001)	
Exchange differences arising on translation of foreign operations			44,168	2		(12,141)	_
Unrealized loss on valuation of investments in debt instruments measured at fair value through other comprehensive income			(1,192)	_		883	_
Income tax related to items that may be reclassified subsequently	27		(8,637)	_		2,177	_
Total comprehensive income for the year		\$	441,366	23	\$	1,269,056	46
Earnings per share (NT dollars)	28		) <del>v</del>		•	, - ,	-
Basic earnings per share		\$	2.09		\$	2.27	ļ
Diluted earnings per share		\$	2.09		\$	2.27	

(The attached notes constitute a part of the parent company only financial statements.)

## Parent Company Only Statement of Changes in Equity

From Jan. 1 to Dec. 31, 2022 and 2021

Unit: In Thousands of NTD

		Retained earnings			Retained earnings Other equity interest				
Item	Share capital	Capital surplus	Legal reserve	Special reserve	Clnappropriated undistributed retained earnings	Exchange differences on translation of foreign financial statements	Unrealized gains (losses) on financial assets measured at fair value through other comprehensive income	Treasury stocks	Total equity
Balance of Jan. 1, 2021	\$ 3,423,260	\$ 456,341	\$ 1,580,683	\$ 304,771	\$ 5,359,851	\$ (26,658)	\$ 84,011	\$ -	\$ 11,182,259
Legal reserve appropriated	_	=	86,173	=	(86,173)	_	-	-	_
Cash dividend	_	_	_	_	(513,489)	_	_	_	(513,489)
Reversal of special reserve	I	_	_	(6,816)	6,816	_	_	_	-
Net income in 2021	_	_	_	_	777,956	_	-	_	777,956
Other comprehensive income for 2021, net of income tax	_	_	_	_	118	(9,713)	500,695	_	491,100
Total comprehensive income (loss) in 2021	_	_	_	_	778,074	(9,713)	500,695	_	1,269,056
Disposal of financial assets at fair value through other comprehensive income - equity instruments	_	_	_	_	3,501	_	(3,501)	_	-
Balance of Dec. 31, 2021	3,423,260	456,341	1,666,856	297,955	5,548,580	(36,371)	581,205	-	11,937,826
Legal reserve appropriated Cash dividend	_ _	_ _	78,839 —	_ _	(78,839) (410,791)	_ _	_ _	_ _	(410,791)
Reversal of special reserve	_	_	_	(1,480)	1,480	_	_	_	
Net income in 2022	_	_	_	_	711,684	_	_	_	711,684
Other comprehensive income for 2022, net of income tax		_	_	_	48	35,334	(305,700)	_	(270,318)
Total comprehensive income (loss) in 2022		_	_		711,732	35,334	(305,700)	_	441,366
Purchase of treasury share	=	=	=	=	=	=	=	(105,816)	(105,816)
Retirement of treasury share	(50,000)	(6,596)	_	_	(49,220)	_	_	105,816	
Disposal of financial assets at fair value through other comprehensive income - equity instruments	_	_	_	-	6,158	_	(6,158)	_	_
Balance of Dec. 31, 2022	\$ 3,373,260	\$ 449,745	\$ 1,745,695	\$ 296,475	\$ 5,729,100	\$ (1,037)	\$ 269,347	\$ -	\$ 11,862,585

Note: For the years ended December 31, 2022 and 2021, the Company recognized the employees compensation of \$8,456 thousand and \$8,402

thousand respectively, and the directors remuneration of \$8,456 thousand and \$8,402 thousand respectively, amounts recognised The amounts loss in

the statement of comprehensive income.

(The attached notes constitute a part of the parent company only financial statements.)

## Parent Company Only Statement of Cash Flows

From Jan. 1 to Dec. 31, 2022 and 2021

Unit: In Thousands of NTD

Ta	2022	2021		
Item	Amount	Amount		
Cash flows from operating activities:				
Income before income tax	\$ 828,677	\$ 823,311		
Adjustments for:				
Depreciation expense	103,656	107,755		
Expected credit impairment loss (gain)	(751)	(47)		
Net loss (gain) on financial assets and (liabilities) at fair value through loss (profit)	1,990	(4,046)		
Interest expense	8,789	4,021		
Interest income	(25,638)	(9,006)		
Dividend income	(253,963)	(166,921)		
Share of loss (profit) of subsidiaries and associates	(17,735)	(39,443)		
Loss (gain) on disposal of property, plant and equipment	(57)	(4)		
Impairment loss on non-financial assets	2,697	1,215		
Unrealized foreign exchange loss (gain)	(1,454)	1,040		
Changes in operating assets and liabilities				
Notes receivable	(45,306)	10,855		
Accounts receivable	35,714	83,254		
Other receivables	80,998	4,856		
Inventories	631	8,141		
Real estate for sale and prepayment for land purchases	(865,709)	887,974		
Prepayments	(6,203)	15,086		
Other current assets	(279)	390		
Contract liabilities	(50,221)	(146,938)		
Notes payable	(1,152)	35,704		
Accounts payable	(1,415)	953		
Other payables	3,705	(3,603)		
Receipts in advance	_	2,272		
Other current liabilities	(844)	(116)		
Net defined benefit liability	(139)	(149)		
Cash generated by (used in) operations	(204,009)	1,616,554		

## Parent Company Only Statement of Cash Flows (Continued)

From Jan. 1 to Dec. 31, 2022 and 2021

Unit: In Thousands of NTD

Item	2022	2021
Item	Amount	Amount
Interest received	23,186	11,458
Dividends received	253,963	166,921
Interest paid	(8,789)	(4,021)
Income tax paid	(34,524)	(27,860)
Net cash generated by operating activities	29,827	1,763,052
Cash flows from investing activities:		
Cash paid for acquisition of financial assets at fair value through other comprehensive income	(410,103)	(936,104)
Proceeds from financial assets at fair value through other comprehensive income	76,042	86,685
Return of capital from financial assets at fair value through other comprehensive income	2,000	9,000
Cash paid for acquisition of financial assets at fair value through profit or loss	_	(5,586)
Proceeds from financial assets at fair value through profit or loss	_	62,773
Acquisition of investments accounted for using equity method	(99,584)	_
Acquisition of property, plant and equipment	(27,218)	(7,797)
Disposal of property, plant and equipment	57	250
Increase in refundable deposits	(750)	(37,335)
(Increase) other in receivables – related parties	_	(82,860)
Decrease in other financial assets	27,620	88,033
(Increase) decrease in other non-current assets	2,950	(2,186)
Net cash (used in) investing activities	(428,986)	(825,127)
Cash flows from financing activities:		
Increase in short-term borrowings	825,000	65,000
Increase in short-term notes and bills payable	(119,990)	149,892
Increase in guarantee deposits received	4,010	1,060
Payments of lease liabilities	(5,391)	(5,014)
Cash dividends paid	(410,791)	(513,489)
Payments to acquire treasury shares	(105,816)	_
Net cash generated by (used in) financing activities	187,022	(302,551)
Net Increase (Decrease) in cash and cash equivalents	(212,137)	635,374
Cash and cash equivalents at beginning of year	1,987,541	1,352,167
Cash and cash equivalents at end of year	\$ 1,775,404	\$ 1,987,541

(The attached notes constitute a part of the parent company only financial statements.)

#### Notes to Parent Company Only Financial Statements

From Jan. 1 to Dec. 31, 2022 and 2021

(Expressed in thousands of New Taiwan dollars, except as otherwise indicated)

#### 1. Company profile

Formosan Rubber Group Inc. (hereafter referred to as the "Company") was founded in 1963 under the Company Act of the Republic of China. The company produces and markets rubber sheets, plastic sheets, plastic foam sheets and PVC resin sheets, as well as the relevant materials. In order to diversity its operations, the Company started in September 1995 the property development business and the leasing, sale and management operations for its own properties and land. the Company became a listed company on the Taiwan Stock Exchange in March 1992.

The parent company only financial statements has the New Taiwan dollars as the Company's functional currency.

#### 2. <u>Date and procedure approving financial statements</u>

The parent company only financial statements were approved and published by the board of directors on March 15, 2023.

#### 3. Application of new standards, amendments and interpretations

(1) Effect of the adoption of new issuances of or amendments to International Financial Reporting Standards ("IFRS") as endorsed by the Financial Supervisory Commission ("FSC)

Initial application of the amendments to the International Financial Reporting Standards, International Accounting Standards, IFRIC Interpretations, and SIC Interpretations endorsed and issued into effect by the Financial Supervisory Commission, there is no significant impact on the company's financial status and operating results.

(2) Effect of new issuances of or amendments to IFRSs as endorsed by the FSC but not yet adopted by the company

The IFRSs of new standards, interpretations and amendments endorsed by FSC effective from 2023 are as follows:

New, Revised or Amended Standards and Interpretations	Effective Date Issued by IASB
Amendments to IAS 1 "Disclosure of Accounting Policies"	January 1, 2023
Amendments to IAS 8 "Definition of Accounting Estimates"	January 1, 2023
Amendments to IAS 12 "Deferred Tax related to Assets and	January 1, 2023
Liabilities arising from a Single Transaction"	•

The Company is evaluating the impact of its initial adoption of the abovementioned standards and interpretations on the Company's financial position and company's financial performance. The related impact will be disclosed when the company completes the evaluation.

#### (3) The IFRSs issued by IASB but not yet endorsed by FSC

As of the date the following IFRSs that have been issued by the IASB, but not yet endorsed by the FSC:

New, Revised or Amended Standards, and Interpretations	Effective Date Issued by IASB (Note 1)
Amendments to IFRS 10 and IAS 28 "Sale or Contribution of Assets between An Investor and Its Associate or Joint Venture"	To be determined by IASB
Amendments to IFRS 16 "Leases Liability in a Sale and leaseback"	January 1, 2024
IFRS 17 "Insurance Contracts"	January 1, 2023
Amendments to IFRS 17	January 1, 2023
Amendments to IFRS 17 "Initial Application of IFRS 9 and IFRS 17 - Comparative Information"	January 1, 2023
Amendments to IAS 1 "Classification of Liabilities as Current or Non-current"	January 1, 2024
Amendments to IAS 1 "Non-current Liabilities with Covenants"	January 1, 2024

The Company is evaluating the impact of its initial adoption of the abovementioned standards and interpretations on the Company's financial position and company's financial performance. The related impact will be disclosed when the company completes the evaluation.

#### 4. Summary of significant accounting policies

#### (1) Compliance statement

This is the Company's first set of parent company only financial statements prepared according to the Regulations Governing the Preparation of Financial Reports by Securities Issuers.

#### (2) Preparation bases

Other than the financial assets measured at the fair value and the pension liability recognized with the net value (assets less the present value of the liabilities due to defined benefits), the parent company only financial statements are based on historical costs, usually the fair value paid for the acquisition of assets.

The subsidiaries, associates are incorporated in the parent company only

financial statements under the equity method. To make net profit for the year, other comprehensive income and equity in the parent company only financial statements equal to those attributed to owners of the Company on parent company only financial statements, the effect of the differences between basis of parent company only and basis of consolidation are adjusted in the investments accounted for using equity method, the related share of the profit or loss, the related share of other comprehensive income of subsidiaries and associates and related equity.

#### (3) Foreign Currency

The individual financial statements for the parent company only entities are prepared and presented in the functional currency for these entities (i.e. the currency used in the economy they operate in). The functional currency and the presentation currency of the Company's Parent company only financial statements is NT Dollars. All the financial performances and statuses are converted into the NT dollars for the preparation of the parent company only financial statements.

Any transactions not in the functional currency shall be converted and recognized according to the exchange rate on the transaction dates in the preparation of the individual financial statements for the parent company only entities. The monetary items in foreign currencies shall be recalculated according to the spot exchange rate on the end-of-the-period date. Any difference resultant from exchange rates shall be recognized as profits or losses during the period. The non-monetary items in foreign currencies measured with the fair value shall be recalculated according to the exchange rate on the date of fair value determination. Any different resultant from exchange rates shall be recognized as profits or losses during the period. However, any difference as a result of changes in the fair value shall be recognized as other comprehensive incomes or losses. The non-monetary items in foreign currencies measured by historical costs shall not be recalculated.

For the purpose of presenting parent company only financial statements, the

functional currencies of the group entities are translated into the presentation currency, the New Taiwan dollar, as follows: Assets and liabilities are translated at the exchange rates prevailing at the end of the reporting period; and income and expense items are translated at the average exchange rates for the period. The resulting currency translation differences are recognized in other comprehensive income.

On the disposal of a foreign operation, all of the exchange differences accumulated in equity in respect of that operation attributable to the owners of the Corporation are reclassified to profit or loss.

In relation to a partial disposal of a subsidiary that does not result in the Corporation losing control over the subsidiary, the proportionate share of accumulated exchange differences is re-attributed to non-controlling interests of the subsidiary and is not recognized in profit or loss. For all other partial disposals, the proportionate share of the accumulated exchange differences recognized in other comprehensive income is reclassified to profit or loss.

#### (4) Standards to classify current and non-current assets and liabilities

The basis for current and non-current assets and liabilities for the real estate development business is based on the operating cycle. All the other items following the principles below:

Current assets are the assets held for trading purposes or expected to be realized or exhausted within one year. Any assets not classified as current are non-current assets. Current liabilities are the liabilities held for trading purposes or expected to be repaid within one year. Any liabilities not classified as current are non-current liabilities.

#### (5) Cash equivalents

Cash equivalents can be converted into a fixed amount of cash at any time. They are short-term, highly liquid investments with minimum changes in value.

Bank overdrafts, a credit facility that can be immediately repaid, are part of the Company's cash management. They are reported under cash and cash equivalents in the statement of cash flows, and as an item in short term loans in current liabilities on the balance sheet.

#### (6) Inventory and real estate for sale and real estate under construction

Inventories include raw materials, supplies, finished goods and work-in-process. Inventories are measured at the lower of cost or net realizable value. Comparisons between cost and net realizable value are made on an item-by-item basis, except for inventories of the same type. Net realizable value is the estimated selling price under normal circumstances, less estimated costs to complete and estimated costs to sell. The cost of inventories is calculated using the weighted-average method.

If a house is exchanged for land under a subdivision contract and is classified as land for sale, no gain or loss is recognized on the exchange and revenue is not recognized until the land is sold to the buyer.

#### (7) Investments accounted for under equity method

Investments accounted for using the equity method is investments in subsidiaries and associates.

#### A. A subsidiary

A subsidiary is an entity that is controlled by the Company.

Under the equity method, an investment in a subsidiary is initially recognized at cost and adjusted thereafter to recognize the Company's share of profit or loss and other comprehensive income of the subsidiary as well as the distribution received. The Company also recognized its share in the changes in the equity of subsidiaries.

Changes in the Company's ownership interests in subsidiaries that do not result in the Company losing control over the subsidiaries are accounted for as equity transactions. Any difference between the carrying amount of the subsidiary and the fair value of the consideration paid or received is recognized directly in equity.

The acquisition cost exceeding the amount of the share of the fair value of the subsidiary's recognizable assets and liabilities received by the Company on its acquisition day is listed as goodwill. Such goodwill includes the investment's book value which cannot be amortized. The amount exceeding the share of the fair value of the subsidiary's recognizable assets and liabilities received by the Company on its acquisition day is listed as the current income. When losing the control of its subsidiary, the Company measures its residual investment in the aforesaid subsidiary according to the fair value at the day

that the Company loses its control of the subsidiary. The difference between the residual investment's fair value as well as any disposal amount and the investment book value at the day that the Company loses its control is listed as the current profit or loss. In addition, the accounting treatment of all the amounts related to the subsidiary in question and recognized in the comprehensive income is same as the basis required to be complied with in the Company's direct handling of related assets or liabilities.

When the Company transacts with its subsidiaries, profits and losses resulting from the transactions with the subsidiaries are recognized in the Company's parent company only financial statements only to the extent of interests in the subsidiaries that are not owned by the Company.

#### B. Investments in associates are reported.

Associates are the companies over which the Company has significant influence. Associates are not entitles of subsidiaries.

The investment in associates shall be recognized as costs under the equity method. After the asset acquisition, the book value shall change in line with the Company's share of profits and losses, other comprehensive income and profit distributions. Meanwhile, the recognized equity value of the associates also changes in line with any increase or decrease in the Company's shares.

If the Company does not subscribe to the new shares of associates on a prorata basis according to existing holdings, and any increase or decrease is incurred to the percentage of the Company's holdings and hence net equity value of the investment, the adjustment shall be reflected with the change in capital surplus and according to the equity method. If the Company has not subscribed or acquired to new shares on a pro-rata basis and seen a reduction in its stake in the associates, the amounts recognized in other comprehensive income and the reclassification as a result of the values for the associates concerned should have the same basis for accounting treatment as if the assets or the liabilities of the associates were directly disposed. Any debit should be made from the capital surplus. However, if the capital surplus is insufficient for debits incurred by investments under the equity method, the debit may be drawn from retained earnings.

The residual investment of the previous associates should be measured with

the fair value on the date of loss of significant influence. The delta between the sum of the fair value of the residual investment and the disposal amounts and the book value of the investment on the date of loss of significant control shall be recognized in the income statement during the period. Meanwhile, the values recognized in relation to the associates concerned in other comprehensive income shall have the same accounting basis as if the assets or the liabilities of the associates were directly disposed.

Only the profits and losses resultant from upstream, downstream and lateral transactions with associates not relevant to the Company's stake in the associates can be recognized in the parent company only financial statements.

#### (8) Property, plant and equipment

The property, plant and equipment are listed in accordance with cost less depreciation and accumulated impairment. Cost shall include the incremental cost able to be directly attributed to acquisition or asset implementation.

Straight-line method is applied to depreciation, by indicating the amount of an asset within the durable service life offset its cost and less its residual value. All the major components of the non-current assets shall be depreciated on a standalone basis. Depreciation is accrued in accordance with the following durable service years: building, 3-55 years; machinery equipment, 3-26 years; transportation and other equipments, 3-10 years.

Estimated durable service life, residual value and depreciation method shall be reviewed at the end of the reporting period; prospective application shall be made for any impact on estimation change.

The profit or loss incurred during disposition or obsolescence of property, plant and equipment shall be recognized in the income statement with the differential amount between the disposition price and asset book account.

#### (9) <u>Investment property</u>

Only if investment properties is attempted for earning rental or capital

appreciation or both may it be classified as the investment properties. The investment properties shall be measured according to its original cost, including related transaction cost, and related interest capitalization shall be made during the construction period. Cost model shall be applied to follow-up measurement, to be measured by cost less the amounts of accumulated depreciation and accumulated impairment.

In case straight-line method is applied to depreciation and building depreciation accrued by 3-50 years.

Estimated durable service life, residual value and depreciation method shall be reviewed at the end of the reporting period; prospective application shall be made for any impact on estimation change.

The profit or loss incurred during disposition or obsolescence of property, plant and equipment shall be recognized in the income statement with the differential amount between the disposition price and asset book account.

#### (10) Lease

#### A. The Company as lessor

Leases are classified as finance leases whenever the terms of a lease transfer substantially all the risks and rewards of ownership to the lessee. All other leases are classified as operating leases.

Lease payments (less any lease incentives payable) from operating leases are recognized as income on a straight-line basis over the terms of the relevant leases. Initial direct costs incurred in obtaining operating leases are added to the carrying amounts of the underlying assets and recognized as expenses on a straight-line basis over the lease terms.

When a lease includes both land and building elements, the Company assesses the classification of each element separately as a finance or an operating lease based on the assessment as to whether substantially all the risks and rewards incidental to ownership of each element have been transferred to the Company. The lease payments are allocated between the land and the building elements in proportion to the relative fair values of the leasehold interests in the land element and building element of the lease at the inception of a contract. If the allocation of the lease payments can be made reliably, each element is accounted for separately in accordance with its lease classification. When the lease payments cannot be allocated reliably between the land and building elements, the entire lease is generally classified as a finance lease unless it is clear that both elements are operating leases; in which case, the entire lease is classified as an operating lease.

#### B. The Company as lessee

The Company recognizes right-of-use assets and lease liabilities for all leases at the commencement date of a lease, except for short-term leases and low-value asset leases accounted for applying a recognition exemption where lease payments are recognized as expenses on a straight-line basis over the lease terms.

Right-of-use assets are initially measured at cost, which comprises the initial measurement of lease liabilities adjusted for lease payments made at or before the commencement date. Right-of-use assets are subsequently measured at cost less accumulated depreciation and impairment losses and adjusted for any remeasurement of the lease liabilities. Right-of-use assets are presented on a separate line in the parent company only balance sheets.

Right-of-use assets are depreciated using the straight-line method from the commencement dates to the earlier of the end of the useful lives of the right-of-use assets or the end of the lease terms.

Lease liabilities are initially measured at the present value of the lease payments, which comprise fixed payments and variable lease payments which depend on an index or a rate. The lease payments are discounted using the interest rate implicit in a lease, if that rate can be readily determined. If that rate cannot be readily determined, the Company uses the lessee's incremental borrowing rate.

Subsequently, lease liabilities are measured at amortized cost using the effective interest method, with interest expense recognized over the lease terms. When there is a change in future lease payments resulting from a change in an index or a rate used to determine those payments, the Company remeasures the lease liabilities with a corresponding adjustment to the right-of-use assets. However, if the carrying amount of the right-of-use assets is reduced to zero, any remaining amount of the remeasurement is recognized in profit or loss. Lease liabilities are presented on a separate line in the parent company only balance sheets.

#### (11) <u>Impairment of non-financial assets</u>

The Company shall review the book amounts of tangible assets and intangible financial assets at the end of the reporting period to decide whether there is any impairment with such assets. In case it shows any impairment situation, the estimated recoverable amount of assets shall decide the recognized loss amount. In case there is no way of estimating the recoverable amount of an individual asset, the Company shall estimate the recoverable amount of the cash-generating unit of the said asset. In case it can be amortized according to a reasonable and conforming basis, shared assets shall also be amortized to an individual cash product sector. Otherwise it shall be amortized to the minimal cash-generating unit group according to a reasonable and conforming basis.

The recoverable amount shall be fair value less sales cost and its use value whichever is higher.

In case the recoverable amount of an asset or cash-generating unit is anticipated to be lower than the book amount, the book amount of the said asset or cash-

generating unit shall be adjusted and decreased to its recoverable amount; any impairment loss shall be immediately recognized to the current profit and loss. When any impairment loss reverses in a subsequent period, the book amount of asset or cash-generating unit shall be adjusted and increased to the estimated recoverable amount after revision, provided the book amount after increase shall be limited to the reasonable book amount under the situation when the said asset or cash-generating unit did not recognize an impairment loss in the past years (except for goodwill). The reversed impairment loss shall be immediately

#### (12) Employee benefits cost

recognized to the current profit and loss.

The short-term employee benefits obligation is measured with the basis without discount, and shall be recognized as expenses when providing the related service. Concerning the anticipated payable amount concerning short-term cash bonus or a bonus sharing plan, if it is a current legal or prescribed obligation to be borne by a company due to the past service provided by employees, and the said obligation can be estimated in a reliable manner, such amount shall be listed as liability.

When an expense belongs to defined contribution plans, during the service period provided by employees, it is required to recognize the pension amount contributable as the current expense.

The cost of defined benefits (including service costs, net interests and remeasurements) shall be calculated according to the projected unit credit method. Service costs and net interests of the defined benefits liabilities shall be recognized as employee benefits expenses when incurred, or when the defined benefit plans is modified, shortened or repaid. The re-measurement shall be recognized as other comprehensive income and the retained earnings. There is not reclassification into profits and losses during subsequent periods.

Net defined benefit liabilities refer to the shortfall appropriation of the defined benefit retirement plan, whereas net defined benefit assets shall not exceed the plan's refunded amount or may reduce the present value of the future appropriation amount.

#### (13) Financial Instrument

Financial assets and financial liabilities shall be recognized when the Company becomes a party of the said financial instrument clause.

Upon the original recognition of financial assets and financial liabilities, they shall be measured according to fair values. Upon the original recognition, concerning the acquired or distributed transaction cost directly attributable to financial assets and financial liabilities (except for the financial assets and financial liabilities classified as measurement according to fair value of profit and loss), it shall be increased or decreased from the fair values of the said financial assets or financial liabilities. The transaction costs of financial assets and financial liabilities directly attributable to the ones measured according to fair values through profit and loss shall be immediately recognized as profit and loss.

#### (14) Financial assets

The convention trading of financial assets is recognized and removed by trading day accounting.

#### A. Type of measurement

Financial assets are classified into the following categories: financial assets at FVTPL, financial assets at amortized cost, investment in debt instruments measured at FVTOCI, and investments in equity instruments at FVTOCI.

#### a. Financial asset at FVTPL

Financial assets measured at fair value through profit or loss are financial assets mandatorily measured at fair value through profit or loss and financial assets at fair value through profit or loss, designated as upon initial recognition. Financial assets mandatorily measured at fair value through profit or loss include investments in equity instruments that are not designated by the Company to be measured at fair value through other comprehensive income and investments in debt instruments that fail to meet the criteria as to be measured at amortized cost or at fair value through other comprehensive income.

Financial assets measured at fair value through profit or loss are measured at fair value. The dividends and interests generated are recognized in other

income and interest income, respectively, and any gain or loss arising from remeasurement is recognized in other gains and losses.

#### b. Measured at amortized cost

When a company after merger simultaneously meets the following two conditions in its investment in financial assets, the financial assets are classified as the ones carried at cost after amortization:

- A) The financial assets are held under a specific operation mode, in which the purpose of the mode is to hold the financial assets in order to collect contract cash flows.
- B) The cash flow generated on a specific date due to contract clauses is completely for the payment of the principal and the interest accrued from the outstanding principal amount.

Subsequent to initial recognition, financial assets measured at amortized cost are measured at amortized cost, which equals to carrying amount determined by the effective interest method less any impairment loss. Foreign exchange gains and losses are recognized in profit or loss.

Except for the two conditions below, the interest income is calculated by multiplying the effective interest rate by the total book value of the financial assets:

- A) The interest income of the purchased or originated credit-impaired financial assets is calculated by multiplying the credit-adjusted effective interest rate by the cost of amortized financial assets.
- B) The interest income of the financial assets which are not purchased or originated credit-impairment but subsequently become credit-impaired financial assets is calculated by multiplying the effective interest rate by the cost of amortized financial assets.

#### c. Investment in debt instruments measured at FVTOCI

Debt instruments that meet the following two conditions are classified as financial assets at fair value through other comprehensive income:

- A) The debt instruments are held within a business model whose objective is to collect the contractual cash flows and to sell the financial assets; and
- B) The contractual terms give rise on specified dates to cash flows that are solely payments of principal and interest on the principal amount outstanding.

Investments in debt instruments at fair value through other comprehensive income are measured at fair value. Changes in the carrying amount of investments in debt instruments at fair value through other comprehensive income, such as interest revenue calculated using the effective interest method, gain (loss) on foreign exchange and impairment loss or gain on reversal, are recognized in profit or loss. Other changes in the carrying amount of such instruments are recognized in other comprehensive income and will be reclassified to profit or loss when such instruments are disposed of.

#### d. Investments in equity instruments at FVTOCI

On initial recognition, the Company may make an irrevocable election to designate investments in equity instruments as at FVTOCI. Designation at FVTOCI is not permitted if the equity investment is held for trading or if it is contingent considerate on recognized by an acquirer in a business combination.

Investments in equity instruments at FVTOCI are subsequently measured at fair value with gains and losses arising from changes in fair value recognized in other comprehensive income and accumulated in other equity. The cumulative gain or loss will not be reclassified to profit or loss on disposal of the equity investments, instead, they will be transferred to retained earnings.

Dividends on these investments in equity instruments at FVTOCI are recognized in profit or loss when the Company's right to receive the dividends is established, unless the dividends clearly represent a recovery of part of the cost of the investment.

#### B. Impairment of financial assets

At the end of each reporting period, a loss allowance for expected credit loss is recognized for financial assets at amortized cost (including accounts receivable) investments in debt instruments at fair value through other comprehensive income, lease payments receivable due, and contract assets based on their expected credit losses on each balance sheet date.

The loss allowance for accounts receivable and lease payments receivable due is measured at an amount equal to lifetime expected credit losses. For financial assets at amortized cost, when the credit risk on the financial instrument has not increased significantly since initial recognition, a loss allowance is recognized at an amount equal to expected credit loss resulting from possible default events of a financial instrument within 12 months after the reporting date. If, on the other hand, there has been a significant increase in credit risk since initial recognition, a loss allowance is recognized at an amount equal to expected credit loss resulting from all possible default events over the expected life of a financial instrument.

The expected credit loss is calculated according to the average weighted credit loss in which the risk rated ratio of default occurrence is used in calculation. The 12-month expected credit loss represents the credit loss expected to occur to the financial instruments within 12 months after their reporting day due to possible default. The expected credit loss in the duration period refers to the credit loss expected to occur to the financial instruments in the expected duration period due to possible default.

The Company recognizes an impairment loss in profit or loss for all financial instruments with a corresponding adjustment to their carrying amount through a loss allowance account, except for investments in debt instruments that are measured at fair value through other comprehensive income, for which the loss allowance is recognized in other comprehensive income and does not reduce the carrying amount of the financial assets.

#### (15) <u>Income recognition</u>

After identifying the performance obligations of contracts with the customers,

the Company allocates the transaction price to the performance obligations and recognizes revenue when performance obligations are met.

#### (16) Borrowing costs

The cost of borrowing for the funds directly used to acquire, construct or produce the assets (which will reach the status ready for use or available for sale after a long period of time) can be treated as part of the asset costs, until the completion of almost all the necessary activities to get the assets ready for use or available for sale.

Other than the above, all the borrowing costs shall be recognized in the income statement during the current period.

#### (17) Income tax

Income tax expenses include income taxes during the period and deferred income taxes, and should be recognized as income taxes in the profit and loss income, except for the income taxes during the period and deferred income taxes recognized as other comprehensive incomes or directly as an equity item.

#### A. Current tax

The current income tax is based on the taxed income of the said year. Since partial income and expense is taxable item or deductible of other years, or not attributing to taxable or deductible item in accordance with related tax laws, it causes the taxable income to differ from the reported net profit in the parent company only income statement. The related liabilities of the current income tax are calculated by the legislated or substantially legislated tax rate at the end of the reporting period. It is estimated by the income tax of the previous year, serving as the adjustment of the current income tax.

According to the provisions of Income Tax Law, The unallocated earnings of the Company adding profit-seeking enterprise income tax shall be recognized as the current expense in the allocated earning year resolved in the shareholders' meeting

#### B. Deferred tax

Deferred income tax is recognized by the temporary differential calculation

generated from the taxation basis of book amounts of the recorded assets and liabilities and income through taxation calculation. Deferred income tax liabilities in general are recognized by the temporary differences of all future taxes payable. Deferred income tax assets are recognized by all likely future taxes less the deductible temporary difference in use.

Deferred income tax assets and deferred income tax liabilities may only be mutually offset when concurrently conforming to the following conditions: (1) a company has legal execution right to mutually offset the current income tax assets and income tax liabilities; and (2) deferred income tax assets and deferred income tax liabilities are levied by the same taxation authority towards the same tax payment major entity, or levied towards different tax payment corporate entities, yet each major entity attempts to, at each future period of the deferred income tax liabilities or assets pay-off or recovery of the major amount, pay off the current income tax liabilities and assets on net-amount basis, or concurrently realize assets and pay off liabilities.

The temporary differences in tax payables related to invested subsidiary company and associates are all recognized as deferred income tax liabilities, provided if the Company can control the time point of temporary difference reverse, and the said temporary differences may very likely not be reversed in the foreseeable future are excluded. The deferred income tax assets generated from the related deductible temporary differences to this kind of investment and equity can only be recognized in the gains very likely with sufficient taxable income used to realize the temporary differences, and be within the scope of reverse within the anticipated future.

The book amounts of deferred income tax assets shall be reviewed at the end of the reporting period, and adjust and decrease the book amounts for all or partial assets without sufficiently taxable income to serve it to recover. Concerning the ones originally not recognized deferred income tax assets,

they shall also be reviewed at the end of the reporting period, and adjust and increase the book amounts for all or partial assets very likely to generate taxable income to serve it to recover.

The deferred income tax assets and liabilities are measured by expected liabilities pay-off or assets in realizing the current tax rate, while the said tax rate shall be based on the legislated or already substantially legislated tax rate at the end of the reporting period. The measurement of deferred income tax liabilities and assets shall reflect the tax consequences of a company generated in expected recovery or pay-off of the book amounts of its assets and liabilities at the end of the reporting period.

#### (18) Treasury stocks

The recovered issued stock shall be recognized as treasury stocks I accordance with the paid cost upon buy-back. In case the disposition price in disposing treasury stocks is higher than the book value, its difference shall be listed as capital surplus – treasury stocks trade; in case the disposition price in disposing treasury stocks is lower than the book value, its difference shall be offset the capital surplus generated from the trade of the treasury stocks of the same category of treasury stocks; in case of any deficit, it shall be debited to keep the surplus. Weighted average shall be applied to the book value of treasury stocks and be separately calculated in accordance with the recovery reasons.

Upon cancellation of treasury stocks, it shall be debited to keep the capital surplus – stock issue premium and share capital; in case its book value is higher than the total sum of par value and stock issue premium, its difference shall offset the capital surplus generated from the trade of the treasury stocks of the same category of treasury stocks; in case of any deficit, it shall be debited to offset retained earnings; in case the book value of treasury stocks is lower than the total amount of par value and stock issue premium, it shall be credited as the capital surplus generated from the trade of the treasury stocks of the same category of treasury stocks.

# 5. <u>Citical Accounting Judgements, And Key Sources Of Estimation And Uncertainty</u>

The Company upon applying the accounting policy stated in Note 4 provides related

judgments, estimations and assumptions for the information acquired from other resources which are based on historical experience and other factors deemed crucial. The actual result may differ from what is estimated.

The Company shall be continuously reviewing estimations and basic assumptions. In case the revision of estimations would influence the current period, then the current recognition shall be revised in accounting estimations. In case the revision of accounting estimations would concurrently influence the current period and future period, then the estimations revision shall be recognized in both the current period and future period.

The following shows the information related to major assumptions made in the future, and other major sources of uncertainty at the end of the financial reporting period; the said assumptions and estimations have risks of causing book amounts of assets and liabilities to incur major adjustments in the following fiscal year.

#### (1) Evaluation of inventory and real estate for sale

Since inventory and real estate for sale shall be priced by cost and net cash realizable value whichever is lower, therefore the Company shall use judgments and estimations to determine the net cash realizable value at the end of the financial reporting period.

Since industry rapidly changes, the inventory and real estate for sale of the Company at the end of the financial reporting period due to the amounts of normal wear and tear, obsolescence, or without market selling price, offsets its cost to decrease to its net cash realizable value. The evaluation of this inventory and real estate for sale mainly based on the product demand in the future specific period as estimation basis; therefore, it may generate major changes.

(2) Impairment evaluation of tangible assets and intangible assets (except for goodwill)

During the asset impairment evaluation process, the Company shall rely on subjective judgments and, with basis on asset use mode and rubber, real estate industry characteristics, determine parent company only cash flow asset durable years and future likely generated revenues and expenses of specific asset groups; any change in estimations from changes in economic status or corporate policies may likely cause major impairment in the future.

#### 6. Cash and cash equivalents

	D	ec. 31, 2022	Dec. 31, 2021		
Cash and petty cash	\$	519	\$	562	
Cash in bank		366,229		958,369	
Cash equivalent					
Commercial paper		195,906		855,810	
Time deposits with maturity		1,212,750		172,800	
Total	\$	1,775,404	\$	1,987,541	
7. Financial assets at fair value through pro	fit or l	oss-current			
	D	ec. 31, 2022	D	ec. 31, 2021	
Current financial assets at fair value through profit or loss, designated as upon initial recognition					
Fund	\$	16,963	\$	18,953	
8. Financial assets at fair value through oth	er com	prehensive inco	<u>ome</u>		
_	D	ec. 31, 2022	D	ec. 31, 2021	
Equity instruments					
Stock of domestic listed (OTC) companies	\$	3,456,980	\$	3,072,894	
Stock of foreign listed (OTC) companies		2,329		2,329	
Stock of emerging companies		_		7,860	
Stock not classified to listed (OTC) and emerging companies		88,526		162,454	
Debt instruments					
Financial bond		14,712		13,257	
Plus (Less): adjustment of financial assets for transaction		24,227		305,630	
Total	\$	3,586,774	\$	3,564,424	
Current	\$	3,519,432	\$	3,440,319	
Non-current	\$	67,342	\$	124,105	

(1) The Company signed a loan business trust contract with MasterLink Securities Corporation on June 5, 2015, delivering the trust of partial listed (OTC) companies stocks to MasterLink Securities Corporation for management, use,

while the beneficiary of the trust revenue was the Company. The trust and credit line loan contract with MasterLink Securities Corporation was terminated on July 16, 2022.

- (2) The Company signed a securities lending agreement with SinoPac Securities Corporation on April 10, 2021. Dividends and bonuses, being generated during the loan period should be repaid to the company. According to the agreement, when there is no loan transaction for more than three consecutive years, the agreement would be terminated. As of December 31, 2022, there was no stock lending.
- (3) Credit risk management for investments in debt instruments

Investments in debt instruments were classified as at FVTOCI:

	De	ec. 31, 2022	Dec. 31, 2021		
Gross carrying amount	\$	14,712	\$	13,257	
Less: Allowance for impairment loss		(41)		(209)	
Amortized cost		14,671		13,048	
Adjustment to fair value		(728)		255	
Total	\$	13,943	\$	13,303	

The Company only invests in debt instruments that have low credit risk for the purpose of impairment assessment. The Company continuously tracks information to monitor changes in the credit risk of the debt instruments that it invests in, and also reviews other information such as material information about the debtor to assess whether there is a significant increase in credit risk since the investment was recognized.

The Company considers the historical default rates of each credit rating supplied by external rating agencies to estimate 12-month or lifetime expected credit losses.

The book amounts of investments in each credit level debt instrument and the

applicable expected credit loss rates are as follows:

Dec. 31, 2022

		DCC	31, 2022	•				
	Credit Rating	Expected cr	edit loss ra	com	Through other comprehensive income measured at fair value of book amount			
	Performing	0.3	0%	\$		14,712		
		Dec	e. 31, 2021					
	Credit Rating	Expected cr	edit loss r	com	Through other comprehensive income measured at fair value of book amount			
	Performing	1.5	5%	\$		13,257		
	The allowance for in	mpairment los	ss of inve	estments in	debt in	nstruments at		
	FVTOCI is as follows:	:						
				Year Ended er 31, 2022		e Year Ended nber 31, 2021		
	Balance, beginning of year			209	\$	532		
	New purchase in this period			_		209		
	Derecognise in this period			_		(532)		
	Changes in risk param	eters		(168)		_		
	Balance, end of year		\$	41	\$	209		
9. <u>Not</u>	tes and accounts receiva	ble <u>,net</u>						
			Dec. 3	31, 2022	Dec	c. 31, 2021		
No	tes receivable		\$	75,494	\$	30,188		
Al	lowance for doubtful ac	counts		(755)		(302)		
Ne	t amount		\$	74,739	\$	29,886		
			Dec. 3	31, 2022	Dec	c. 31, 2021		
Ac	counts receivable		\$	84,123	\$	117,949		
Al	lowance for doubtful ac	counts		(1,750)		(2,786)		
	lowance for sales return counts	s and		(1,888)		_		
Ne	t amount		\$	80,485	\$	115,163		

(1) The crediting period of the Company to a customer in principle shall be 30 days after the invoice date, while partial customers are credit time 30 days to 90 days. In addition to the actual credit impairment of individual customers, the Company makes reference to historical experience, considers the financial situation of individual customers and the industry, competitive advantage and prospects, and differentiates customers into different risk groups and incorporates forward-looking information. The expected loss rate of the Company recognizes the allowance loss.

## (2) Aging analysis of accounts receivable of the Company is stated as follows:

			Dec. 31, 2022	2		
	o	rying amount of accounts receivable	Expected cred	lit	lifetir	llowance for ne expected dit losses
Non past due	\$	156,673	1~2%		\$	2,352
Past due less than 90 days		2,091	2~5%			87
Past due 91-180 days		787	10~20%			_
Past due 181-365 days		_	50%			_
More than 366 days past due		66	100%			66
	\$	159,617			\$	2,505
			Dec. 31, 202	1		
	o	rying amount of accounts receivable	Expected cred	lit	lifetir	llowance for ne expected dit losses
Non past due	\$	138,004	1~2%		\$	2,444
Past due less than 90 days		6,667	2~5%			142
Past due 91-180 days		3,202	10~20%			238
Past due 181-365 days		_	50%			_
More than 366 days past due		264	100%			264
	\$	148,137			\$	3,088
(3) Movements of the loss allow	ance (		accounts recei 2022	vab		e as follow: )21
Balance, beginning of year		\$	3,088	\$	20	2,812
Expected credit impairment (gain)	loss		(583)			276
Amount written off			_			_
Balance, end of year		\$	2,505	\$		3,088

\$

Dec. 31, 2022

78,208

19,426

113,040

Dec. 31, 2021

79,837

21,079

110,389

\$

10. Inventories

Raw materials

Work-in-process

Finished goods

Total	\$	210,674	\$	211,305						
The cost of sales related to inventory is as follows:										
		2022	2021							
Cost of inventories sold	\$	773,309	\$	715,210						
Provision for (Reversal of) loss on inventories	l	(15,088)		2,118						
Unamortized fixed manufacturing costs		9,963		9,617						
Total	\$	768,184	\$	726,945						

Reversal of loss on inventories is due to the removal part of the inventory that has been listed for decline in price.

## 11. Real estate for sale and prepayment for land purchases/ Contract liabilities Real estate for sale and

	pı	Real estate for sale and prepayment for land purchases			Contract liabilities					
		ec. 31, 2022		ec. 31, 2021	Dec. 31, 2022		Dec.	31, 2021	Jan. 1, 2021	
Bridge Upto Zenith Project at Banqiao	\$	34,016	\$	51,276	\$	_	\$	_	\$	_
Modesty Home Project at Banqiao		14,923		14,923		_		_		_
Legend River Project at Xindian		92,728		92,728		_		_		_
Treasure Garden Project in Taichung City		236,653		236,653		_		_		_
55 TIMELESS Project in Taipei City		350,489		571,120		_		34,552		162,233
La Bella Vita Project in Taichung City		740,180		933,065		_		15,669		34,926
Ambassador Hotel Project in Kaohsiung City-Real estat under construction	e	1,440,362		_		_		-		_
Ambassador Hotel Project in Kaohsiung City- Prepayment for land purchases		-		143,877		_		_		_
	\$	2,909,351	\$	2,043,642	\$	_	\$	50,221	\$	197,159

(1) Please see note 31 for the status of transactions with related parties.

## 12. Other financial assets

	Dec	e. 31, 2022	Dec. 31, 2021	
Pledged time deposits	\$	20,000	\$	20,000

Time deposits with maturity over three months		_		27,620
Total	\$	20,000	\$	47,620
Current	\$	_	\$	27,620
Non-current	\$	20,000	\$	20,000
Interest rate range %	0.5	95~1.45	0	2~0.825

The pledged time deposit serves as guaranty for logistics business and it is shown in Note 32.

## 13. Investments accounted for using equity method

	Dec. 31, 2022		Dec. 31, 2021		
Investments in subsidiaries	\$	1,383,224	\$	1,261,085	
Investments in associates		103,371		102,575	
Total	\$	1,486,595	\$	1,363,660	

## (1) The investment of subsidiaries is listed as follows:

	Book	value	The percentage of ownership interest and voting right directly held by the Company			
Name of Investee	Dec. 31, 2022	Dec. 31, 2021	Dec. 31, 2022	Dec. 31, 2021		
Unlisted (OTC) companies						
Ban Chien Development Co., Ltd. (Taiwan)	\$ 901,586	\$ 854,763	100.00	100.00		
FRG US Corp. (San Francisco)	481,638	406,322	100.00	100.00		
KINGSHALE INDUSTRIAL LIMITED (Hong Kong)	_	_	99.99	99.99		
Total	\$ 1,383,224	\$ 1,261,085	ı			

The Company invests in the development project of 950 Market Street in San Francisco, USA with Continental Construction Group, the establishment of FRG US Corp. was approved by the board of directors in 2017, with an investment

limit of USD 32,000 thousand. Its main businesses are real estate investment, development and rental and sales of premises.

As of December 31, 2022 and 2021, FRG has remitted Investment funds are NT\$ 560,933 thousand (USD 18,252 thousand) and NT\$ 461,349 thousand (USD 15,052 thousand).

(2) The investment of associates is listed as follows:

		Book	valu	e	The percentage of ownership interest and voting right directly held by the Company			
Name of Investee	De	Dec. 31, 2022		c. 31, 2021	Dec. 31, 2022	Dec. 31, 2021		
Unlisted (OTC) companies								
Formosan Construction Corp. (Taiwan)	\$	63,226	\$	61,540	26.20	26.20		
Fenghe Development Co., Ltd. (Taiwan)		31,741		32,570	39.90	39.90		
Rueifu Development Co., Ltd. (Taiwan)	8,404			8,465	48.26	48.26		
Total	\$	103,371	\$	102,575				

(3) Information about associates that are not individually material was as follows

	2022	2021		
The Company's share of:				
Net profit (loss) from continuing operations for the year	\$ 5,476	\$	7,079	
Other comprehensive income	(4,680)		(6,470)	
Total comprehensive profit (loss)	\$ 796	\$	609	

(4) The investment gains and losses and other comprehensive income for the subsidiaries and associates under the equity method have been recognized according to their audited financials.

#### 14. Property, plant and equipment

		For the Year Ended December 31, 2022							
Item	Balance, Beginning of Year	Additions	Disposals	Reclassification	Balance, End of Year				
Cost									

Land	\$	444,026	\$ _	\$ _	\$ _	\$ 444,026
Building		580,509	19,191	_	_	599,700
Machinery equipment		795,359	3,460	_	_	798,819
Transportation equipment		11,991	_	(2,190)	_	9,801
Other equipment		154,227	4,195	_	_	158,422
Unfinished construction and equipment to be inspected		_	 372	 _	-	372
Total		1,986,112	27,218	(2,190)	_	2,011,140
Accumulated depreciation &	imı	<u>pairment</u>				
Building		373,474	13,535	_	_	387,009
Machinery equipment		677,453	18,545	_	_	695,998
Transportation equipment		11,605	122	(2,190)	_	9,537
Other equipment		114,717	10,640	_	_	125,357
Total		1,177,249	\$ 42,842	\$ (2,190)	\$ _	1,217,901
Net	\$	808,863			 _	\$ 793,239

	For the Year Ended December 31, 2021									
Item		Balance, Beginning of Additions Year		lditions	Disposals		Reclassification		Balance, End of Year	
Cost										
Land	\$	444,026	\$	_	\$	_	\$	_	\$	444,026
Building		579,218		1,291		_		_		580,509
Machinery equipment		790,373		4,986		_		_		795,359
Transportation equipment		13,859		180		(2,048)		_		11,991
Other equipment		152,886		1,341		_		_		154,227
Total		1,980,362		7,798		(2,048)				1,986,112
Accumulated depreciation &	im	pairment								
Building		359,975		13,499		_		_		373,474
Machinery equipment		658,828		18,625		_		_		677,453
Transportation equipment		13,352		54		(1,801)		_		11,605
Other equipment		99,768		14,949		_		_		114,717
Total		1,131,923	\$	47,127	\$	(1,801)	\$	_		1,177,249
Net	\$	848,439							\$	808,863

- (1) The book values of land are adjusted with basis on the government published land value of 1975, 1979, 1980 and 1981 as well as current government-declared land value of 1992 and 2000; plant buildings and various equipments are reevaluated in accordance with the commodity price indices in 1973 and 1980. Besides, the original revaluation increments are adjusted in relation to the tax rates of land value increment in compliance with land tax laws in January 2005.
- (2) The situation of pledge & guarantee in detail is shown in Note 32.

## 15. <u>Lease</u>

(1) Right-of-use assets

For the Year Ended December 31, 2022									
Balance, Beginning of Year	Additions	Disposals	Balance, End of Year						

Cost					
Building	\$ 51,552	\$	_	\$ _	\$ 51,552
Transportation equipment	 _		1,965	 _	1,965
Total	51,552		1,965	_	53,517
Accumulated depreciation & impairment					
Building	15,465		5,155	_	20,620
Transportation equipment	_		328	_	328
Total	\$ 15,465	\$	5,483	\$ _	\$ 20,948
Net	\$ 36,087	_			\$ 32,569

For the	Vear	Ended	December	31	2021
FOR INC	rear	randed	December	7 I	. /////.1

	1 of the Teal Effect December 31, 2021								
	Balance, Beginning of Year		Additions		Disposals		Balance, End of Year		
Cost									
Building	\$	51,552	\$	_	\$	_	\$	51,552	
Transportation equipment		_		_		_		_	
Total		51,552		_		_		51,552	
Accumulated depreciation & impairment									
Building		10,310		5,155		_		15,465	
Transportation equipment		_		_		_		_	
Total	\$	10,310	\$	5,155	\$	_	\$	15,465	
Net	\$	41,242					\$	36,087	

## (2) Lease liabilities

## For the Year Ended December 31, 2022

	re minimum e payments	Interest	Present value of minimum lease payments	
Less 1 year	\$ 6,108	\$ 333	\$	5,775
Over 1 years	28,201	728		27,473
Total	\$ 34,309	\$ 1,061	\$	33,248

Range of discount rate for lease liabilities were as 1.09%.

## For the Year Ended December 31, 2021

	Future minimum lease payments		Interest	Present value of minimum lease payments		
Less 1 year	\$	5,439	\$ 370	\$	5,069	
Over 1 years		32,638	1,033		31,605	

Total \$ 38,077 \$ 1,403 \$ 36
--------------------------------

Range of discount rate for lease liabilities were as 1.09%.

## (3) Other lease information

	2022		2021
Expenses relating to short-term leases	\$	_	\$ _
Total cash (outflow) for all lease agreements	\$	(5,391)	\$ (5,014)

(4) Please see note 31 for the status of transactions with related parties.

## 16. Investment property, net

For t	he Year	Ended	Decem	ber 31	1, 2022
-------	---------	-------	-------	--------	---------

		1 0.	*****	- DIT-					
Balance, Beginning of Year	A	Additions	Dis	sposals	Impairment		Reclassification		Balance, End of Year
									_
\$ 1,098,862	\$	_	\$	_	\$	_	\$	_	\$ 1,098,862
2,653,319		_		_		_			2,653,319
3,752,181		_		_		_		_	3,752,181
epreciation & in	npair	<u>ment</u>							
228,852		_		_		2,697		_	231,549
866,440		55,331		_		_			921,771
1,095,292	\$	55,331	\$	_	\$	2,697	\$	_	1,153,320
\$ 2,656,889									\$ 2,598,861
\$ 4,451,589									\$ 4,242,553
	Beginning of Year  \$ 1,098,862	Beginning of Year  \$ 1,098,862 \$ 2,653,319 3,752,181 epreciation & impair 228,852 866,440 1,095,292 \$ \$ 2,656,889	Balance, Beginning of Year       Additions         \$ 1,098,862       \$ -         2,653,319       -         3,752,181       -         epreciation & impairment         228,852       -         866,440       55,331         1,095,292       \$ 55,331         \$ 2,656,889	Balance, Beginning of Year     Additions     Display       \$ 1,098,862 \$ - \$ 2,653,319 - 3,752,181 - \$ 228,852 - \$ 866,440 \$55,331 \$ 1,095,292 \$ 55,331 \$ \$ 2,656,889	Balance, Beginning of Year     Additions     Disposals       \$ 1,098,862 \$ - \$ - 2,653,319 3,752,181 228,852 866,440 55,331 - 1,095,292 \$ 55,331 \$ - \$ \$ 2,656,889     - \$ 2,656,889	Balance, Beginning of Year     Additions     Disposals     Important Imp	Balance, Beginning of Year         Additions         Disposals         Impairment           \$ 1,098,862         \$ -         \$ -         \$ -           2,653,319         -         -         -           3,752,181         -         -         -           epreciation & impairment         228,852         -         -         2,697           866,440         55,331         -         -         -           1,095,292         \$ 55,331         \$ -         \$ 2,697           \$ 2,656,889         \$ 2,656,889         \$ 2,697         \$ 2,697	Beginning of Year         Additions         Disposals         Impairment         Reclaim Reclaim           \$ 1,098,862         \$ - <t< td=""><td>Balance, Beginning of Year         Additions         Disposals         Impairment         Reclassification           \$ 1,098,862         \$ -         \$ -         \$ -         \$ -           2,653,319         -         -         -         -           3,752,181         -         -         -         -           epreciation &amp; impairment         228,852         -         -         2,697         -           866,440         55,331         -         -         -         -           1,095,292         \$ 55,331         \$ -         \$ 2,697         \$ -           \$ 2,656,889</td></t<>	Balance, Beginning of Year         Additions         Disposals         Impairment         Reclassification           \$ 1,098,862         \$ -         \$ -         \$ -         \$ -           2,653,319         -         -         -         -           3,752,181         -         -         -         -           epreciation & impairment         228,852         -         -         2,697         -           866,440         55,331         -         -         -         -           1,095,292         \$ 55,331         \$ -         \$ 2,697         \$ -           \$ 2,656,889

#### For the Year Ended December 31, 2021

Item	Balance, Beginning of Year	A	Additions	Di	sposals	Im	pairment	Reclass	ification	Balance, End of Year
Cost										
Land	\$ 1,098,862	\$	_	\$	_	\$	_	\$	_	\$ 1,098,862
Building	2,653,319		_		_		_		_	2,653,319
Total	3,752,181		_		_		_		_	3,752,181
Accumulated d	epreciation & in	npair	ment_							
Land	227,637		_		_		1,215		_	228,852
Building	810,967		55,473		_		_		_	866,440
Total	1,038,604	\$	55,473	\$	_	\$	1,215	\$	_	1,095,292
Net	\$ 2,713,577									\$ 2,656,889
Fair value	\$ 4,133,740									\$ 4,451,589

## (1) Details of land:

	Dec. 31, 2022			Dec. 31, 2021		021
	Ping		Cost	Ping		Cost
Oiashui Section, Longtan	14,447	\$	42,643	14,447	\$	42,643

Dahu Section, Miaoli	230,253	473,971	230,253	473,971
Nankan Section, Taoyuan	14,696	265,779	14,696	265,779
Xinban Section, Banqiao	140	311,775	140	311,775
Zhuangjing Section, Xindian	53	4,694	53	4,694
Total		\$ 1,098,862		\$ 1,098,862

(2) The Company leases the real estate held for investment, with the lease period as January 1, 2008 to December 31, 2028. Provisions for the lessee to adjust the rent based on market rents when exercising the renewal rights. The lessee does not have a preferential purchase right for the real property at the end of the lease term.

The maturity analysis of lease payments receivable under operating leases of investment properties as of was as follows:

	Dec. 31, 2022		De	c. 31, 2021
Year 1	\$	139,586	\$	139,745
Year 2		90,963		113,179
Year 3		24,433		77,226
Year 4		11,226		21,864
Year 5		11,226		11,226
Over 5 years		1,755		12,981
Total	\$	279,189	\$	376,221

- (3) As of December 31, 2022 and December 31, 2021, the book value of the investment properties let out stood at NT\$2,299,014 thousand and NT\$2,354,345 thousand, respectively. The rent incomes during 2022 and 2021 totaled NT\$212,998 thousand and NT\$191,080 thousand, respectively.
- (4) The fair value of investment properties is based on the transaction prices of adjacent assets, the economic environment and changes in the current land values published by the Taiwanese government. The assessment is based on market comparators and discounted cash flows. It is Level 3 fair value according

to IFRS.

- (5) As of December 31, 2022 and 2021, the land at Dahu Section of Miaoli accumulated losses of reduction were NT\$231,549 thousand and NT\$228,852 thousand respectively.
- (6) Details of the farm land lots registered in others' names due to legal restrictions:

	Dec. 31, 2022		Dec. 31, 2021	
Oiashui Section, Longtan	\$	35,100	\$	35,100
Dahu Section, Miaoli		94,241		94,241
Nankan Section, Taoyuan		17,631		17,631
Total	\$	146,972	\$	146,972

For the security measures of the aforementioned pieces of farm land, the Company has already periodically checked relevant land transcripts and dispatched its personnel to conduct investigation at any time in order to keep abreast of the use of the land. Part of the land has been pledged to the Company. Please see note 31 (2) D for the status of transactions with related parties.

(7) The situation of already providing to serve as loan guarantees from financial industries in detail is shown in Note 32.

#### 17. Short-term borrowings

	Dec. 31, 2022		Dec. 31, 2021	
Bank unsecured borrowings	\$	740,000	\$	415,000
Bank guaranteed loan		500,000		
Total	\$	1,240,000	\$	415,000
Interest rate range %	1.48~2.19		0.52~0.99	
18. Short-term notes and bills payable				
	Dec. 31, 2022		Dec. 31, 2021	
Commercial paper payable	\$	40,000	\$	160,000
Less: Unamortized discount		(106)		(116)
Net amount	\$	39,894	\$	159,884
Interest rate range%	1.5~2.39		0.5~0.79	

The situation of pledge & guarantee in detail is shown in Note 32.

#### 19. Employee pensions

#### (1) Defined contribution plans

The employee retirement plan established by the Company in accordance with "Labor Pension Act" belongs to a defined contribution plans. Concerning the above, the Company would contribute 6% of the monthly salaries of employees to the exclusive individual accounts of Labor Insurance Bureau. In accordance with the above related regulations, the pension costs recognized as expenses in the parent company only comprehensive income statement in 2022 and January 1 to December 31, 2021 are respectively NT\$6,112 thousand and NT\$6,135 thousand.

#### (2) Defined benefit plans

A. The employee retirement plan established by the Company in accordance with "Labor Standard Act" is a defined benefit plans. In accordance with the regulations of the said plan, the employee pensions are calculated by service years and the average wage of six months prior to retirement. For the above, the Company would contribute 2% of the total employee salaries as employee pension fund, to the Supervisory Committee of Workers' Pension Preparation Fund to be deposited into an exclusive account of Bank of Taiwan. Before the end of year, if it is estimated the balance in the exclusive account is insufficient to pay the estimated labors conforming to retirement conditions in the following year, the Company would contribute the differential amount at once before the end of March in the following year.

The retired pension cost amount in parent company only comprehensive income statement listed to expense related to defined benefit plan is as follows:

	2022		2021		
Service cost	\$	_	\$	_	
Net interest cost (income)		19		10	

2022

2021

List to (profit) loss	\$ 19	\$ 10
Re-measurements		
Plan assets returns (excl. amount that covered in net interest income)	218	39
Actuarial profit (loss)-Change of the demographic assumption	(3)	(31)
Actuarial profit (loss)-Change of the financial assumption	358	223
Actuarial profit (loss)- Adjustment with experience	(513)	(83)
Listed to other comprehensive income	\$ 60	\$ 148

The details of the various costs and expenses recognized in profit or loss are as follows:

	2022		2021	
Operating costs	\$	19	\$	10
Operating expenses		_		_
Total	\$	19	\$	10

The amount listed in the parent company only balance sheet for the obligation occurring from the defined benefit plan is as follows

	Dec. 31, 2022		Dec. 31, 2021	
Defined benefit obligation present value	\$	5,387	\$	5,632
Plan asset fair value		(2,812)		(2,858)
Net defined benefit liability (assets)	\$	2,575	\$	2,774

The changed of defined benefit obligation present value of this Company is as follows:

	2022		2021	
Beginning defined benefit obligation	\$ 5,632	\$	5,866	
Service cost current period	_		_	
Interest expense	39		21	
Benefits paid from plan assets	(442)		(146)	

#### Re-measurements

Actuarial (profit) loss- Change of the demographic assumption	3	31
Actuarial (profit) loss- Change of the financial assumption	(358)	(223)
Actuarial (profit) loss- Adjustment with experience	513	83
Ending defined benefit obligation	\$ 5,387	\$ 5,632

The changed of plan asset fair value of this Company is as follows:

	2022		2021	
Beginning plan asset fair value	\$	2,858	\$	2,796
Interest income		19		10
Re-measurements				
Plan assets returns (excl. amount that covered in net interest income)		218		39
Contribution by employer		159		159
Benefits paid from plan assets		(442)		(146)
Redemption or curtailments payment		_		_
Ending plan asset fair value	\$	2,812	\$	2,858

The assets of defined benefits held by our company are deposited in financial institutions and invested in equity securities in Taiwan and overseas within the percentages and absolute amounts stipulated by the Bank of Taiwan for the discretionary investment of the funds for specific years. The operation of the funds is under the oversight by the Labor Pension fund Supervisory Committee. The minimum yields on the funds p.a. shall not fall below the two-year time deposit rates offered by local banks. Any insufficiency shall be made up by the national treasury following the approval from competent authorities.

Classification of Fair Values for Planned Assets

	Dec	Dec. 31, 2022		Dec. 31, 2021	
Cash and cash equivalents	\$	2,812	\$	2,858	

B. The main assumptions of the Company's actuarial valuation are as follows:

Dec. 31, 2022	Dec. 31, 2021

Discount rate	1.30%	0.70%
Expected increase in future salaries	2.00%	2.00%

The Company is exposed to the following risks due to the pension system stipulated by the Labor Standards Act:

a. The impact of the book value of the retirement pensions is as follows for any delta of each 0.25 basis points between the discount rate (or the expected increase in future salaries) and management estimates in 2022 and 2021.

Effect on present value of	
defined benefit obligation	

Dec. 31, 2022	ass	ctuarial umption used 0.25%	Actuarial assumption decreased 0.25%		
Discount rate	\$	(141)	\$	146	
Expected increase in future salaries	\$	144	\$	(140)	
	Effect on present value of defined benefit obligation				
Dec. 31, 2021	ass	ctuarial umption ased 0.25%	assi	etuarial umption sed 0.25%	
Discount rate	\$	(155)	\$	161	
Expected increase in future salaries	\$	158	\$	(153)	

Since actuarial assumptions may be mutually related, the possibility of change in an only one assumption is not high. Therefore, the above sensitivity analysis may be unable to reflect the actual change situation of the current value of defined benefits. Besides, in the above sensitivity analysis, the actuary of current value of defined benefits obligations at the end of the reporting period applies projected unit credit method, measured

by the same basis of defined benefits liabilities listed in the parent company only balance sheet.

b. The Company expects to contribute the amount of NT\$140 thousand to the defined benefit plans within one year after December 31, 2022; the weighted average duration of defined benefits obligations is 10 years.

#### 20. Equity

## (1) Share capital - common stock

	Dec. 31, 2022		Dec. 31, 2021	
Authorized capital	\$	6,800,000	\$	6,800,000
Issued capital	\$	3,373,260	\$	3,423,260

The face value of the issued ordinary shares is NT\$10 per share. Each share has one vote and the right to dividends.

Treasury stocks of NT\$50,000 thousand was cancelled from January 1 to December 31, 2022.

### (2) Capital surplus

	Dec. 31, 2022		Dec. 31, 2021	
Premium on capital	\$	716	\$	727
Conversion premium of corporate bonds		444,133		450,718
Gains of disposal of assets		1,238		1,238
Equity net value change of associates by equity method		3,658		3,658
Total	\$	449,745	\$	456,341

In accordance with regulations in laws, the capital surplus shall not be used except for covering company losses, but concerning the overage obtained from issued stock over par value (including issuance of common stock above par value, the premium on capital stock of stock issued for merge, corporate bond conversion premium and treasury stocks transaction, etc.) and capital surplus generated from income of receiving gifts. In the absence of accumulated losses, the Company may issue cash dividends or bonus shares to existing shareholders

on a pro rata basis. Per the requirements of the Securities and Exchange Act, the appropriation of capital surplus to share capital is limited to 10% of the paid-in capital.

#### (3) Retained earnings

- A. In accordance with the Company's Articles of Incorporation, any earnings during the year should be used to pay all the due taxes and make up the prior losses before distributions as follows:
  - a. Provide 10% legal reserve, but it is not applicable to the case where the legal reserve already attains the total capital amount.
  - b. If necessary, in accordance with regulations of laws, allowance or reversal of special reserve shall be provided.
  - c. The earnings during the year available for distributions, along with the undistributed earnings from previous years, shall be distributed according to the proposal from the board. The distribution to shareholders shall be no less than 5% of the distributable accumulated earnings and shall be approved by the shareholders' meetings.

The enterprise life cycle of the Company belongs to "maturity period". However, in order to pursue business sustainable development, respond to the future market demands and consider the future capital expenditure budget of the Company as well as maintenance stable dividend allocation, in which cash dividend shall be no lower than 10% of the total amount of shareholders' dividend. But in case of fund requirements concerning any major investment plan, major operation change matters and productivity expansion or other major capital expenditures, etc., the board may propose it to be changed to distribution in stock dividend form in whole, and actions may be taken after a report to and consent from the shareholders' meeting.

According to the Articles of Incorporation revised by the shareholders' meeting on June 8, 2022, the Board of Directors is authorized to pass a resolution for the Company to distribute all or part of dividends or statutory surplus reserves and capital reserves in cash with the attendance of two thirds of the directors and the consent of more than half of the directors in attendance, which shall be reported to the shareholders' meeting.

#### B. Legal reserve

Per the regulations set forth by the Company Act, the Company shall appropriate 10% of after-tax earnings as the legal reserve, until the amount of legal reserve is equivalent to that of paid-in capital, or use the earnings to reverse prior losses. In the absence of losses, the portion of reserves exceeding 25% of the paid-in capital can be used to issue cash dividends or bonus shares.

## C. Special reserve

	Dec. 31, 2022		De	c. 31, 2021
The number of appropriation arising from the first adoption of IFRSs	\$	296,475	\$	297,955
Decrease in other equity items		_		_
Total	\$	296,475	\$	297,955

Official Letter "Securities Issue" No. 1010012865 and No. 1010047490 released by the Financial Supervisory Commission and the IFRS standards provide answers to the questions regarding the appropriation, utilization and reversal of special reserve. If there is any reversal of the reduction of shareholders' equity, the reserved portion may be used for earnings distributions.

D. The Company's earnings distributions for 2021 and 2020 were approved by the annual general meetings on March 18, 2022 and August 5, 2021, respectively, as proposed by the board.

---

	2021				2020	0	1	
		Amount	Dividend per share (TWD)		Amount		vidend share WD)	
Legal reserve	\$	78,839		\$	86,173			
Cash dividend		410,791	1.2		513,489	\$	1.5	
Total	\$	489,630	_	\$	599,662	_		
			=			=		

E. The status for the board of the Company proposed to approve the 2022 earnings allocation proposal on March 15, 2023 is as follows:

		2022				
	Amount			Dividend per share (TWD)		
Legal reserve	\$	67,015				
Cash dividend		404,791	\$	1.2		
Total	\$	471,806	_			

The Company's earnings distribution for 2022 is still pending for the approval from the annual general meeting in 2023.

# (4) Other equity interest

	diff tra forei	Exchange ferences on nslation of ign financial tatements	(l fin me value	realized gains osses) from lancial assets asured at fair through other mprehensive income	Total
Balance on Jan. 1, 2022	\$	(36,371)	\$	581,205	\$ 544,834
Exchange differences on translation of foreign financial statements		35,334		_	35,334
Unrealized gains (losses) from financial assets measured at fair value through other comprehensive income		_		(276,948)	(276,948)
Share of loss (profit) of associates accounted for using equity method		_		(28,752)	(28,752)
Disposal of financial assets at fair value through other comprehensive income - equity instrument		_		(6,158)	(6,158)
Balance on Dec. 31, 2022	\$	(1,037)	\$	269,347	\$ 268,310
	diff tra forei	Exchange ferences on nslation of ign financial tatements	Unrealized gains (losses) from financial assets measured at fair value through other comprehensive income		Total
Balance on Jan. 1, 2021	\$	(26,658)	\$	84,011	\$ 57,353
Exchange differences on translation of foreign financial statements		(9,713)		_	(9,713)
Unrealized gains (losses) from financial assets measured at fair value through other		_		311,821	311,821

comprehensive income			
Share of loss (profit) of associates accounted for using equity method	_	188,874	188,874
Disposal of financial assets at fair value through other comprehensive income - equity instrument	_	(3,501)	(3,501)
Balance on Dec. 31, 2021	\$ (36,371)	\$ 581,205	\$ 544,834

## (5) Treasury stocks

	Number of shares (thousand shares)	Amount		
Balance on Jan. 1, 2022	_	\$	_	
Acquired in this period	5,000		105,816	
Cancellation in this period	(5,000)		(105,816)	
Balance of Dec. 31, 2022	_		_	

- A. The Company in accordance with the regulations of Article 28-2 of Securities Exchange Act, in order to maintain company credit and shareholders' equity, purchased back treasury stocks through resolutions of the board.
- B. The quantity percentage of a company in purchase back outstanding shares in accordance with the regulations of Securities Exchange Act shall not exceed 10% of the total number of shares issued by a company, and the total amount of purchase shares shall not exceed the retained earnings adding the premium of issued shares and the amount of realized capital surplus.
- C. The treasury stocks held by The Company in accordance with the regulations of Securities Exchange Act shall not be pledged, nor shall it enjoy such rights as dividend allocation and voting right, etc.

## 21. Operating revenue

2022		2021	
\$	986,339	\$	912,233
	668,816		1,637,012
	281,575		245,699
\$	1,936,730	\$	2,794,944
		\$ 986,339 668,816 281,575	\$ 986,339 \$ 668,816 281,575

The amount of revenue recognized at the beginning from the contractual liabilities for the period from January 1 to December 31, 2022 and 2021 are respectively

NT\$50,221 thousand and NT\$197,159 thousand.

# 22. Operating costs

	2022	2021
Cost of sales	\$ 768,184	\$ 726,945
Cost of construction sales	438,332	1,078,791
Cost of rental and logistics	104,849	105,484
Total	\$ 1,311,365	\$ 1,911,220
23. Other income		
	2022	2021
Dividend income	\$ 253,963	\$ 166,921
Other	5,603	 12,301
Total	\$ 259,566	\$ 179,222
24. Other gains and losses		
	2022	2021
Loss (gain) on disposal of property, plant and equipment	\$ 57	\$ 4
Foreign currency exchange gain (loss)	154,578	(37,825)
Net (gain) loss on financial assets and liabilities at fair value through profit or loss	(1,990)	4,046
Miscellaneous expense	(778)	(587)
Impairment loss	(2,697)	(1,215)
Total	\$ 149,170	\$ (35,577)
25. <u>Finance costs</u>		
	2022	2021
Interest of bank loan	\$ 8,406	\$ 3,595
Interest of lease liabilities	383	 426
Total	\$ 8,789	\$ 4,021

# 26. Extra information on the items with the expense characteristics

The employee benefits, depreciation, depletion and amortization expenses incurred

in this period are summarized below:

		2022			2021		
	Operating costs	Operating expense	Total	Operating costs	Operating expense	Total	
Salary expense	\$ 96,250	\$ 50,802	\$ 147,052	\$ 93,760	\$ 48,371	\$ 142,131	
Labor and health insurance expenses	7,196	4,630	11,826	7,115	4,701	11,816	
Pension expense	4,086	2,046	6,132	4,079	2,066	6,145	
Board compensation	_	26,308	26,308	_	25,919	25,919	
Other Personnel expense	2,112	1,075	3,187	2,732	1,439	4,171	
Personnel expense	\$ 109,644	\$ 84,861	\$ 194,505	\$ 107,686	\$ 82,496	\$ 190,182	
Depreciation expense	\$ 87,780	\$ 15,876	\$ 103,656	\$ 91,991	\$ 15,764	\$ 107,755	

2021

2022

As of December 31, 2022 and 2021, the Company had 195 and 200 employees, respectively. There were 7 non-employee directors and 7 non-employee directors, respectively.

The Company's average employee benefit expense and the Company's average salary expense for the year ended December 31, 2022 and 2021 were NT\$895 thousand, NT\$782 thousand, NT\$851 thousand, NT\$736 thousand, respectively.

The Company's average salary expense adjustment for the year ended December 31, 2022 increased by 6.3%.

The Company did not have a supervisor in 2022 and 2021; hence, no remuneration to supervisors had accrued.

The Company's salary compensation policy is as follows:

- (1) Employee Salary: Employee salary mainly includes basic salary (including basic salary and meal allowance), performance bonus, annual salary adjustment for individual performance and year-end bonus. The salary is approved with reference to the market rate of the industry, job category, academic experience, professional knowledge and skills, and professional years of experience, and is better than the average market rate of the industry.
- (2) The compensation policy of the manager is based on the usual industry standard,

and takes into account the reasonableness of the relationship with personal performance, the company's operating performance and future risks. The proposal made by the Salary and Compensation Committee will be implemented after the board of directors has approved it.

- (3) Personal performance bonus: The bonus is paid according to the company's operational performance and employees' personal performance.
- (4) Annual salary adjustment: The Company conducts annual salary adjustment with reference to the overall economic environment, operating profit, employee performance assessment results, and long-term development of the employees, taking into account the salary level of the industry and the overall salary adjustment status of the industry.

Correlation between operating performance and employee compensation:

The Company shall set aside no less than 1% of the Company's annual profit as employee compensation, which shall be distributed in shares or cash as determined by the Board of Directors, and shall be paid to employees of subordinate companies under the conditions set by the Board of Directors; the Company shall set aside no more than 2% of the Company's annual profit as director compensation as determined by the Board of Directors. The remuneration to employees and remuneration to directors shall be reported to the shareholders' meeting. If the Company has an accumulated deficit, the Company shall reserve the amount to cover the deficit in advance, and then allocate the remuneration to employees and directors in accordance with the aforementioned ratio.

The remuneration of directors and other key management personnel is determined by reference to the industry standard, taking into account the reasonableness of the relationship with individual performance, the Company's operating performance and future risks. The proposal made by the Salary and Compensation Committee will be implemented after the board of directors has approved it.

The compensations to employees and the remunerations to directors determined by the board on March 15, 2023 for the year 2022 and on March 18, 2022 for the year 2021 are as follows:

			2022	2	2021			
	_	A	mount	Estimated proportion	Amount		Estimated proportion	
Compensations employees	to	\$	8,456	1%	\$	8,402	1%	
Remunerations to dir	rectors		8,456	1%		8,402	1%	

The Company shall allocate from annual profits no less than 1% for compensations to employees and no more than 2% for remunerations to directors. However, annual profits should be prioritized for the reversal of cumulated losses if any.

The abovementioned compensations to employees may be paid with cash or shares. The employees include the employees of subsidiaries which meet the criteria set by the board. However, the remunerations to directors shall be paid in cash only.

Any changes to the published parent company only financial statements shall be treated as changes to accounting estimates and adjusted during the following year. There was no difference between the distributed amount of compensations to employees and remunerations to directors for 2021 and 2020, the recognized amount on the parent company only financial statements for 2021 and 2020.

Please refer to the details published on TSE Market Observation Post System for the information regarding the decisions by the board and annual general meetings on compensations to employees and remunerations to directors.

#### 27. Income tax

#### (1) Income tax recognized in profit & loss

The income tax expense listed as profit & loss is composed of as follows:

	2022		 2021	
Income tax current period:				
Occurred in current year	\$	(68,183)	\$ (2,837)	
Additionally imposed undistributed earnings		(14,938)	(15,241)	
Paid for land value increment tax		(9,925)	(25,323)	

		(93,046)		(43,401)
Deferred income tax:				
Occurred in current year		(23,947)		(1,954)
Income tax expense listed as profit & loss	\$	(116,993)	\$	(45,355)
The accounting benefit and income ta	ıx exp	ense of current	period	are adjusted as
follows:				
		2022		2021
Income tax calculated according to the regulated tax rate of before-tax net income	\$	165,735	\$	164,662
The effect of tax in reconciliation items of income tax:				
When determining taxable income, adjustments should be made to increase (decrease)		(14,573)		(20,468)
Exemption of domestic securities transaction income		_		700
Tax-exempt income		(87,518)		(143,317)
Other		4,539		1,260
Income tax expense (gain) current period	\$	68,183	\$	2,837
(2) Income tax expense recognized in other	her co	mprehensive in	come	
		2022		2021
Remeasurement of defined benefit plans	\$	(12)	\$	(30)
Unrealized loss on valuation of investments in equity instruments measured at fair value through other comprehensive income		9,899		1,893
Exchange differences on translation of foreign financial statements		(8,834)		2,428

Unrealized loss on valuation of investments in debt instruments measured at fair value through other comprehensive income	197	(251)
Income tax related to other comprehensive income	\$ 1,250	\$ 4,040

# (3) Deferred tax assets and liabilities

The analysis on deferred income tax assets and liabilities in balance sheet is as follows:

ionows.	2022							
	2022							
		Balance, ginning of year		ognized in ofit (loss)	comp	ognized in other orehensive ncome		Balance, ad of year
Net defined benefit liability	\$	554	\$	(27)	\$	(12)	\$	515
Unrealized loss on valuation of investments in equity instruments measured at fair value through other comprehensive income		1,489		_		9,899		11,388
Exchange differences on translation of foreign financial statements		9,093		_		(8,834)		259
Unrealized loss on valuation of investments in debt instruments measured at fair value through other comprehensive income		_		_		146		146
Unrealized exchange loss		208		4,649		_		4,857
Other		34,978		(19,274)		_		15,704
Tax loss carry forwards		6,593		(6,593)		_		_
Investment credits		676		(676)				_
Deferred income tax assets	\$	53,591	\$	(21,921)	\$	1,199	\$	32,869
Net defined benefit asset		(1,389)		1,389		_		_
Unrealized loss on valuation of investments in debt instruments measured at fair value through other comprehensive income		(51)		_		51		_
Unrealized exchange gain		(278)		(221)		_		(499)
Other		(363)		(3,194)		_		(3,557)
Land value increment tax		(166,357)		_				(166,357)
Deferred income tax (liabilities)	\$	(168,438)	\$	(2,026)	\$	51	\$	(170,413)
				20	21			
		Balance, ginning of year		ognized in ofit (loss)	comp	ognized in other orehensive ncome		Balance, ad of year
Net defined benefit liability	\$	584	\$	_	\$	(30)	\$	554
Unrealized loss on valuation of investments in equity instruments measured at fair value through other comprehensive income		_		_		1,489		1,489
Exchange differences on translation of foreign financial statements		6,665		_		2,428		9,093
Unrealized loss on valuation of investments in debt instruments measured at fair value through		200		_		(200)		_

other comprehensive income				
Unrealized exchange loss	1,821	(1,613)	_	208
Other	30,145	4,833	_	34,978
Tax loss carry forwards	15,966	(9,373)	_	6,593
Investment credits	994	(318)		 676
Deferred income tax assets	\$ 56,375	\$ (6,471)	\$ 3,687	\$ 53,591
Net defined benefit asset	(1,359)	(30)		(1,389)
Unrealized loss on valuation of investments in equity instruments measured at fair value through profit or loss	(404)	_	404	_
Unrealized loss on valuation of investments in debt instruments measured at fair value through other comprehensive income	_	_	(51)	(51)
Unrealized exchange gain	_	(278)	_	(278)
Other	(5,188)	4,825	_	(363)
Land value increment tax	(166,357)	_		 (166,357)
Deferred income tax (liabilities)	\$ (173,308)	\$ 4,517	\$ 353	\$ (168,438)

(4) The Company's income tax settlement application case approved by the competent authority is approved to 2020.

# 28. <u>EPS</u>

# (1) Basic earnings per share

	 2022		2021
Net income for the period attributable to owners of the Corporation	\$ 711,684	\$	777,956
Weighted average number of ordinary shares (in thousand shares)	340,126		342,326
Basic EPS (NT dollars)	\$ 2.09	\$	2.27
(2) Diluted earnings per share			
	2022		2021
Net income for the period attributable to owners of the Corporation	\$ 711,684	\$	777,956
Weighted average number of ordinary shares (in thousand shares)	 340,126		342,326

Potentially ordinary stock- Employee bonus (in thousand shares)	485	459
Number of shares of diluted EPS (in thousand shares)	340,611	342,785
Diluted EPS (NT dollars)	\$ 2.09	\$ 2.27

If the Company can choose to distribute stocks or cash as the bonus for the employees, when calculating the earnings per share, the distribution of shares to the employees should be taken into consideration. In addition, the potential common shares which will dilute the earnings should be added into the weighted average number to calculate the diluted earnings per share. The distributed number of shares is estimated by the closing price of the common shares at the end of the reporting period (the effect of exclude right and exclude dividends is considered). The dilutive effect of the potential shares distributed to the employees will be taken into consideration when calculating the diluted EPS before the resolution concerning the number of shares to be delivered as bonus for employees is made in the shareholder meeting the following year.

#### 29. Capital Management

The enterprise life cycle of the Company belongs to "maturity period". However, in order to pursue business sustainable development, respond to the future market demands and consider the future capital expenditure budget of the Company as well as maintenance stable dividend allocation, on the whole, the Company applies a prudent risk management policy.

### 30. Financial instruments

#### (1) The types of financial instruments

	Dec. 31, 2022		Dec. 31, 2021	
Financial assets	·			_
Financial assets at fair value	•	16,963	\$	18,953
through profit or loss	Φ	10,903	φ	10,933
Financial assets at fair value				
through other comprehensive		3,586,774		3,564,424
income				
Amortized cost				
Cash and cash equivalents		1,775,404		1,987,541

Trade receivables Other financial assets Refundable deposits	194,400 20,000 40,376	228,683 47,620 39,626
Total	\$ 5,633,917	\$ 5,886,847
Financial liabilities		
Amortized cost		
Short-term loans	\$ 1,240,000	\$ 415,000
Short-term bills payable	39,894	159,884
Trade payables	262,387	261,249
Guarantee deposits received	48,533	44,523
Total	\$ 1,590,814	\$ 880,656

### (2) Fair values of financial instruments

#### A. Financial instruments not measured with the fair value

The financial assets and financial liabilities not measured by fair values of this company include cash and equivalent cash, accounts receivable, other financial assets, short-term loan, short-term bonds payable and accounts payable. The maturity dates of this kind of financial products are rather short that their book values should belong to a reasonable foundation of estimating fair values. The above financial products shall not include refundable deposits and deposit received either, because their repayment dates are uncertain; therefore, their fair values are evaluated by the book values in balance sheets.

#### B. Fair value measurement of recognitions in balance sheet

The following table provides related analysis of financial instruments measured by fair values after original recognition, and the observable levels of fair values are divided into the first to the third level.

- a. The first-level fair value measurement refers to an open offer of the same asset or liability from an active market (without being adjusted).
- b. The second-level fair value measurement refers to a derived fair value of an observable input value belong to the said asset or liability either directly (i.e., price) or indirectly (i.e., to be derived from price) in addition to a first-level open offer.
- c. The third-level fair value measurement refers to a derived fair value of an input value of asset or liability not based on observable market data (non-

observable input value) as the evaluation technique.

- C. Concerning the financial instruments measured by fair values, the basic classification analysis of the Company in accordance with the nature, characteristics and risk as well as fair value level of asset and liability shall be as follows:
  - a. The financial asset and liability measured by fair value on repeatable foundation:

		Dec. 31, 2022							
		Level 1	I	Level 2	I	Level 3		Total	
Financial assets at fair value through profit or loss									
Fund	\$	16,963	\$	_	\$	_	\$	16,963	
Financial assets at fair value through other comprehensive income									
Stock of Listed (OTC) companies	\$ .	3,505,489	\$	_	\$	_	\$	3,505,489	
Stock of emerging companies		_		_		_		_	
Stock not classified to listed (OTC) and emerging companies		-		_		67,342		67,342	
Financial bond		13,943		_		_		13,943	
Total	\$ 3	3,519,432	\$	_	\$	67,342	\$	3,586,774	
				Dec. 3	1, 202	21			
	]	Level 1	Ι	Level 2	Ι	Level 3		Total	
Financial assets at fair value through profit or loss									
Fund	\$	18,953	\$	_	\$	_	\$	18,953	
Financial assets at fair value through other comprehensive income									

Stock of Listed (OTC) companies	\$ 3,426,807	\$ _	\$ _	\$ 3,426,807
Stock of emerging companies	_	14,893	_	14,893
Stock not classified to listed (OTC) and emerging companies	_	_	109,212	109,212
Financial bond	13,512	 _	_	13,512
Total	\$ 3,440,319	\$ 14,893	\$ 109,212	\$ 3,564,424

- b. The financial asset and liability measured by fair value on non-repeatable foundation: none
- D. The first-level fair value measurement item applies a market offer as the fair value input value, with breakdown as follows:

Item	Market quoted				
Stock of Listed (OTC) companies	Close price				
Fund and Financial bond	The net assets				

- E. The second-level fair value measurement item applies the observable input values of recent transaction price and offer data of GreTai Securities Market, to serve as the foundation of evaluating fair values.
- F. The emerging stocks of Brightek Optoelectronics Co., Ltd., measured at Level 2 fair value, became TWSE-listed in January 2022, and were reclassified as a financial asset measured at Level 1 fair value.
- G. Adjustment of financial assets with the third-level fair value measurement:

	2022		2021
Beginning balance	\$ 109,212	\$	92,112
Purchases	_		_
Capital return due to disinvestment	(2,000)		(9,000)
Listed to other comprehensive income of this year	(5,782)		26,100
Disposal for the current period	(34,088)		_
Ending balance	\$ 67,342	\$	109,212

H. Level 3 fair value measurement is based on net asset values. The Company takes great caution in the selection of valuation models and valuation parameters for the key, non-observable values. Therefore, the measurement of fair values should be reasonable. The use of different valuation models or valuation parameters may result in different numbers. For example, If the evaluation parameter's share price net multiplier increases, the market liquidity discount decreases, and the weighted average capital cost discount rate decreases, the fair value of the investment will be increased.

## (3) Objective of financial risk management

The financial risk management of the Company is to manage currency exchange rate risk, interest rate risk, credit risk and liquidity risk related to operation activities. In order to reduce related financial risks, the Company has devoted to identification, evaluation and avoiding uncertainty of market, to reduce any potential unfavorable impact of market changes on the corporate financial performance.

The important financial activities of the Company are specified by the board and in accordance with related specifications and double checked through an internal control system. During the execution period of financial planning, the Company shall scrupulously observe the related financial operation procedures concerning comprehensive financial risk management and division of authority and responsibility.

#### (4) Market risk

The Company mainly exposes to such market risks as changes in foreign currency exchange rate and changes in interest rate, etc.

#### A. Foreign currency exchange rate risk

The foreign currency exchange rate risk of the Company mainly comes from Cash and cash equivalents, accounts receivable, other payables priced by foreign currency exchange, Financial assets at fair value through profit or loss as fund, Financial assets at fair value through other comprehensive income as

overseas company stock and financial bond, and foreign currency time deposit with maturity period above three months.

The information concerning foreign currency financial assets and liabilities under material impacts of foreign currency exchange rate fluctuation shall be as follows:

D 01 0001

		Dec. 31, 2022			Dec. 31, 2021	
	foreign currency	Exchange rate	Amount	foreign currency	Exchange rate	Amount
Financial assets						
Monetary items						
USD	45,298	30.65	1,388,394	38,545	27.62	1,064,615
HKD	16	3.911	63	14,338	3.521	50,485
JPY	235,628	0.2305	54,312	423,910	0.2385	101,103
RMB	1,452	4.384	6,365	51,408	4.32	222,083
Non-monetary items						
USD	328	30.65	10,052	2,685	27.62	74,169
Financial liabilities						
Monetary items						
USD	138	30.75	4,236	123	27.72	3,410
HKD	2	3.971	8	1	3.581	4
JPY	39	0.2346	9	147	0.2426	36
RMB	2	4.434	7	32	4.37	142

21 2022

The sensitivity analysis concerning foreign currency exchange rate risk is calculated mainly for the monetary items of foreign currency at the end of the financial reporting period. When the appreciation/ depreciation of NT Dollar vs. foreign currency reaches 1%, the pre-tax profit and loss of the Company from January 1 to December 31, 2022 and 2021 would separately increase/decrease by NT\$14,449 thousand and NT\$14,347 thousand, respectively.

Due to a large variety and volumes of foreign currency transactions, the Company discloses the exchange gains/losses for the summary of monetary items. The recognized foreign currency gain/loss (realized and unrealized) was NT\$154,577 thousand for 2022 and NT\$37,825 thousand for 2021.

#### B. Interest rate risk

The interest rate risk refers to the risk in fair values of non-derivative financial instruments cause by changes of market interest rate. The interest rate risk of

the Company mainly comes from short-term loans and short-term bonds payable.

Concerning the sensitivity analysis of interest rate risk, it is calculated on basis of the fixed interest rate loan at the end of the financial reporting period, and it is assumed to be held for one year. In case the interest rate rises/drops 1%, the pre-tax profit and loss of the Company from January 1 to December 31, 2022 and 2021 would separately increase/ decrease by NT\$12,799 thousand and NT\$5,749 thousand, respectively.

### C. Other price risks

The price risk of equity instruments of the Company mainly comes from the investment classified as Financial assets at fair value through other comprehensive income; and all major equity instrument investments may only be conducted after the approval of the board of the Company.

Concerning the sensitivity analysis of equity instrument price risks, it is calculated on basis of the changes in fair values at the end of the financial reporting period. In case the price equity instruments rises/drops 1%, the profit and loss of the Company from January 1 to December 31, 2022 and 2021 would separately increase/decrease by NT\$35,728 thousand and NT\$35,509 thousand, respectively.

#### (5) Credit risk management

The credit risk management refers to the opposing party of trade violates contract obligations and causes risks of financial loss to the Company. The credit risk of the Company comes mainly from the accounts receivable generated from operation activities, and bank deposits generated from investment activities and other financial instruments. Operation related credit risks and financial credit risks are under separate management.

#### A. Operation related credit risks

In order to maintain the quality of accounts receivable, the Company already

establishes the procedures of operation related credit risks. The risk evaluation of an individual customer considers such numerous factors with potential impacts on customer payment abilities as the financial status of the said customer, internal credit ratings of the Company, historical trade record and current economic status, etc. The Company would also in due time uses certain credit enhancement tools, such as sales revenue received in advance and credit insurance, etc., to reduce credit risks of specific customers.

Up to December 31, 2022 and December 31, 2021, the accounts receivable balances of the top 10 major customers account for the accounts receivable balances of the Company respectively as 54% and 61%; the risk concentration risks of the rest accounts receivable are relatively not major.

#### B. Financial credit risk

The credit risks of bank deposit and other financial instruments are measured and supervised by the Finance Department of the Company. Since the trade parties of the Company are all domestic banks with commendable credit, there is no suspicion of major contract performance; therefore, there is no major credit risk.

#### (6) Liquidity risk management

The object of liquidity risk management of the Company is to maintain cash and equivalent cash required for operation, securities with high liquidity, and sufficient bank financing quota, etc., to ensure the Company to possess sufficient financial flexibility, operation fund sufficient to cope up with the financial liabilities with agreed repayment periods.

A. The liquidity of non-derivative financial assets and liabilities

	Less than 1 year	2~	$2\sim3$ years		4∼5 years		5 years	Total
Non-derivative financial liabilities								
Short-term borrowing	\$1,240,000	\$	_	\$	_	\$	_	\$1,240,000
Short-term notesand bills payable	39,894		_		_		_	39,894
Trade payables	262,387		_		_		_	262,387

Lease liabilities	6,108		11,882		10,879		5,440		34,309	
Guarantee deposits received	19,987		26,592		1,680		274		48,533	
Total	\$1,568,376	\$	38,474	\$	12,559	\$	5,714	\$ 1,	,625,123	
				Dec	. 31, 2021					
	Less than 1 year	2~	~3 years	ears $4\sim5$ years			er 5 years		Total	
Non-derivative financial liabilities										
Short-term borrowing	\$ 415,000	\$	_	\$	_	\$	_	\$	415,000	
Short-term notesand bills payable	159,884		_		_		_		159,884	
Trade payables	261,249		_		_		_		261,249	
Lease liabilities	5,439		10,879		10,879		10,880		38,077	
Guarantee deposits received	16,760		19,469	8,020			274		44,523	
Total	\$ 858,332	\$	30,348	\$	18,899	\$	11,154	\$	918,733	
B. Loan commitm	nents									
			Ε	ec.	31, 2022		Dec.	31,	2021	
Unsecured bar	nk overdraf	t lim	it							
-Amount	used		\$		_	_	\$		_	
-Amount	unused			90,000			90,000			
			\$		90,000	)	\$	9	0,000	
				ec.	31, 2022		Dec.	31,	2021	
Unsecured bar	nk loan lim	it								
-Amount	used		\$		780,000	)	\$	57	5,000	
-Amount		2	2,165,000	)		2,37	0,000			
		\$	2,945,000			\$	2,94	5,000		
Secured bank	loan limit									
-Amount	used	\$		500,000	)	\$		_		
-Amount	unused				810,000	)		17	0,000	

	\$	1,310,000	\$	170,000
--	----	-----------	----	---------

# 31. Related party transaction

# (1) Name and relation ship with related parties

Name and relation ship with related p	arties				
Name of related parties	Relationship with the Company				
Ban Chien Development Co., Ltd.	The Company's subsidiaries				
FRG US Corp.	The Company's subsidiaries				
Formosan Construction Corp. (Taiwan)	Investee company accounted for using the equity method				
Eurogear Corporation	The president is the spouse (2nd degree of kinship) of the Company's president.				
Chen Hsi Investment CO, LTD	The president is the spouse of the general manager of the Company				
Hung He Development CO, LTD	The president is the spouse (1st degree of kinship) of the Company's president				
Ascend Gear International Inc.	The president is the spouse of the Company's president				
Fenghe International Co., Ltd.	The president is the spouse (2nd degree of kinship) of the Company's president				
Engtown Construction Corp	The president is the representative of the Company's legal person director				
FRG Charity Foundation	Its president is the same as president of the Company				
HSU, ZHEN-TSAI	President of Company				
HSU Mei-Zhi	Representative of the Company's corporate director.				
Major transaction with related parties					
A. Operating revenue -Rental					
	2022 2021				
Other -	¢ 1.105 ¢ 1.105				

		2022	2021		
Other	\$	\$ 1,185		1,185	
	Dec	. 31, 2022	Dec	31, 2021	
Guarantee deposits received	\$	274	\$	274	

The subsidiaries and related enterprise lease the office to the Company, and

the lease content is determined by the agreement between the two parties, and the rent is collected monthly.

## B. Lease agreement

Lease agreement signed by the Company with Formosan Construction Corp. (Taiwan), Eurogear Corporation, Chen Hsi Investment CO, LTD., Ltd. and Hung He Development CO, LTD in December 2018., with the lease period as of December, 2018 to December, 2028. The lease agreement is based on the Consumer Price Index (CPI) in the sixth, and it adjusts the rent according to the accumulated average CPI increase in the previous year. The Company does not have a preferential purchase right for the real property at the end of the lease term. The rent is the monthly payment.

lease liabilities	Dec	2. 31, 2022	Dec. 31, 2021		
Formosan Construction Corp. (Taiwan)	\$	6,275	\$	7,281	
Eurogear Corporation		6,017		6,982	
Chen Hsi Investment CO, LTD		12,777		14,826	
Hung He Development CO, LTD		6,536		7,585	
Total	\$	31,605	\$	36,674	
	De	c. 31, 2022	Dec	e. 31, 2021	
Refundable deposits	\$	1,167	\$	1,167	
		2022		2021	
Interest expense	\$	383	\$	426	
Depreciation expense	\$	5,483	\$	5,155	
Labor remuneration and expens	es				
	2	2022		2021	
Other	\$	6,010	\$	_	

D. As of December 31, 2022 and 2021, the farmland of investment property held

in the name of the major management of FRG amount to NT\$109,204 thousand. Its ownership certificate is under custody of the Company, and its pledge is set to the Company for security purpose.

#### E. Sale of real estate

- (a) In 2021, the Company sales the real estate and parking space of the 55 TIMELESS Project in Taipei City to Ascend Gear International Inc., which is jointly developed and constructed with Continental Development Corporation. The total contract price (including tax) is NT\$310,500 thousand. Base on the capital contribution ratio, the transaction price of the Company is NT\$62,100 thousand and the disposition benefit is NT\$12,794 thousand.
- (b) The subsidiary Da Guan Entertainment Co., Ltd., which had been dissolved and liquidated in January 2022, sold the land in Puli Township, Nantou County to Fenghe International Co., Ltd. with the total sales price of NT\$ 6,350 thousand and the gain on disposal in the amount of NT\$ 5,118 thousand.
- F. The Company commissioned Engtown Construction Corp. in 2022 to work on the new construction project in Longtan Intelligent Park Area A on the self-owned land. The total contract amount is NT\$ 770,000 thousand (tax inclusive). The project is expected to be completed within 2 years from the date of commencement of work.

#### G. Donation expense

	2022	2021			
FRG Charity Foundation	\$ 7,500	\$	10,000		
H. Donation expense					
	2022	2021			
FRG US Corp.	\$ _	\$	82,860		

In 2022, the recognized interest revenue is NT\$296 thousand and interest

receivable is NT\$0 thousand.

## (3) Reward to major management

The remuneration information to board directors and other major management members shall be as follows:

	 2022	2021		
Short-term benefits	\$ 56,724	\$	53,220	
Retirement benefit	547		503	
Total	\$ 57,271	\$	53,723	

## 32. Pledged assets

The following assets are already provided to serve for guarantee of financial industry loans, material purchase and international logistics business, with the book amounts as follows:

	De	ec. 31, 2022	Dec. 31, 2021		
Other financial assets	\$	20,000	\$	20,000	
Land under construction		1,440,362		_	
Property, plant and equipment		287,640		287,640	
Investment property - house and land		182,383		186,501	
Total	\$	1,930,385	\$	494,141	

### 33. Material contingent liabilities and unrecognized contract promise

- (1) The total price of the construction contract signed by the Company on December 31, 2022 for the new construction project was NT\$770,000 thousand, for which the payment has not been made.
- (2) The notes payable used as security issued by the Company on December 31, 2022 and December 31, 2021 due to the guarantee of the credit extension contract were both in the amount of NT\$3,205,000 thousand.
- (3) The farmland in the Luzhu district of Taoyuan purchased by the Company in the previous year (with a book value of NT\$17,631 thousand on December 31, 2022) was registered in the name of the former employee who had the status of yeoman. In order to protect the rights and interests of the Company, the Company has

completed the enforcement procedures of provisional injunction or provisional attachment on the land under the said employee's name, for both of which the foreclosure registration has also been completed. A lawsuit was also filed with the Taoyuan District Court, requesting the return of the land with nominee registration. In July 2022, the Taoyuan District Court ruled against the Company. The Company has filed an appeal in August 2022, which is currently on trial in court.

- 34. Important disaster loss: None
- 35. Important subsequent events

FRG US Corp., a subsidiary of the Company, increased its investment in Trimosa Holdings LLC in the amount of USD\$12.55 million in February 2023.

# 36. Additional disclosed items

- (1) Information regarding the material transaction items
  - A. The status of lending capital to others:

# The status of lending capital to others

No. (Note 1)	Financing company	Counterparty	Financial statement account	Related party	Maximum balance for the Period	Ending balance (Note 2)	Amount actually drawn	Interest rate	Nature for financing	Transaction amounts	Reason for financing	Allowance for bad debt	Colla	nteral Value	Financing limits for each borrowing company (Note 3)	total
	The Company	FRG US Corp.	Other receivables	Yes	\$ 96,480 (US\$ 3,000)	\$ - (US\$ -)	\$ - (US\$ -)	0.35%	Short-term financing	1	Replenish working capital (Purchase of real estate)	-	_	_	\$4,745,034	\$4,745,034

Note 1: The explanation for the number column is as follows:

- (1) Put "0" for the company.
- (2) Put the serial No. starting from 1 for the investees by company category.
- Note 2: The ending balance was approved by the Board of Directors.
- Note 3: According to the Operation procedures of lending capital to others, the Company's lending capital total amount should be no more than 40% of this Company's net value, and its lending capital amount to an individual enterprise should be no more than 40% of the Company's net value.

Note 4: US\$1=NT\$30.65

# B. The status of endorsement and guarantee for others:

No.	Company name of the endorsement / guarantee provider	Company	ment/	Endorsement/ guarantee quota for a individual enterprise (note 3)	Max. balance of the endorsement/ guarantee this period	Ending balance of the endorsement/ guarantee	Actual drawing amount	The endorsement / guarantee amount guaranteed by properties	Percentage of accumulated endorsement / guarantee amount in net value of the latest financial statements	of the endorsement / guarantee (note 3)	Endorsement / guarantee from parent company to subsidiary	/ guarantee	Endorsement / guarantee
0	l'The	950 Property LLC	Note 2	\$ 1,779,388	\$ 427,490 (USD 13,251.4)	\$ 407,481 (USD 13,251.4)	\$ 384,217 (USD 12,494.9)	-	3.44%	\$ 3,558,776	_	_	-
0	The Company	950 Property LLC and 950 Retail Property LLC	Note 2	1,779,388	358,657 (USD 11,117.7)	341,869 (USD 11,117.7)	331,999 (USD 10,796.7)	-	2.88%	3,558,776	-	-	_

Note 1: The explanation for the number column is as follows:

- (1) Put "0" for the company.
- (2) Put the serial No. starting from 1 for the investees by company category.
- Note 2: The relationships between endorsement/ guarantee provider and recipient: A company that is endorsed by each of the contributing shareholders in accordance with their shareholding ratio because of the joint investment relationship.
- Note 3: According to the Operating procedures of endorsement and guarantee for others, the Company's endorsement/ guarantee total amount should be no more than 30% of this company's net value, and its endorsement/ guarantee amount to an individual enterprise should be no more than 15% of the Company's net value.

Note 4: US\$1=NT\$30.75

# C. The status of securities held at the end of the period

					The end of the	period		
Name of this Company	Type and name of securities	Relation with securities issuer	Item listed on book	Share / unit numbers	Book value	Ratio of share holding %	Fair value	Remarks
	Fund							
FRG	Allianz Global Investors Preferred Securities and Income Fund		Financial assets at fair value through profit or loss - current	997,009	\$ 8,654		\$ 8,654	
	NN(L) US Credit X Cap USD		"	202	8,309		8,309	
	Stock							
	Taiwan Cement Corporation		Financial assets at fair value through other comprehensive income - current	1,363,911	45,896		45,896	
	Formosa Plastics Corporation		n,	583,000	50,604	(	50,604	
	Nan Ya Plastics Corporation		"	3,847,900	273,201	•	273,201	Note
	Formosa Chemicals & Fibre Corporation		"	4,599,170	324,241	(	324,241	Note
	Far Eastern New Century Corporation		n,	4,101,761	130,846		130,846	
	China Steel Corporation		"	1,640,000	48,872		48,872	

Taiwan Semiconducter  Manufacturing Co., Ltd.	"	293,000	131,411		131,411	
ASUSTeK Computer Inc.	"	760,000	204,060	4	204,060	
Quanta Computer Inc.	"	2,047,000	147,998		147,998	
		3,552,000	316,128		316,128	
Huaku Development Co., Ltd.	n	5,60 <b>2</b> ,000	510,120		210,120	
E. SUN Financial Holding Co., Ltd.	n	138,821	3,339		3,339	
Shin Kong Financial Holding Co., Ltd.	"	2,000,000	17,540		17,540	
Shin Kong Financial Holding Co.,	"	666,000	23,909		23,909	
LtdPreferred Shares B	"					

Note: The situation of being provided to financial loan business trust in detail is shown as in Note 8.

		1		The end of the period				
Name of this Company	Type and name of securities	Relation with securities issuer	Item listed on book	Share / unit numbers	Book value	Ratio of share holding %	Fair value	Remarks
FRG	SinoPac Financial Holdings Company Limited		Financial assets at fair value through other comprehensive income - current	36,329,397	\$ 608,517		\$ 608,517	
	Far Eastern Group		n,	5,656,447	121,614	(	121,614	Note

WPG Holdings	"	1,916,600	92,188	92,188	
Continental Holdings Corp. (CHC)	"	4,669,000	130,732	130,732	Note
Continental Holdings Corp. (CHC)	"	78,000	13,884	13,884	
Jinan Acetate Chemical Co., Ltd.	"				
Far Eas Tone Telecommunications Co., Ltd.	"	2,210,000	145,639	145,639	Note
Pegatron Corporation	n	1,894,000	120,269	120,269	
Brightek Optoelectronic Co., Ltd.	"	267,241	7,082	7,082	
		3,552,000	201,754	201,754	
Farglory Land Development Co., Ltd.	"				
Chong Hong Construction Co., Ltd.	"	2,593,000	191,104	191,104	
Grand Fortune Securities Co., Ltd.	n,	1,023,951	10,291	10,291	

		1,678,000	134,743		134,743	Note
Formosa Petrochemical Corp.	"					
Shine More Technology Materials Corporation., Ltd.	n	579,125	3,475		3,475	
Phison Electronics Co.	n,	14,000	4,410	•	4,410	
Citigroup Inc.	"	1,000	1,386		1,386	
Ford Motor Company	"	1,000	356		356	
Formosan Chemical Industrial Co.	Financial assets at fair value through other comprehensive income – non-current	22,516	16,652		16,652	
Formosan Glass & Chemical Industrial Co.	"	7,283	826	:	826	
Tai Yang Co., Ltd.	n,	111,395	7,444		7,444	
Eslite Corporation	n,	895,300	8,540		8,540	

Note: The situation of being provided to financial loan business trust in detail is shown as in Note 8.

				The end of the period				
Name of this Company	Type and name of securities	Relation with securities issuer	Item listed on book	Share / unit numbers	Book value	Ratio of share holding %	Fair value	Remarks

FRG	Yu Chi Venture Investment Co., Ltd.	Financial assets at fair value through other comprehensive income – non-current	1,150,000	\$ 17,480		\$ 17,480	
	Tashee Golf & Country Club - preferred stock	n	1	16,400	_	16,400	
	Corporate Bond						
	Dialine International Airport Limited	Financial assets at fair value through other comprehensive income - current	480,000	13,943	_	13,943	
	<u>Stock</u>						
Ban Chien Development Co., Ltd.	SinoPac Financial Holdings Company Limited	Financial assets at fair value through other comprehensive income - current	42,482,945	711,589	(	711,589	
	Chong Hong Construction Co., Ltd.	"	904,000	66,625	(	66,625	
	Taiwan Cement Corporation	n	791,954	26,649	(	26,649	
	Farglory Land Development Co., Ltd.	"	380,000	21,584	(	21,584	
	Yuanta Financial Holding Co., Ltd.	<i>"</i>	214,240	4,649	_	4,649	
	Wistron Corporation	"	345,000	10,143	_	10,143	
	Yuanta Taiwan Dividend Plus ETF	"	740,000	18,796	_	18,796	
	Qisda Corporation		210,000	5,912	_	5,912	
	Stock						

		Financial assets at fair value	_	414,883	414,883	
FRG US Corp.	TRIMOSA HOLDINGS LLC	through other comprehensive income - non-current				

- D. The same securities in which the accumulated amount of buying or selling reached NT\$300 million or was more than 20% of the paid-up capital: None
- E. The amount acquiring real estate which reached NT\$300 million or was over 20% of the paid-up capital

Real estate Real acquired by	P. col		Transaction amount (	Transaction	(in Status of payment	counternarty	Relationship	Information on prior transaction if the counterparty is a related party			Basis or reference	Purpose of acquisition	Other	
				amount (in thousands)				Owner	Relationship with the issuer	Date of transfer	Amount	used in setting the price	and	commitments
FRG	Land	Nov. 15, 2021	NTD		the terms	The Ambassador Hotel Co., Ltd.	None		-		\$ -	Evaluation report	Real estate development	None

- F. The amount disposing property which reached NT\$300 million or was over 20% of the paid-up capital: None
- G. The amount of purchases or sales from or to related parties which reached NT\$100 million or was over 20% of the paid-up capital: None
- H. The amount of related party receivables which reached NT\$100 million or was more than 20% of the paid-up capital: None
- I. Information regarding transactions of derivative financial products: None

#### (2) Related information to re-investment businesses

				Original inves	tment amount	Holding a	it the end of the	e period	Investee's	Investment	
Investing company	Investee	Area	Business items	End of period for current period	End for last year	Share	Ratio (%)	Book value	profit (loss) of current period	profit (loss) recognized current period	Remarks
The Company	Ban Chien Development Co., Ltd.	Taiwan	Consign a contractor to build residential and commercial building for lease and sale		\$ 560,000	56,000,000	100.00	\$ 901,586	\$ 31,696	\$ 31,696	Subsidiary
	FRG US Corp.	U.S.A.	Real estate investment, development and rental and sales of premises.	560,933	461,349	9,126,000	100.00	481,638	(19,437)	(19,437)	Subsidiary
	KINGSHALE INDUSTRIAL LIMITED	Hong Kong	Investment	34	34	9,999	99.99	_	_	_	Subsidiary
	Formosan Construction Corp. (Taiwan)	Taiwan	Consign a contractor to build commercial building and public housing for lease and sale		75,979	7,597,927	26.20	63,226	23,198	6,342	
	Fenghe Development Co., Ltd.	Taiwan	Consign a contractor to build residential and commercial building for lease and sale		59,850	3,990,000	39.90	31,741	(2,078)	(829)	
	Rueifu Development Co., Ltd.	Taiwan	International trade, investment consultancy, office building for lease and building/land brokerage.		483	48,260	48.26	8,404	(77)	(37)	

<sup>(3)</sup> Information of the investment in China: None

(4) Information on major shareholders

Shareholding  Name of major shareholder	Number of shares	Percentage of ownership
Ruifu Construction Co., Ltd.	34,070,754	10.10%
Chen Hsi Investment CO, LTD	16,872,989	5.00%
Ascend Gear International Inc.	17,487,047	5.18%

Note: A. The major shareholders information was calculated by Taiwan Depository & Clearing Corporation in accordance with the common shares (including treasury shares) and preferred shares in dematerialised form which were registered and held by the shareholders above 5% on the last operating date of each quarter. The share capital which was recorded on the financial statements might be different from the number of shares held in dematerialised form because of the different calculation basis.

B. As per information above, if the shareholder delivers the shares to the trust, shares will be disclosed based on the trustee's account. Additionally, according to the Securities and Exchange Act, internal stakeholder whom holds more than 10% of the Company's share, which includes shares held by the stakeholder and parts delivered to the trust that have decision making rights, should be declared. For information regarding internal stakeholder declaration, please refer to the Market Observation Post System website of the Taiwan Stock Exchange Corporation.

#### 37. Department information

The Company has provided the operating segments disclosure in the consolidated

financial statements.

#### STATEMENT OF CASH AND CASH EQUIVALENTS

#### DECEMBER 31, 2022

Item	Description	Amount
Cash on hand		\$ 274
Petty cash	Including RMB 20 thousand, exchange rate of \$4.384	245
Checking accounts		74,076
Savings accounts	Including USD 4,394 thousand, exchange rate of \$ 30.65 RMB 942 thousand, exchange rate of \$ 4.384 HKD 16 thousand, exchange rate of \$ 3.911 JPY225,013 thousand, exchange rate of \$ 0.2305	292,153
Cash equivalent		
Commercial paper	Expiration date $2023/01/06 \sim 2023/02/03$ Interest rates at $0.75\% \sim 0.432\%$	195,906
Time deposits with maturity	Expiration date 2023/01/09~2023/02/07 Interest rates at 0.85%~4.7%	1,212,750
Total		\$ 1,775,404

## STATEMENT OF FINANCIAL ASSETS AT FAIR VALUE THROUGH PROFIT OR LOSS - CURRENT DECEMBER 31, 2022

N. CG. W.			Par	T. 1	<b>D</b>		Accumulated	Fai		
Name of Securitie	Description	Units	value	Total price	Rates	Acquisition	impairment	Unit price	Total price	Remarks
<u>Fund</u>										
Allianz Global Investors Preferred Securities and Income Fund		997,009	_	\$ -	_	\$ 10,000	\$ -	8.68	\$ 8,654	
NN(L) US Credit X Cap USD	USD	202.45		_		9,400	_	41,041.58	8,309	
Total				\$ -		\$ 19,400	\$ -		\$ 16,963	

## STATEMENT OF FINANCIAL ASSETS AT FAIR VALUE THROUGH OTHER COMPREHENSIVE INCOME - CURRENT DECEMBER 31, 2022

STATEMENT 3

Name of Securitie	Description		Par	Total price	Rates	Acquisition	Accumulated	Fa	Remarks	
		Share / unit numbers	value	Total price	Kates	Acquisition	impairment	Unit price	Total price	Kemarks
Stock										
Taiwan Cement Corporation		1,363,911	10	\$ 13,639	_	\$ 63,779	\$ -	33.65	\$ 45,896	
Formosa Plastics Corporation		583,000	10	5,830	_	45,532	_	86.80	50,604	
Nan Ya Plastics Corporation		3,847,900	10	38,479	_	283,471	_	71.00	273,201	Note
Formosa Chemicals & Fibre Corporation		4,599,170	10	45,992	_	455,604	_	70.50	324,241	Note
Far Eastern New Century Corporation		4,101,761	10	41,018	_	135,008	_	31.90	130,846	
China Steel Corporation		1,640,000	10	16,400	_	51,292	_	29.80	48,872	
Taiwan Semiconducter Manufacturing			10	*		ŕ		440.50		
Co., Ltd.		293,000	10	2,930	_	149,505	_	448.50	131,411	
ASUSTeK Computer Inc.		760,000	10	7,600	_	263,677	_	268.50	204,060	
Quanta Computer Inc.		2,047,000	10	20,470	_	169,390	_	72.30	147,998	
Huaku Development Co., Ltd.		3,552,000	10	35,520	_	290,224	_	89.00	316,128	
E. SUN Financial Holding Co., Ltd		138,821	10	1,388	_	1,510	_	24.05	3,339	
Shin Kong Financial Holding Co., Ltd.		2,000,000	10	20,000	_	16,400	_	8.77	17,540	
Shin Kong Financial Holding Co., Ltd		·	1.0	,		The state of the s			ĺ	
Preferred Shares B		666,000	10	6,660	_	29,970	_	35.90	23,909	
SinoPac Financial Holdings Company		2 < 222 227	4.0	2 < 2 2 2 4		205.24		44		
Limited		36,329,397	10	363,294	_	287,351	_	16.75	608,517	
Far Eastern Group		5,656,447	10	56,564	_	156,825	_	21.50	121,614	Note
WPG Holdings		1,916,600	10	19,166	_	93,393	_	48.10	92,188	
Continental Holdings Corp. (CHC)		4,669,000	10	46,690	_	90,908	_	28.00	130,732	
Jinan Acetate Chemical Co., Ltd.		78,000	10	780	_	7,800	_	178.00	13,884	
Far Eas Tone Telecommunications Co., Ltd.		2,210,000	10	22,100	_	144,792	_	65.90	145,639	Note
Pegatron Corporation		1,894,000	10	18,940	_	117,606	_	63.50	120,269	11000
Brightek Optoelectronic Co., Ltd.		267,241	10	2,672	_	7,860	_	26.50	7,082	
Farglory Land Development Co., Ltd.		3,552,000	10	35,520	_	183,408	_	56.80	201,754	
Chong Hong Construction Co., Ltd.		2,593,000	10	25,930	_	210,960	_	73.70	191,104	
Grand Fortune Securities Co., Ltd.		1,023,951	10	10,240	_	11,980	_	10.05	10,291	
Formosa Petrochemical Corp.		1,678,000	10	16,780	_	174,619	_	80.30	134,743	
Shine More Technology Materials			-	•		<i>*</i>				
Corporation., Ltd.		579,125	10	5,791	_	9,795	_	6.00	3,475	
Phison Electronices Copr.		14,000	10	140	_	4.321	_	315.00	4,410	
Citigroup Inc.		1,000	10	140		1,889	_	1.386.30	1,386	
Ford Motor Company		1.000				440	_	356.46	356	
Corporate Bond		1,000				770		330.70	330	
	Expires before									
Deim I III Dilles IIIe.	2026	480,000				13,639		29.05	13,943	
Total	2020					\$ 3,472,948	s –		\$ 3,519,432	

Note: The situation of being provided to financial loan business trust in detail is shown as in Note 8.

#### STATEMENT OF NOTES RECEIVABLE, NET

#### DECEMBER 31, 2022

Client Name	Description	Amount	Remarks
Non related parties:	1		
Client A	Payment for goods	\$ 58,459	
Client B	"	9,060	
Others	"	7,975	The amount of individual client included in others does not exceed 5% of the account balance.
Total		75,494	
Less: Los allowance	5	(755)	
Net		\$ 74,739	

#### STATEMENT OF ACCOUNTS RECEIVABLE, NET

#### DECEMBER 31, 2022

			STATEMENT 3
Client Name	Description	Amount	Remarks
Non related parties:			
Client A	Payment for goods	\$ 10,998	
Client B	"	10,135	USD 331 thousand
Client C	"	9,921	USD 324 thousand
Client D	"	5,992	USD 195 thousand
Client E	"	4,290	USD 140 thousand
Client F	"	4,243	
Others	Payment for goods and real property	38,544	The amount of individual client included in others does not exceed 5% of the account balance.
Total		\$ 84,123	
Less: Loss allowance		(1,750)	
Less: Allowance for sales returns and discounts		(1,888)	
Net		\$ 80,485	

#### STATEMENT OF INVENTORIES

#### DECEMBER 31, 2022

		Ame	ount	
Item	Description	Cost	Net Realizable Value	Remarks
Raw materials	Chemical raw materials and Original cloth, etc.	\$ 127,041	\$ 78,208	Net realizable value is the estimated except
Work-in-process	Rubber Sheet, Eco- Friendly Synthetic Leather, Synthetic Leather, Rubberized fabric machining, and Rubber raw materials and Plastic raw materials, etc.		19,426	that raw materials are based on replacement cost, the selling price of inventories less all estimated costs of completion and costs necessary to
Finished goods	Rubber Sheet, Eco- Friendly Synthetic Leather, and Synthetic Leather, etc.	131,557	113,040	make the sale.
Subtotal		278,060	\$ 210,674	
Less: allowance for loss		(67,386)		
Net		\$ 210,674		

#### STATEMENT OF OTHER FINANCIAL ASSETS-CURRENT

#### DECEMBER 31, 2022

Item	Description	Amount	Remarks
deposits	Cooperative bank-Bansin (Interest rates at 0.200%~0.825%) (Period 2020.11.02~2023.11.02)		Guarantee of logistics business
Less: maturity over one year transferred to noncurrent		(20,000)	
Total		\$ -	

# STATEMENT OF FINANCIAL ASSETS AT FAIR VALUE THROUGH OTHER COMPREHENSIVE INCOME - NON-CURRENT FOR THE YEAR ENDED DECEMBER 31, 2022

#### STATEMENT 8

Name of Securities	As of Janua	ary 1, 2022	Addi	tions	Deci	ease	As of Decem	aber 31, 2022	Accumulated	Collateral	Remarks
ivalle of Securities	Shares	Amount	Shares	Amount	Shares	Amount	Shares	Fair value	impairment	Conaterar	Kelliaiks
Stock											
Brightek Optoelectronic Co., Ltd.	267,241	\$ 14,893	_	\$ -	267,241 (Note 1)	\$ 14,893	_	\$ -	N/A		
Formosan Chemical Industrial Co.	22,516	14,991	_	1,661	_	_	22,516	16,652	N/A		
Formosan Glass & Chemical Industrial Co.	9,795	3,379	_	_	2,512 (Note 2)	2,553	7,283	826	N/A		
Tai Yang Co., Ltd.	111,395	7,014	_	430	_		111,395	7,444	N/A		
Formosan Rubber Group Inc. (Ningpo)	_	34,088	_	_	_	34,088 (Note 4)	_	_	N/A		
Eslite Corporation	1,604,379	14,397	_	_	709,079 (Note 2)	5,857	895,300	8,540	N/A		
Yu Chi Venture Investment Co., Ltd.	1,350,000	19,143	_	337	200,000 (Note 3)	2,000	1,150,000	17,480	N/A		
Tashee Golf & Country Club	1	16,200	-	200	ı	_	1	16,400	N/A		
Total	·	\$ 124,105		\$ 2,628		\$ 59,391		\$ 67,342			

Note 1: Reclassified after getting listed as financial assets measured at fair value through other comprehensive income – current

Note 2: Capital reduction to make up for accumulated losses.

Note 3: Capital return due to disinvestment

Note 4: Transferred to other accounts receivable after liquidation and dissolution.

#### STATEMENT OF INVESTMENTS ACCOUNTED FOR USING EQUITY METHOD

#### FOR THE YEAR ENDED DECEMBER 31, 2022

#### STATEMENT 9

	As of Janua	ary 1, 2022	Addi	tions	Dec	rease	As of	December 31	1, 2022	Fair value / N	et assets value		
Name	Shares	Amount	Shares	Amount	Shares	Amount	Shares	%	Amount	Unit Price (NT\$)	Total Amount	Collateral	Remarks
Ban Chien Development Co., Ltd.	56,000,000	\$ 854,763	_	\$ 46,823	_	\$ -	56,000,000	100.00	\$ 901,586		\$	None	
FRG US Corp.	7,526,000	406,322	1,600,000	143,752	_	68,436	9,126,000	100.00	481,638			None	
KINGSHALE INDUSTRIAL LIMITED	9,999	_	_	_	_	_	9,999	99.99	_	_	_	None	
Formosan Construction Corp. (Taiwan)	7,597,927	61,540	_	6,342	_	4,656	7,597,927	26.20	63,226			None	
Fenghe Development Co., Ltd.	3,990,000	32,570	_	_	_	829	3,990,000	39.90	31,741			None	
Rueifu Development Co., Ltd.	48,260	8,465	-	_	_	61	48,260	48.26	8,404			None	
Total		1,363,660		\$ 196,917		\$ 73,982			\$ 1,486,595				

Note: Increase(Decrease) for the period including shares of profit (loss) of subsidiaries and associates, shares of other comprehensive (loss) income of subsidiaries and associates.

#### STATEMENT OF SHORT-TERM BORROWINGS

#### DECEMBER 31, 2022

Туре	Explanation	Balance, End of Year	Contract Period	Range of Interest Rates (%)	Loan Commitments	Collateral	Remarks
Unsecured borrowings	Cooperative bank	\$ 200,000	2022.03.01~2023.03.01	1.54	\$ 200,000		
	First Commercial Bank	20,000	2022.12.13~2023.12.13	1.88	100,000		
	Bank of Taiwan	110,000	2022.12.08~2023.12.08	1.8	130,000		
	Chang Hwa Bank	20,000	2022.05.31~2023.05.31	1.59	200,000		
	The Export-Import Bank of the Republic of China		2022.12.22~2023.12.22	1.65	75,000		
	Bank of Kaohsiung	10,000	2022.02.22~2023.02.22	1.98	180,000		
	Mega International Commercial-Bank	80,000	2022.12.29~2023.06.17	1.53	120,000		
	E.SUN Bank	185,000	2022.12.21~2023.12.21	1.48	200,000		
	Land Bank	20,000	2023.01.31~113.01.31	1.86	150,000		
	Bank Sinopac	20,000	2022.12.15~2023.12.15	1.8	180,000		
Mortgage	Taishin Bank	500,000	2029.03.31	2.19	1,140,000		
Total		\$ 1,240,000					

#### STATEMENT OF SHORT-TERM NOTES AND BILLS PAYABLE

#### DECEMBER 31, 2022

Idama	Guarantee/Acceptin	Contract Posical	Range of		Amount		Damada
Item	g Institution	Contract Period	Interest Rates (%)	Issue Amount	Discount Amount	Carrying Amount	Remarks
Commercial paper	China Bills	2022/11/30~2023/02/24	1.5%	\$ 10,000	\$ 41	\$ 9,959	
	Mega Bills	2022/12/02~2023/01/19	1.99%	10,000	14	9,986	
	International Bills	2022/12/23~2023/01/18	1.722%	10,000	13	9,987	
	Ta Ching Bills	2022/12/28~2023/02/23	2.39%	10,000	38	9,962	
Total				\$ 40,000	\$ 106	\$ 39,894	

#### STATEMENT OF NOTES PAYABLE

#### DECEMBER 31, 2022

#### STATEMENT 12

Vendor	Name	Description	Amount	Remarks
Vendor	A	Payment for the purchase	\$ 22,985	
Vendor	В	"	9,194	
Vendor	C	"	8,439	
Vendor	D	"	5,288	
Others		Payment for the purchase, expenses, etc.	46,226	The amount of individual client included in others does not exceed 5% of the account balance.
Tot	al		\$ 92,132	

#### STATEMENT OF ACCOUNTS PAYABLE

#### DECEMBER 31, 2022

Vendor Name	Description	Amount	Remarks
Vendor A	Payment for the purchase	\$ 9,367	
Vendor B	"	2,493	
Vendor C	"	3,298	
Vendor D		2,018	
Others	Payment for the purchase, processing charges, etc.	16,734	The amount of individual client included in others does not exceed 5% of the account balance.
Total		\$ 33,910	

#### STATEMENT OF LEASE LIABILITIES

#### DECEMBER 31, 2022

#### STATEMENT 14

Item	Description	Lease Term	Discount Rate	Bala	nce End of Year	Remarks
Buildings	Offices	107.12~117.12	1.09%	\$	33,248	
Less: Current por	tion				(5,775)	
				\$	27,473	

#### STATEMENT OF OPERATING REVENUE

#### FOR THE YEAR ENDED DECEMBER 31, 2022

Item	Shipments	Amount	Remarks
Sales revenue:			
Synthetic Leather	5,307 thousand yards	\$ 250,490	
Rubber Sheet	1,947 thousand yards	483,489	
Eco-Friendly Synthetic Leather	3,986 thousand yards	205,278	
Others	683 metric tons	51,271	The amount does not exceed 10% of the total revenue.
Less: Sales returns		(185)	
Sales discounts		(4,004)	
Subtotal		986,339	
Construction revenue		668,816	
Rental and logistics revenue		281,575	
Total		\$ 1,936,730	

#### STATEMENT OF OPERATING COSTS

#### FOR THE YEAR ENDED DECEMBER 31, 2022

Item		Amount	Remarks
Item	Subtotal	Total	Kemarks
Direct material		\$ 550,826	
Raw material, beginning of year	\$ 135,808		
Add: raw material purchased	551,934		
Less: raw material, end of year	(127,041)		
Sale of raw materials	(9,019)		
Transferred to expenses	(856)		
Indirect material (Supplies)			
Supplies, beginning of year		_	
Add: supplies purchased	2,719		
Less: transferred to manufacturing expenses	(2,701)		
Sale of supplies	(18)		
Direct labor		62,525	
Manufacturing expenses		137,247	
Manufacturing cost		750,598	
Work in process, beginning of year	21,079		
Add: transferred from finished goods	2,424		
Less: work in process, end of year	(19,462)		
Cost of finished goods		754,639	
Finished goods, beginning of year	136,894		
Add: finished goods purchased	3,117		
Cost of outsourcing	4,880		
Less: finished goods, end of year	(131,557)		
Finished goods transferred to costs	(3,566)		
Finished goods Transferred to expenses	(134)		
Product cost of sales		764,273	
Raw materials and supplies transferred to sales		9,037	
Provision for loss on inventories		(15,089)	
Unamortized fixed manufacturing costs		9,963	
Total cost of sales		768,184	
Cost of construction		438,332	
Cost of rental and logistics		104,849	
Total operating costs		\$ 1,311,365	

#### STATEMENT OF SELLING EXPENSES

#### FOR THE YEAR ENDED DECEMBER 31, 2022

#### STATEMENT 17

Item	Description	Amount	Remarks
Wages and salaries		\$ 14,820	
Freight		13,201	
Selling expenses of construction		26,613	
Other expenses		*	The amount of each item in others does not exceed 5% of the account balance.
Total		\$ 65,313	

#### STATEMENT OF GENERAL AND ADMINISTRATIVE EXPENSES

#### FOR THE YEAR ENDED DECEMBER 31, 2022

Item	Description	Amount	Remarks
Wages and salaries		\$ 59,628	
Donation		9,300	
Taxes		11,767	
Depreciations		14,681	
Other expenses		· ·	The amount of each item in others does not exceed 5% of the account balance.
Total		\$ 165,812	

#### STATEMENT OF RESEARCH AND DEVELOPMENT EXPENSES

#### FOR THE YEAR ENDED DECEMBER 31, 2022

Item	Description	Amount	Remarks
Wages and salaries		\$ 5,599	
Depreciations		812	
Contracted research expense		1,585	
Other expenses		*	The amount of each item in others does not exceed 5% of the account balance.
Total		\$ 9,634	

VI. If the company or its affiliates have experienced financial difficulties in the most recent fiscal year or

# Seven. A Review and Analysis of the Company's Financial Status and Financial Performance, and a Listing of Risks

- I. Financial Status
- II. Financial Performance
- III. Cash Flow
- IV. Financial Impact of Major Capital Expenditures During the Most Recent Fiscal Year
- V. Investment policy for the most recent fiscal year, the main reasons for the profits or losses, improvement plans, and investment plans for the coming year
- VI. Risk Analysis
- VII. Other Important Matters

# Seven. A Review and Analysis of the Company's Financial Status and Financial Performance, and a Listing of Risks

#### I. Financial Status Analysis:

Unit: NTD thousand

Voor	2021	2022	Difference		
Year Item	2021	2022	Amount	%	
Current Assets	8,863,248	9,589,846	726,598	8.20%	
Property, Plant and Equipment	809,079	793,418	(15,661)	-1.94%	
Other Assets	3,443,075	3,375,941	(67,134)	-1.95%	
Total Assets	13,115,402	13,759,205	643,803	4.91%	
Current Liabilities	930,236	1,647,518	717,282	77.11%	
None Current Liabilities	247,340	249,102	1,762	0.71%	
Total Liabilities	1,177,576	1,896,620	719,044	61.06%	
Shares	3,423,260	3,373,260	(50,000)	-1.46%	
Capital reserve	456,341	449,745	(6,596)	-1.45%	
Retained Earnings	7,513,391	7,771,270	257,879	3.43%	
Other Equity	544,834	268,310	(276,524)	-50.75%	
Treasury Stock	0	0	0	0.00%	
Non-Controlling Interest	0	0	0	0.00%	
Total Equity	11,937,826	11,862,585	(75,241)	-0.63%	

#### (I)Analysis of Changes:

- 1. Current Liabilities: mainly due to the increased short-term borrowing during period to pay for the final payment of Kaohsiung Ambassador Hotel development project •
- 2. Other equity: mainly due to the unrealized benefits of financial assets measured at fair value through other comprehensive income in the current period.

#### (II)Future response plans:

As the continual sales of finished houses from each project bring the cash inflow, the received house payment will be effectively utilized, invested, repaid bank borrowings and liabilities, and solidify the financial position to safeguard the shareholders' equity.

#### II. Financial statements:

(I)Comparison Analysis of Operation Results:

Unit: NTD thousand

Year	2021	2021 2022 I		Change %
Operating income	2,794,884	1,937,243	(857,641)	-30.69%
Operation Cost	1,911,220	1,312,034	(599,186)	-31.35%
Operating margin	883,664	625,209	(258,455)	-29.25%
Operating Expenses	256,422	254,339	(2,083)	-0.81%
Operating Profit	627,242	370,870	(256,372)	-40.87%
Non-Operating Income and Expenses	196,109	459,427	263,318	134.27%
Pre-Tax Income	823,351	830,297	6,946	0.84%
Income Tax Expense	45,395	118,613	73,218	161.29%
Net Income for Continuing Operation	777,956	711,684	(66,272)	-8.52%

Analysis of Increase and Decrease Changes:

- 1. The decrease in operating income, operating cost, operating gross profit, and operating profit as fewer units sold in current period resulting in less operating revenue of the period.
- 2. Increase in non-operating income and expenses mainly due to the increased dividend incomes and Foreign currency exchange profit.
- (II)The possible impact and response plans regarding the expected sales volume and their basis:

  The Company focuses on the adjustment of production structure and manufacturing process, allowing the Company's existing production system meet the needs of the market; the Company is also dedicated to the control of the production quality while improving the efficiency of operation and decreasing production impairment, so that the efficiency of reducing production cost can be achieved and the impact of the price rise of global raw materials can be eliminated. We also constantly invest in developments of new products and technologies, expand international marketing channel bases and diversify the market and products to increase the added value of the products. With the diversified management of construction business and warehouse business, we hope that the operation of the Company will continue to grow.

#### III. Cash Flow:

(I) Analysis of cash liquidity in recent years:

Unit: NTD thousand

Opening cash	Net cash flow from	Net cash flow		Remedies for ca	ash deficits
balance P	operating activities for the	for the entire	Cash remaining $\Phi + 2 +$		
багапсеФ	entire year	year@	3	Investment plans	Financial plans
2,012,367	(21,411)	(171,771)	1,819,185	•	-

- 1. Analysis of changes in cash flows this year:
  - (1) Operating activities: the operating activities had the net cash outflow mainly because the later installment payments of Kaohsiung Ambassador Hotel development project were made.
  - (2) Investment activities: Mainly due to the acquisition of financial assets at FVTOCI.
  - (3) Financing activities: mainly due to the increase in short-term borrowings of the period is mainly due to the final payment of Kaohsiung Ambassador Hotel development project and distribution of cash dividends.
- 2. Expected remedies for cash deficits and liquidity analysis: Not applicable.

(II) Analysis of liquidity for the past 2 years:

Year Item	December 31, 2021	December 31, 2022	Increase (decrease) Ratio
Cash Flow Ratio	185.49	(1.30)	-100.70%
Cash Flow Adequacy Ratio	371.31	221.93	-40.23%
Cash Flow Reinvestment Ratio	9.09	(3.24)	-135.64%

Analysis of Increase and Decrease Changes:

5. Cash flow ratio, cash flow adequacy ratio and cash flow reinvestment ratio: the net cash inflow from operating activities during the period mainly because the later installment payments of Kaohsiung Ambassador Hotel development project were made during the period.

(III)Cash liquidity analysis for the coming year

Unit: NTD thousand

Opening cash	Expected net cash flow	Expected net		Expected remedies f	for cash deficits
1 -	from operating activities	cash flow for the	Expected cash balance		
balance⊕	for the entire year 2	entire year@	$\Phi + \Phi + \Phi$	Investment plans	Financial plans
1,819,185	1,068,648	(1,164,449)	1,723,384	-	-

- 1. Analysis of changes in cash flow in 2023:
  - (1) Operating activities: It is mainly due to the sales of construction projects (land and units) and the income from dividends.
  - (2) Investment and financing activities: mainly due to the investment in financial assets, cash capital decrease, and the distribution of cash dividends to shareholders for 2022.
- 2. Expected remedies for cash deficits and liquidity analysis: Not applicable.

#### IV. The impact of major capital expenditures on financial business in recent years:

(I)Application and source funds of major capital expenditures:

Unit: NTD thousand

Designat	Actual or expected source of	Total funds	Actual or intended use of funds		
Project	funding required		2021	2022	
Entered in the cooperative contract for the development of project in Houjin, Qianjin District, Kaohsiung City	Own capital and bank loans	1,438,766	143,877	1,294,889	
Construction of Longtan Smart Park	Own capital and bank loans	770,000	0	0	

#### (II)Expected benefits

- (1) The project as planned now: two buildings with 45-48 floors above ground for 772 units in total. FRG purchased 30% of the land and is expected to receive 11.1% of the equity.
- (2) The Company has engaged others to construct the Longtan Smart Park on its own land. The current plan is to build a building with one level of basement and four levels above the ground, with two units per level for total six units to be applied for. It is intended to apply for establishing a logistics center to Taipei Custom, and the main target for the merchant recruitment includes the companies in Longtan and Hsinchu Science Park, and foreign companies requiring bonded warehouse for importation.

V. Investment policy for the most recent fiscal year, the main reasons for the profits or losses, improvement plans, and investment plans for the coming year:

Description  Item	Amount	Policy	Main reason for profit or loss	Improvement plan	Other future investment plans
FRG US CORP.	Investment Cost NT\$560,933 thousand	Real estate investment, development and rental	Loss of NT\$19,437 thousand is recognized for the period	None	None
Ban Chien Development Co., Ltd.	Investment Cost NT\$560,000 thousand	Investment in financial products	The gain of NT\$31,696 thousand was recognized for the period.	None	None

#### VI. Risk Analysis

- (I) The impact of interest rate, exchange rate changes, and inflation on the Company's profit and loss and future corresponding measures:
  - 1 Interest rate
    - (a) FRG is in the "mature period" of the industry's life cycle characterized by fierce competition; land and property development projects will be stable and sustainable focused and maintaining low debt ratio; financial expenses in 2022 may up to NT\$8,789 thousand and be lower than that of 2021.
    - (b) In the future, we will continue to upload the aim of business management of staying stable and sustainable management as well as maintaining a low debt ratio. However, in terms of interest trends, we will constantly keep a close eye and collect market information for reference.
    - 2. Exchange rate:
      - (a) Exports (most of them in USD and RMB) by FRG account for 59% of total sales in 2022; imports of materials are paid in USD.
      - (b) The exchange gains and losses of FRG in the past two years: the exchange loss in 2021: NT\$37,825 thousand, and gain of NT\$154,578 thousand in 2022.
      - (c) In the future, we will continue to observe closely on the trends of exchange rates and collect domestic and overseas market information. Use timely foreign exchange and other hedging tools to focus on exchange rate in order to reduce the impact of exchange rate changes on the Company.

#### 3. Inflation

The unstable situation of the financial market, and the continuous decline in the USD exchange rate against major currencies are crucial matters for the price fluctuations of raw materials in the world. The Company's main raw materials for rubber and plastic manufacturing (including PVC, DOP, natural rubber, raw fabrics, etc.) have also been affected by the price fluctuation and exchange rate. As a means to handle the manufacturing costs considering the market competitiveness, the selling price of the Company's products will be adjusted accordingly in order to ease the impact of cost fluctuation for raw materials. In the future, we will persist on observing the price changes of raw materials and make adjustments to operation strategy any time in a bid to cope with the pressure of rising costs, ensuring a reasonable profit.

- (II) Main reasons and future corresponding measures of policies for engaging in highly risky and highly leveraged investments, lending funds to others, endorsements and guarantees and derivatives transactions:
  - (1) Engagement in highly risky and highly leveraged investments

    The Company focuses on relevant investments on rubber and plastic manufacturing,
    construction and warehouses; therefore, is not involved in highly risky and highly leveraged
    investments.
  - (2) "Lending funds to others", "endorsements/guarantees" and "derivatives transaction":
    - (a) As required by relevant measures, the Company has established the "Operational Procedures for Lending Funds to Others" and "Handling Procedures of Enforcements/Guarantees" and a dedicated unit is in charge of the risk and control assessment. At the same time, the Company's audit office conducts an assessment on a monthly basis and compiles a report in accordance with the "Regulations Governing Establishment of Internal Control Systems by Public Companies" issued by the Securities and Future Bureau.

- (b) Procedures regarding derivatives transaction have been stipulated in the Company's "Regulations Governing the Acquisition and Disposal of Assets", and the Company's audit office conducts an assessment on a monthly basis and compiles a report.
- (c) The Company's "lending funds to others" in 2022 totaled NT\$0; there were no derivatives transactions; the balance of "endorsements and guarantees" totaled NT\$749,350 thousand.
- (III) The future R&D plans and estimated R&D investment expenses:
  Please refer to Chapter 5, Section 1 (3) "The process of the future R&D plans and estimated R&D investment expenses for Formosan Rubber Group Inc.".
- (IV) Impact on the Company's financial operations of important policies adopted and changes in the legal environment at home and abroad, and measures to be taken in response: None.
- (V) Impact on the company's financial operations of developments in science and technology as well as industrial change, and measures to be taken in response: None.
- (VI) Impact on the company's crisis management of changes in the company's corporate image, and corresponding measures to be taken in response: None.
- (VII) Expected benefits and possible risks associated with any merger and acquisitions, and corresponding measures being or to be taken: None.
- (VIII) Expected benefits and possible risks associated with any plant expansion, and corresponding measures being or to be taken: None.
- (IX) Risks associated with any consolidation of sales or purchasing operations, and corresponding measures being or to be taken: None.
- (X) Impact upon and risk to the company in the event a major quantity of shares belonging to a director, supervisor, or shareholder holding greater than a 10% stake in the company has been transferred or has otherwise changed hands, and corresponding measures being or to be taken: None.
- (XI) Impact upon and risk to company associated with any change in governance personnel or top management, and corresponding measures being or to be taken: None.
- (XII) Litigious and non litigious matters; the directors, supervisors, general managers and substantial principals of the Company, the majority shareholders and affiliated companies with a shareholding ratio of more than 10% have been determined or are included in the lawsuit; non litigation or administrative litigation results may have a significant effect on the Company's shareholders' equity or securities price as of the publication of the annual report: None
  - I. Get back lands in Nankan and Longtan, Taoyuan City, registered under name of others (the Pseudo Name):
    - 1. It was learnt during the previous inventory for the lands registered under others' names in Nankang and Longtan, Taoyuan, that some lands had be expropriated by the Taoyuan City Government, and such lands are now registered under the name of Taoyuan City Government. However, the who lent his name did not inform the Company the expropriation but received the compensations.
    - 2. In order to recover the compensation for expropriation, the Company has filed for provisional disposition over the rest of the land registered under the nominee, and the provisional attachment for other lands of the nominee. Currently, the Company has commissioned attorneys to file the civil and criminal lawsuit including "civil suit for returning the lands registered under nominee," "civil suit for returning the compensation for expropriation," "criminal suits for breach of trust and embezzlement."
    - 3. The civil suit for returning the lands registered under nominee currently is being tried in Taiwan High Court as the second instance; through several mediation courts, both parties failed to settlement while not excluding the willingness of settlement. For the civil suit for returning the compensation for expropriation, Taoyuan District Court ruled in the first instance that the nominee shall return the compensation for expropriation of NT\$28,778,113, but the judgement is not finalized. The Company provided the collateral based on this judgement, and applied for the provisional execution of the properties under the nominee's name; for the criminal suits for breach of trust and embezzlement, Taiwan New Taipei District Prosecutors Office has accepted the case and been investigated.
- (XIII) Other important risks and corresponding measures:

Information security and risk control:

The Company has always been dedicated to enforcing information security and personal information protection control, and has established clear and strict internal control system to ensure that the information assets which belong to the Company are not illegally accessed or exposed, the information is not inappropriately altered or destroyed at any stage and that the user who is legally authorized can access the required information in a timely manner.

In order to strengthen information security management, aside from the strict information security requirements of network structure, the Company carries out continuous improvement or increase corresponding preventive measures on the constant changing internal or external potential and possible threats as corresponding measures. The Company has a comprehensive backup mechanism for operation system and files and carries out regular necessary data, software backup and backup operations, to ensure that even if when an accident in relation to any information security occurs, normal operation can resume quickly to maintain the availability and completion of information and the system. Through annual review and assessment its network safety regulations and procedures, the applicability and effectiveness can be ensured. Though the Company cannot guarantee that it will be spared by new risks and attacks in the constant changing network security threats. From the beginning of 2022 to the publication date of the annual report, FRG has not experienced any cyber attacks or incidents that may have a material adverse impact on its business and operations.

#### **VII.Other Important Matters:**

The evaluation basis and basis of the presentation method of assets and liabilities evaluation items:

#### 1. Allowance for bad debts:

The main reason for the Company's allowance for bad debts is the evaluation on the possibility of the return of accounts receivable and overdue receivables. Based on the factors of the aging analysis and credit rating and economic condition in terms of customers' accounts receivable and overdue receivables, the Company regularly evaluates the possibility of the return of collectables and overdue receivables. The Company's basis for accounts receivable aging ratio is as following:

Amount of	Accounts receivable ratio			
overdue Range of days	Domestic sales Overso			
0 days	2%	2%		
1-90 days	5%	2%		
91-180 days	20%	10%		
181-365 days	50%	50%		
Above 365 days	100%	100%		
	Notes receivable ratio			
0-365 days	1%			

#### 2. Allowance to reduce inventory to market

Inventories include raw materials, finished products and work-in-progress. These are evaluated based on the lower of cost and market price (net realizable value); excess materials are provided for offsetting price loss. When the comparative cost is lower than the market price (net realizable value), it is based on individual items except for inventories of the same category. The cost of inventory is calculated using the monthly weighted average method.

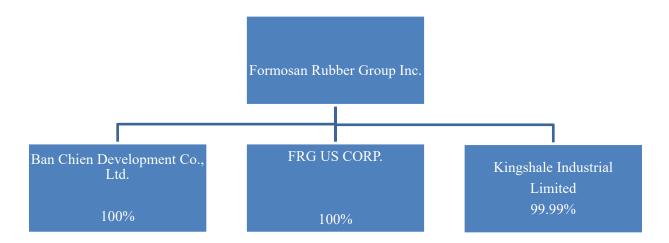
Market price basis: raw materials refer to replacement costs, and finished products and work-inprogress are net realizable values.

# Eight. Special Disclosures

- I. Information relating to the Company's affiliates
- II. Transaction about the company's private placement of securities during the most recent fiscal year or during the current fiscal year up to the date of the publication of the annual report
- III. Holding or disposal of shares in the company by the company's subsidiaries during the most recent fiscal year or during the current fiscal year up to the date of publication of the annual report
- IV. If any of the situations listed in Article 36, paragraph 3 subparagraph 2 of the Securities and Exchange Act, which might materially affect shareholders' equity or the price of the company's securities, has occurred during the most recent fiscal year or during the current fiscal year up to the date of publication of the annual report
- V. Other matters that require additional explanation

#### **Eight. Special Disclosures**

- I. Information relating to the Company's affiliates:
  - (I) Consolidated Business Reports of Affiliated Enterprises:
    - 1. Organizational table of affiliates:



#### 2. Basic information of affiliates:

Unit: NTD thousand

Company Name	Date of Establishme nt	Address	Paid-In Capital	Main business or Production
Ban Chien Development Co., Ltd.	November 7, 2003	7th Floor, No. 82, Section 1, Hankou Street, Taipei	560,000	Department stores, retails, wholesales, warehouses     Development of leases and sales of residential or business buildings     Building management consulting     Residential and cleaning management services     Agency Services
FRG US CORP.	October 20, 2017	10750 Johnson Ave, Cupertino, California 95014	560,933	Real estate investment, development and rental
KINGSHALE INDUSTRIAL LIMITED	February 14, 1989	14/F., Kam Fung Commercial Building, Nos.2-4 Tin Lok Lane, Wanchai, Hong Kong	34	General investment

- 3. Shareholders presumed to have control and subordinate relationship with the same information:
- 4. The overall relationship between business enterprises covered by the industry:

  The businesses of the Company and its affiliates include: manufacturing and sales of rubber and synthetic leather, edge synthetic leather, special chemical products, warehouse and logistics, and construction.

5. Information on directors, supervisors and presidents of affiliates:

Unit: NTD thousand: share: %

			Shares Ov	
Company Name	Title	Name of Representative	Shares	Shareholding
Company Tume	11110	rame of Representative	Shares	Ratio
Ban Chien Development	Chairperson/President	Formosan Rubber Group Inc.	56,000,000	100%
Co., Ltd.	_	Representative: Hsu Zhen-Tsai		
	Director	Formosan Rubber Group Inc.	56,000,000	100%
		Representative: Jiang Rui-Tang,		
		Chen Hui-Jin		
	Supervisor	Formosan Rubber Group Inc.	56,000,000	100%
		Representative: Hsiao Zheng-Zhong		
FRG US CORP.	Director	Formosan Rubber Group Inc.	9,126,000	100%
		Representative: Hsu Zhen-Ji		
	Director	Formosan Rubber Group Inc.	9,126,000	100%
		Representative: Hsu Zhen-Xin		
KINGSHALE	Director	Formosan Rubber Group Inc.	9,999	99.99%
INDUSTRIAL		Representative: Hsu Zhen-Tsai, Hsu	- ,	
LIMITED		Zhen-Ji, Hsu Zhen-Xin		

#### 6. Operational overview of affiliates:

Unit: NTD thousand

Company Name	Capital	Total Assets	Total Liabilities	Net income	Operating income	Operating Profit (loss)	Current Profit and Loss (after tax)	EPS (NT\$) (after tax)
Ban Chien Development Co., Ltd.	560,000	907,622	6,036	901,586	0	(10,759)	31,697	0.57
FRG US CORP.	560,933	482,008	370	481,638	573	(2,978)	(19,437)	(2.13)
KINGSHALE INDUSTRIAL LIMITED	34	0	0	0	0	0	0	0.00

- (II) Consolidated Financial Statements of Affiliated Enterprises: Please refer to Consolidated Financial Statements of the Parent and Subsidiaries for the most Recent Year Audited by the CPA" in the "V. An Overview of the Company's Financial Status".
- (III) Consolidated Business Reports of Affiliated Enterprises: None.
- II. Transaction about the company's private placement of securities during the most recent fiscal year or during the current fiscal year up to the date of publication of the annual report: None.
- III. Holding or disposal of shares in the company by the company's subsidiaries during the most recent fiscal year or during the current fiscal year up to the date of publication of the annual report: none.
- IV. If any of the situations listed in Article 36, paragraph 3 subparagraph 2 of the Securities and Exchange Act, which might materially affect shareholders' equity or the price of the company's securities, has occurred during the most recent fiscal year or during the current fiscal year up to the date of publication of the annual report: None.
- V. Other matters that require additional explanation: None.

Formosan Rubber Group Inc.

Chairperson: Hsu Zhen-Tsai